

**International Aerobatic Club, Inc.** 

A Division of the Experimental Aircraft Association and National Aeronautic Association

> P.O. Box 3086 Oshkosh, WI 54903-3086 U.S.A.



# **Brian Howard, Editor**

A special thank you to Allyson Parker-Lauck, without whose sense of volunteerism, dedication, and hard work, this edition would not be possible.

**Original Design** 

Minkus & Associates

Copyright © 1990- 2005

All rights reserved. Copyright in this document is owned by the International Aerobatic Club, Inc. (IAC). Any person acting on behalf of the IAC is hereby authorized to copy and print this document for personal or IAC-approved use. Any copy of this document or portion thereof must include this copyright notice. This document may be used for information only and may not be exploited for commercial purposes.

# MG IAC

### IAC OFFICIAL CONTEST RULES

### **JUDGE'S QUICK REFERENCE**

This section is intended to be a summary of point deductions for the most commonly seen errors and a quick reference guide to the applicable rules for those deductions. In case of confusion or disagreements, the current edition of the *IAC Official Contest Rules* is definitive. Where Glider rules might differ they are marked with an asterisk. Before judging gliders, refer to the *Glider Judging Quick Reference* for a refresher.

**Zero a figure** 7.3 & others

Omitted figure

Added figure

Wrong figure

Wrong direction (X-Axis)

Accumulation of more than 45° in errors

Figure started behind judges

Tailslide less than 1/2 fuselage length or wrong way\*

8.5 Family 6

No pause in hesitation roll

8.5 Family 9.2-9.8

No stall in spins and snaps

8.5 Family 9.9-9.10 & 9.11-9.12

### Errors in aircraft attitude or flight path

7.1.3

Deduct one (1) point for every five (5) degrees error (0.5 point for 2.5 degrees) in the following:

Horizontal flight	Judge flight path, not attitude*	8.1.1
Climb or descent	Projected angle from horizontal	7.1.3
Vertical flight	Attitude +/- angle from zero lift axis	8.1.2
45° lines	Attitude +/- angle from zero lift +/- 45° *	8.1.3
Heading	Direction of fuselage	7.1.3
Bank angle	Deviation from wings level (plane of flight)	7.1.3

### **Unequal radius in part loops**

8.4.2

Deduct 0.5 points or more

### **Omitting a line between figures**

7.2.3 & 8.4.1(a)

Deduct two (2) points - one (1) point from each figure



# Judge's Quick Reference

Errors	s in line lengths within a figure	8.4.1*
	Visible Variation	1 point
	1:2 variation	2 points
	1:3 variation or more	3 points
	No line before and after roll	2 points
	No line before roll and any line after roll	4 points
	Any line before roll and no line after roll	4 points
Adde		8.4.2(c)
	Line between roll and loop or between loop and roll (e.g., Split S or Immelmann)	at least 1 point
Roll rate changes		8.5 Family 9
	Roll rate change	1 point each occurrence
	Roll stoppage	zero figure (Family 9.1 only)
Turns	/Rolling turns	8.5 Family 2
	Turn or roll rate change	Not more than 1 point
	Roll stoppage	1 point

**Hammerhead pivot** 

8.5 Family 5

<sup>\*</sup> Glider rules vary. Consult the IAC Official Contest Rules.



# JUDGE'S QUICK REFERENCE - GLIDER

This quick reference guide is intended as a refresher for grading judges at contests incorporating gliders. All judges, Chief Judges, and contest officials should refer to the current *IAC Official Contest Rules* for the complete set of rules governing glider competition. Generally, glider rules are identical to power, but wherever glider rules or criteria do differ, those differences are marked with a glider icon in the margin of the *IAC Official Contest Rules* book. In all cases of confusion or disagreements, the current edition of the *IAC Official Contest Rules* is definitive.

Aerobatic Box 4.14

Upper Limit: 4,000' AGL for all categories

Lower Limit:

Sportsman 1,500' AGL Intermediate 1,200' AGL Unlimited 600' AGL

Tow and Release 4.24

The glider may execute turns to reposition after release and before beginning the flight program.

Free Programs 6.8

Intermediate gliders may repeat a basic figure (catalog number) <u>if</u> the repeated basic figure is used in combination with different complementary rolls. Unlimited gliders may not repeat any catalog numbers *except* for Families 1.1.x and 9.1.x.x.

### **General Grading**

### HINT

Once you visually acquire a glider inbound to the aerobatic box, do <u>not</u> look away. It is extremely easy to lose visual contact with a glider and once lost, there is no engine noise to guide you back!

Horizontal Flight 8.1.4

For gliders, "horizontal" flight may be any line of reasonable angle, ascending or descending. The angle of the horizontal line into a figure may be different than the angle of the exit line from the same figure, but in all cases the angle of the line between figures must be constant (i.e., the exit angle of a figure must equal the entry angle of the subsequent figure). Level altitude figures, such as horizontal rolls and turns, may be flown at a constant (usually descending) angle to the horizon. If the angle of the line between figures or within a figure, such as horizontal rolls or turns, is not constant, a deduction for each and every change of angle will be applied.

**45 Degree lines** 8.1.5

45 degree lines are flown and judged as 30 degree lines in glider Sportsman and Intermediate categories only.

# INTERNATIONAL AEROBATIC CLUB

### **IAC OFFICIAL CONTEST RULES**

### Judge's Quick Reference

**Snap Roll** 8.4.1(e)

Snap rolls need never be centered on their lines. However, there must be at least a visible line segment both before and after any snap roll.

**Slow Rolls** 8.4.1(e)

Slow rolls must always be centered on their lines.

Super Slow Roll 7.3.1(i)

The grading judge should only be concerned with the quality of the roll. The Chief Judge is responsible for the timing of super slow rolls.

### **Specific Grading Criteria**

Wingover 8.5 Family 0.0

Review criteria Chapter 8.

**Quarter-Clover** 8.5 Family 0.1 - 0.2

Review criteria Chapter 8.

Hammerheads 8.5 Family 5

A small amount of wing slide is common. Wing slide is <u>not</u> an automatic zero and should receive a deduction proportionate to the severity.

**Tailslides** 8.5 Family 6

Expect extremely small amounts of tail slide and little or no penduluming after the slide. No deduction if the slide is visible.

Rolls 8.5 Family 9

All rolls, including snap and super slow rolls, are judged on exactly the same criteria as power rolls.

### **FOREWORD**



The International Aerobatic Club's *Official Contest Rules* were originally written in 1970 and, since that first year, have been continually revised and refined. Each year, the IAC Rules Committee meets to review these rules in their entirety and to incorporate suggested changes where necessary. As an IAC member, you are encouraged to submit rules proposals to the IAC Rules Chairperson.

In accordance with the policy of the Board of Directors, the following rules change schedule has been established and members are asked to adhere to this timetable in order to permit an orderly process.

This schedule will be observed each year:

April 1 – The annual deadline for the Rules Committee to receive proposed contest rules changes and Known program sequences for the following contest year. The Rules Committee will meet after this deadline and publish their recommendations to the membership for comment. The deadline for member comment is October 1. The Board of Directors will then act on the proposals and comments at the Fall IAC Board meeting. Any rule changes and Known program sequences approved by the Board will take effect on January 1 of the year after they were approved.

Contest years begin on January 1. IAC contests are run uniformly for all categories and these regulations apply to all categories from Primary through Unlimited. IAC sanctions all contests held in the United States of America, but encourages those who wish to use these rules anywhere in the world to do so.

The IAC, its officers, directors, agents, servants, employees, and/or membership shall not be liable for any acts or omissions of the individual Chapter holding the contest (or its officials, directors, agents, servants, or employees), and any contest (or related activities) shall be conducted solely at the risk of the sponsoring Chapter.

All Chapter contest activities shall be insured as may be prescribed from time to time by the IAC, or in the absence of such prescription, to insure against all reasonable and probable liability which may result from said activities, as otherwise provided herein.

As a condition of any sanction granted by the IAC for a Chapter contest, and in consideration of the granting thereof, the sponsoring Chapter and/or its officers, directors, agents, servants, employees (or their administrators, heirs, or assigns) agree to forever hold harmless and defend the IAC and/or its officers, directors, agents, servants, or employees from any and all liability of any nature, whether due to negligence or intention, act, or omission.

FOREWORD **1** REV. 16.0 1/05



RECO	ORD OF REVISIONS
REV.#	DATE
9	1 January 1998
10	1 January 1999
11	1 January 2000
12	1 January 2001
13	1 January 2002
14	1 January 2003
15	1 January 2004
16	1 January 2005
17	
18	
19	
20	



	ORD DOK CONVENTIONS	
	RY AND DEFINITIONS	
CHAI	Contest Job Descriptions	
1.1	Table of Organization	1
1.2	Sponsor	
1.3	Contest Director	
1.4	Contest Jury	
1.5	Chief Judge	
1.6	Safety Director	4
1.7	Medical Director	5
1.8	Volunteer Coordinator	5
1.9	Technical Committee	
1.10	Registrar	
1.11	Scoring Director	
1.12	Starter	
1.13	Judges	
1.14	Assistant Judges	
1.15 1.16	Recorders	
1.16	Boundary and Deadline Judges	
1.11	Towphot Duties	٥
CHA	PTER 2 Qualifications	
2.1	Competitor Qualifications	1
2.2	Safety Pilots	
2.3	Aircraft and Equipment Entrance Requirements	1
2.4	Chief Technical Monitor	3
2.5	Chief Judges	3
2.6	Judges	
2.7	Assistant Judges	
2.8	Recorders	
2.9	Boundary and Deadline Judges	
2.10	Approved List of Judges	6
AUA		
CHA	Administration of the Contest	
0.4	A: W:	,
3.1	Airspace Waivers	
3.2	Sanctioning by IAC	
3.3	Contest Insurance	
3.4 3.5	Number of Judges	
	AND DECICULAR BUILDS AND WAIVELS OF BUILDS	
36	··· ·	2
3.6 3.7	Refusal of Entry and Late Arrivals	
3.7	Refusal of Entry and Late Arrivals	3
	Refusal of Entry and Late Arrivals	3



3.10 3.11 3.12 3.13 3.14 3.15 3.16 3.17 3.18	Chapter Team Trophy . Prize Money . Cancellation or Postponement of the Contest . Entry Fees . Entry and Other Forms . Practice Flying . Official Scores and Final Standings . Protests . Contest Records	3.4 3.4 3.4 3.5 3.5 3.5
СНА	PTER 4 Contest Operation Procedures	
4.1 4.2 4.3 4.4 4.5 4.6 4.7 4.8 4.9 4.10 4.11 4.12 4.13 4.14 4.15 4.16 4.17 4.18 4.19 4.20 4.21 4.22 4.23 4.24	Public Address System Disqualification of Competitors Temporary Competitor Incapacitation Schedule of Flight Programs Order of Flight Briefing Briefing for Boundary and Deadline Judges Judges' Briefing Starting Line Procedures Official Wind Direction, Direction of Flight Aerobatic Box Signaling for Interruption and Resumption of Program Infringement of the FAA Deadline Height Limitations Penalties for Infringement of Altitude Limits, Boundaries, and Interruptions Hot Box Signals - Panels and Radio Optional Safety Check Maneuver Signaling Start and End of Sequence Recall Signals Mechanical Defects Meteorological Conditions Deteriorating Weather Conditions Personnel on the Judging Line Tow and Release Procedures	4.1 4.2 4.3 4.3 4.5 4.5 4.6 4.6 4.7 4.8 4.9 4.10 4.11 4.12 4.13 4.14 4.15 4.17
СНА	PTER 5 The Flight Programs	
5.1 5.2 5.3 5.4 5.5 5.6 5.7 5.8	Competition Flight Programs Qualification Flights The Known Compulsory Flight The Free Program The Unknown Compulsory Program The Unlimited Power 4-Minute Free Program Trophy Event The Primary Category Presentation Coefficients	5.1 5.3 5.4 5.5 5.6 5.10

# INTERNATIONAL AEROBATIC CLUB

# IAC OFFICIAL CONTEST RULES

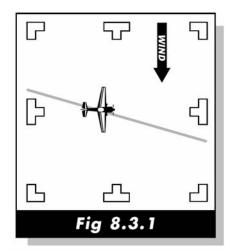
CHA	TER 6 The Free Program – Design Limits and Documentation	
6.1 6.2 6.3 6.4 6.5 6.6 6.7 6.8 6.9 6.10 6.11 6.12 6.13 6.14	Free Programs – General Figures and K-Factor Limits Versatility Start and Finish Attitudes Allowable Figures Figure Documentation Definitive Criterion Repetition Total K-Factor of a Combination Figure Correct Snap Roll Attitude Construction of Figures and K-Factors Form A - The Competitor's Scoresheet Forms B and C (Flimsies) Judge's Checklist for Free Programs	6.1 6.3 6.4 6.5 6.5 6.5 6.6 6.7 6.9 6.10
СНА	TER 7 Grading and Scoring	
7.1 7.2 7.3 7.4 7.5	Grading of Figures	7.1 7.2 7.3 7.4 7.5
СНА	TER 8 Criteria for Judging Aerobatic Figures	
8.0 8.1 8.2 8.3 8.4 8.5	Preface . Flight Path and Attitude . Grading . Wind Correction . The Two Basic Components of Aerobatic Construction: Lines and Loops FAI Aerobatic Catalogue Families .  Family 0.0 - Wingover . Family 0.1 - 0.2 Quarter-Clover . Family 1 - Lines and Angles . Family 2 - Turns and Rolling Turns . Family 3 - Combinations of Lines . Family 5 - Hammerheads . Family 6 - Tailslides . Family 7 - Loops, Vertical S's, and Figure 8's . Family 8 - Combinations of Lines, Loops and Rolls . Family 9 - Rotational Elements	8.1 8.3 8.4 8.5 8.9 8.10 8.10 8.12 8.12 8.15 8.20 8.20
8.6	Presentation	8.27



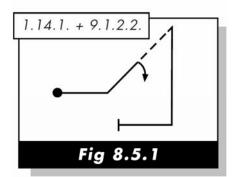
APPENDIX 1	Current Known Compulsory Sequences, Power & Glider	A1.1
APPENDIX 2	Calculation of Scores using TBLP Method	A2.1
APPENDIX 3	Allowable Figures for Powered Unknowns	A3.1
APPENDIX 4	Allowable Figures for Glider Unknowns	A4.1
APPENDIX 5	Achievement Awards Program	A5.1
APPENDIX 6	Championship Events	A6.1
APPENDIX 7	Example Forms	A7.1
INDEX	·	i.1



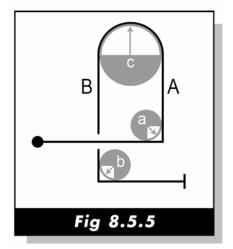
### **CONVENTIONS USED**



• Gray line represents aircraft flight path.



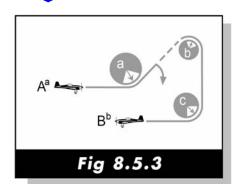
• Whenever actual figures are used, the FAI Catalogue number(s) accompany the illustration.



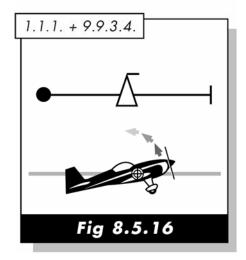
- symbol refers to radii of part loops.
- Radii references are lower case letters; i.e., a, b, c.
- Line references are upper case letters; i.e., A, B, C.



### **Rule Book Conventions**

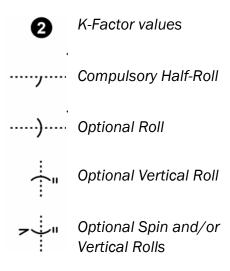


- Entrance altitude references are A<sup>a</sup>
- Exit altitude references are B<sup>b</sup>



Motion of aircraft is indicated by gradated arrows.

### FIGURE SYMBOLOGY



### **MARGIN SYMBOLOGY**



Indicates subject matter unique to gliders.

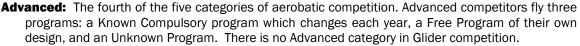


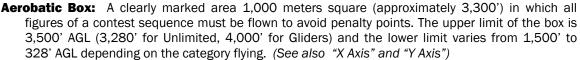
Important topic to review prior to each contest.



### **GLOSSARY AND DEFINITIONS**

45° Attitude: The zero lift axis plus or minus 45°.





Aileron Roll: One of two types of rolls as defined by the FAI Aerobatic Catalogue. Aileron rolls include only two subtypes: "slow rolls" and "hesitation rolls".

Angle-of-Attack: The angle at which the wings of an airplane meet the relative airflow. Can be either positive or negative.

Angle-of-Incidence: The angle at which the wing is physically mounted to the aircraft's fuselage. If this angle is other than zero, the aircraft fuselage will not appear to be in a vertical attitude when the zero lift axis is flown.

Aresti: A catalog, notation and scoring system developed by José Luis Aresti of Spain in 1961. Using the Aresti system, every variation of every aerobatic figure may be depicted using just a few different symbols.

Aresti Aerobatic Catalogue, FAI: The catalogue used by all FAI member nations to depict competition aerobatic figures in a systematic way. Each figure is assigned to one of nine families and given a unique catalogue number and difficulty factor ("K"). A figure must be listed in the FAI Aresti Aerobatic Catalogue to be legal for competition, except for the Unlimited Power 4-Minute Free Program.

7.5.1. + 9.9.3.4.

Avalanche


**Avalanche:** Common name given to a full loop with a Family 9 snap roll maneuver centered at the 180 degree point of the loop.

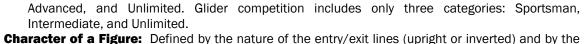
Basic Figure: Any figure found in Families 1 through 8 of the FAI Aerobatic Catalogue.

Bow tie, Half: Any of the Family 1.28 - 1.35 figures.

A term used interchangeably with program interruption. (See also, "Optional Break")

Catalogue Number: A way of uniquely identifying each figure in the FAI Aerobatic Catalogue. For Families 1 - 8, the number takes the form of FAMILY.ROW.COLUMN. For





nature of the internal part loops, i.e., positive or negative angle-of-attack. Championships, U. S. National Aerobatic: The contest held annually in Denison, Texas, to

determine the "U.S. [ \_\_\_\_ \_\_\_\_ ] Aerobatic Champion" in each category, Sportsman through Unlimited (power only). The Unlimited winner will be designated, "U.S. National Aerobatic Champion".

Championships, U.S. National Glider: The contest held annually to determine the \_] Glider Aerobatic Champion" in each glider category, i.e., Sportsman, Intermediate, and Unlimited. The Unlimited winner in Gliders will also be designated, "U.S. National Glider Aerobatic Champion". This contest may be held as a stand-alone event or in









# IA C

### IAC OFFICIAL CONTEST RULES

### **Glossary and Definitions**

conjunction with one of IAC's other major championships at the discretion of the Board of Directors.

**CIVA:** The FAI International Aerobatics Commission or, in French, the *Commission Internationale de Voltige Aerienne*. One of several FAI "air sports commissions", its responsibility is to govern the sport of aerobatic competition worldwide. CIVA activities center on International, Continental, and World Aerobatic Championships and do not extend to U.S. national competitions.

**Complementary Figure:** Any rotational element from Family 9 of the *FAI Aerobatic Catalogue*. Complementary figures must always be combined with a basic figure, i.e., they never stand alone.

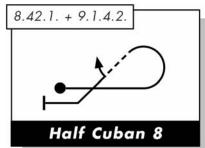
**Contest, Sanctioned:** An aerobatic competition sanctioned by IAC, insured through IAC's approved insurance agent, and conducted in accordance with current IAC rules.

**Crabbing:** The action of a pilot to displace the aircraft heading slightly, while maintaining wings-level flight, to either counteract the affect of wind or to move laterally through the Aerobatic Box. If detected by the judge, a penalty of 1 point for each 5 degrees of crab will be assessed. (See also, "Heading" and Fig 8.3.2)

**Cuban 8, Half:** Common name given to a Family 8 figure beginning with a 5/8th loop followed by a one-half slow roll on the 45° line. (See also, "Reverse Cuban 8")

**Deadline:** The line established by the FAA in the contest waiver to separate the public from the flight performances.

**Direction of Flight:** Set by the Chief Judge based on the prevalent winds, this is the "left" or "right" direction relative to the judges which defines which Form, B or C, will be definitive. Compulsory programs always begin with the first figure flown in the direction of flight. Free and



Unknown programs can be started in any direction on either the X-axis or Y-axis, as noted on the respective Forms B and C.

**EAA:** The Experimental Aircraft Association, Inc., the parent organization of the IAC.

**FAI:** The *Fédération Aéronautique Internationale*. Based in Lausanne, Switzerland, this organization was founded in 1905 and it has about 100 member nations. The FAI is responsible for all aviation sporting disciplines throughout the world.

**Family:** A group of related figures from the *FAI Aerobatic Catalogue*. There are eight Families (1 - 8, with Family 4 currently not used) of basic figures and one Family (9) of complementary figures.

**Figure:** Each individual component of an aerobatic sequence, which may contain one or more maneuvers in combination. Figures always start and end with a horizontal line, either upright or inverted.

Flick Roll: Another name for a snap roll. This term is primarily used in CIVA competition.

Flight path: The trajectory of the airplane's center of gravity when compared with the true horizon.

Flimsies: Drawings showing the continuity of figures in an aerobatic sequence, i.e., Forms B and C.

**Form A:** The contestant's scoresheet which includes for each figure: the *FAI Aerobatic Catalogue* symbol, number, and K- Factor for each maneuver comprising the figure, as well as the total K-Factor for each figure and the total K-Factor for the entire sequence.

**Form B:** The sequence drawing showing consecutive figures as flown with the official wind direction from the Judges' right to left.

**Form C:** The sequence drawing showing consecutive figures as flown with the official wind direction from the Judges' left to right.

**Four Minute Free Program, Unlimited Power:** A separate, optional trophy event for Unlimited pilots. The selection of figures for this program need not be made with reference to the *FAI Aerobatic Catalogue*. Other than remaining in the Aerobatic Box and observing altitude limits, most other contest restrictions are removed. A totally distinct set of grading criteria is used to evaluate these flights.



### **Glossary and Definitions**

**Free Program:** A sequence of figures designed by the pilot using rules set forth in the *IAC Official Contest Rules*. Free programs are optional for the powered Sportsman category and mandatory for Intermediate through Unlimited. Free programs may be reused year-to-year subject to any applicable rule changes.

**GAF:** Abbreviated way of referring to the *FAI Catalogue* of *Glider Aerobatic Figures*. The GAF is a subset of the full *FAI Catalogue* and lists only figures which may be flown by gliders in aerobatic competition.

**Goldfish:** Common name given to any of the figures from sub-families 7.19 to 7.22.

**Grade:** The number assigned by each Judge to each figure in a sequence indicating their judgment of the quality of the figure as flown. Grades may range from 10 (perfect) to zero in one-half point increments.

**Hammerhead:** Any of the Family 5 figures. Also called a "stall turn".

**Heading:** Compass direction in which an airplane is pointed. In a competition, the aircraft's heading must always be parallel to either the X or Y axes to avoid point deductions.

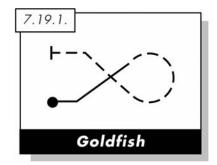
**Hesitation Roll:** A subtype of aileron roll where rotation is momentarily stopped a set number of times during the roll. Hesitation rolls may be broken into 2, [3 (glider only)], 4, and 8 equal segments and may have a total rotation of 90 degrees to 720 degrees. Also referred to as "point rolls".

**Horizontal 8:** Common name given to any of the figures from sub-families 7.23. to 7.30. Also called a "lay-down eight."

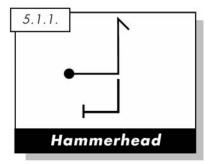
**Horizontal Line:** The flight path of an aircraft when flown on a constant heading at a constant altitude. In the case of gliders, the horizontal line will not always be of constant altitude.

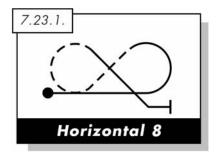
**Humpty Bump:** Common name given to any of the figures from sub-families 8.1. to 8.28. Also simply called a "humpty".

IAC: The International Aerobatic Club, Inc., a division of the National Aeronautic Association and the Experimental Aircraft Association. The sole organization responsible for the administration, management, and promotion of the sport of aerobatics in the United States under the auspices of the Fédération Aéronautique Internationale (FAI).

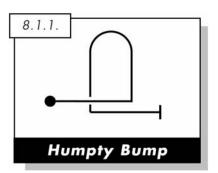












# INTERNATIONAL AEROBATIC CLUB

### IAC OFFICIAL CONTEST RULES

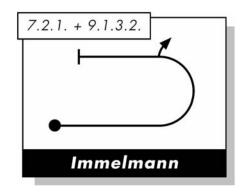
### **Glossary and Definitions**

**Immelmann:** Common name given to a Family 7 figure consisting of an inside half-loop up followed immediately by a half slow roll to upright.

**Inside:** Same as "positive". Used primarily to describe positive looping figures and snap rolls.

**Interior Line:** Any straight line segment, other than the horizontal entry and exit lines, which go to make up a basic Aresti figure.

Intermediate: The third of the five categories of aerobatic competition. Intermediate competitors fly three programs: a Known Compulsory program which changes each year, a Free Program of their own design, and an Unknown Program.



**Interruption, Program:** An interruption in the normal, unbroken sequence of flying each figure of a contest flight. A program interruption may be intentionally taken by a pilot (e.g., to gain altitude) or unintentionally incurred through pilot error (e.g., turning the wrong way on the x-axis). In all cases, a program interruption will result in penalty points being assessed against the pilot's total score for the flight.

**Judges, IAC Approved List of:** A list of current and approved Judges maintained by IAC. Only Judges from this list, or another organization approved by the IAC, can be used at IAC sanctioned competitions.

**Judges, National:** The highest level of IAC Judges. National judges may judge at any IAC contest including the U.S. National Aerobatic Championships.

**Judges, Regional:** The first level of IAC Judges. Regional judges may judge at any IAC contest except the U.S. National Aerobatic Championships.

**K-Factor:** The difficulty factor for each maneuver taken from the *FAI Aerobatic Catalogue*, which, when added together, becomes the "K" for a figure. The higher the K-Factor, the more difficult the maneuver and the more potential points to be gained.

**Known Compulsory Program:** A different sequence of figures for each category, Sportsman through Unlimited, published at the beginning of each contest year. The first Known Compulsory is a qualification flight. (See 5.2)

Lay-down 8: Same as "Horizontal 8".

**Maneuver:** Any one of the basic aerobatic movements which may be combined to make a figure (e.g., a half-loop plus a half slow roll are two maneuvers combined to make the Immelmann figure).

**Multiple Rolls:** Any linked roll of more than 360° rotation or any two unlinked rolls of any amount of rotation in the same or opposite direction.

**NAA:** The *National Aeronautic Association*, based in Washington, D. C., is the representative of the FAI in the United States. It, in turn, delegates specific powers to various sport aviation disciplines in the USA. Authority for aerobatics is delegated to the IAC.

**Negative:** A condition of flight when the wing's angle-of-attack is less than zero. During negative flight the pilot will experience the force of gravity acting opposite of normal, i.e., in a direction from foot to head. Negative flight does not imply any particular attitude of the aircraft relative to the ground and is depicted in Aresti diagrams with a dashed line.

**Negative Snap Roll:** Also called an "outside snap", this figure incurs negative G-forces and the wing is stalled negatively. (*Fig* 8.5.36)

**Optional Break:** A preplanned interruption to a sequence. The Contest Jury, in advance of a flight, allows the optional break when less than optimum ceilings exist. It is designed to allow the pilot to interrupt the sequence without penalty, and regain altitude before continuing the sequence. The location of the optional break within the sequence is identified by each pilot on Forms B and C of their Free program and by the Contest Jury for Knowns and Unknowns.



### **Glossary and Definitions**

Outside: Same as "negative". Used primarily to describe negative looping figures and snap rolls.

**Performance Zone:** The airspace in which a pilot presents an Unlimited 4-Minute Free program to the judges. The term is used because the normal aerobatic box boundaries and X - Y axes do not exist for the Unlimited 4-Minute Free.

Point Roll: See "Hesitation Roll".

**Presentation Grade:** A grade (0-10) given by each judge to indicate how well the pilot presented the sequence within the aerobatic box. (See 8.6)

**Positive:** A condition of flight when the wing's angle-of-attack is more than zero. During positive flight, the pilot will experience the force of gravity acting normally, i.e., in a direction from head to foot. Positive flight does not imply any particular attitude of the aircraft relative to the ground and is depicted in Aresti diagrams with a solid line.

**Positive Snap Roll:** Also called an "inside snap", this figure incurs positive G-forces and the wing is stalled positively. (See Fig 8.5.35)

**Primary:** Both the entry level category of aerobatic competition and the category of choice for certain aircraft types which could not otherwise compete at higher levels. The Primary category sequence does not change year to year. There is no Primary category in Glider competition.

**Quarter-Clover:** A figure (Family 0.1 and 0.2) which may be flown in the Sportsman (Power and Glider) and Glider Intermediate categories only. (See 5.1.10)

**Relative:** As used in reference to judging, any person connected to a competitor by family or marriage. Unless a scarcity of judges demands otherwise, "relative" should also include "significant others."

**Repetition:** The use of the identical catalogue number from the *FAI Aerobatic Catalogue* more than once within the same Free sequence.

**R & C Exam:** An abbreviation for the IAC "Judge's Revalidation and Currency Examination" which is used to bring Regional and National Judges up-to-date on changes to the rules. Each judge must pass the R & C Exam annually to be included on the "Approved Judges List" for that contest year.

**Reverse Cuban 8, Half:** A "Half Cuban 8" flown with the 45° line first followed by the 5/8th loop.

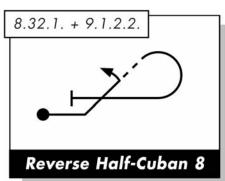
**Rolling Turn:** Any of the figures from sub-families 2.3. to 2.20. which combine aileron rolls with turning flight. Also called a "Rolling Circle," primarily in CIVA competitions.

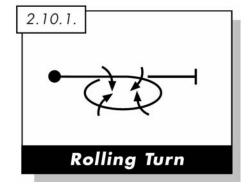
Safety Check Maneuver: A two-point roll, with a longer than normal hesitation between points, performed before entering the aerobatic box to check the integrity of seat belts and inverted fuel and oil systems. The Chief Judge will state the allowed location of the Safety Check Maneuver (usually on base leg entering the box) at the pilots' briefing.

**Score, Raw:** The result of multiplying a Judge's grade times the "K" of the figure.

**Score, Total Raw:** The addition of all figure raw scores plus Presentation from the Form A.

**Sequence:** A grouping of aerobatic figures which constitutes one flight program, e.g., the Free Program.











### **Glossary and Definitions**

**Shark's Tooth:** Common name for any of the figures from sub-families 1.12. to 1.19.

**Should:** As used in this rule book, "should" indicates the referenced action is desirable, but not mandatory, and there is no associated penalty for not performing the referenced action.

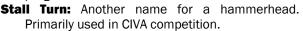
**Slow Roll:** A subtype of aileron roll characterized by continuous rotation ranging from 90 degrees to 720 degrees. "Slow" does not imply a particular rate of rotation which may, in fact, be very fast.

**Snap Roll:** One of two types of rolls as defined by the *FAI Aerobatic Catalogue*. Snap rolls may either be "positive" or "negative". Also called "Flick Rolls".

**Spin:** Any of the spin elements from Family 9.11 or 9.12 combined with any of the basic figures from Family 1 or Family 8 as marked in the *FAI Aerobatic Catalogue* with the optional spin symbol.

**Split-S:** Common name given to a Family 7 figure consisting of a half slow roll to inverted followed immediately by an inside half-loop down.

**Sportsman:** The second of the five categories of aerobatic competition. Sportsman competitors fly two programs: a Known Compulsory program which changes each year and, optionally, may either repeat the Known program or fly a Free program of their own design. In Glider competition, two different Known Compulsory programs are flown.



**Super Slow Roll:** A glider-only slow roll which must have at least a 10 second per 360 degree rate of rotation.

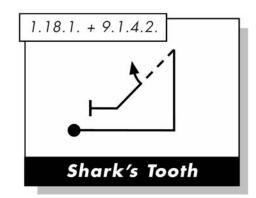
Supplementary Rules: These rules are published by Contest Directors to augment the "IAC Official Contest Rules". They describe local conditions and problems and assist in applying IAC rules to a specific contest. They cannot contradict IAC rules except as approved by the IAC President under "waivers".

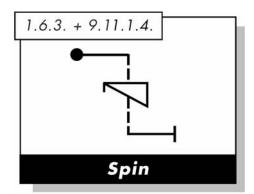
**Tailslide:** Any of the Family 6 figures. (See Fig 8.5.13 & 8.5.14)

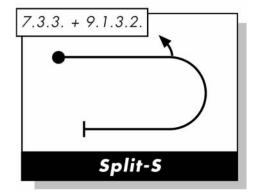
**TBLP:** An acronym for Tarasov-Bauer-Long-Penteado, the four developers of the statistical averaging scoring system used in final score computing. TBLP helps to remove any inconsistency or bias from the final scores.

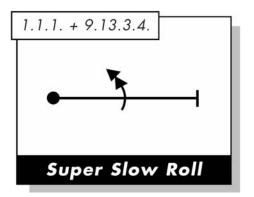
**Track:** The same as flight path.

**Unknown Program:** A sequence of figures provided by IAC Headquarters to the Contest Director for











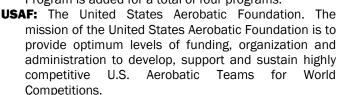




### Glossary and Definitions

the Intermediate through Unlimited categories. Unknown programs may not be practiced by the competitors prior to being flown and must be disseminated at least 18 hours before their flight.

Unlimited: The highest level of the five categories of aerobatic competition. Unlimited competitors fly three programs: a Known Compulsory program which changes each year, a Free Program of their own design, and an Unknown Program. In Glider competition, a second (different) Known Program is added for a total of four programs.



Vertical Attitude: The zero lift axis which is the attitude causing the path of an airplane's center of gravity to travel exactly 90° up or down relative to the true horizon in zero wind.

**Vertical 8:** Common name given to any of the figures from sub-families 7.13. to 7.18.

**Vertical S:** Common name given to any of the figures from sub-families 7.11. to 7.12.

Waiver, Airspace: A document issued by the Federal Aviation Administration (FAA) that waives certain Federal Aviation Regulations in order to conduct a competition. These are applied for through local FAA Flight Standards District Offices (FSDO's) on FAA Form 7711-2.

Waiver, Rules: A letter from the IAC President relieving the contest from observing certain IAC rules. Such a waiver should be applied for in writing at the time of application for sanction. Waivers are not granted if safety is compromised, but only to solve local problems that are not safety-related.

Warm-up Flight: A competition sequence (Known, Free, or Unknown, as appropriate) flown by a noncompeting pilot to allow the judges to "warm-up" their evaluation skills before the first "real"

competitor flies. Normally, warm-up flights are only flown at Championship contests.

Wedge: Same as "Shark's Tooth".

Wingover: A pseudo-Aresti figure (Family 0.0) which may be flown in the glider Sportsman, and glider Intermediate categories only. (Fig 8.5.1)

Working and Non-Working Hours: These are hours established by the Contest Director in the supplementary rules that officially prescribe the times of day the contest is in operation. The purpose of these hours is to "stop the clock" on the protest period after which this clock may resume the next day.

X Axis: The central axis of the Aerobatic Box oriented perpendicular to the judges' line-of-sight. The direction of figures flown parallel to the X axis is mandated by the Forms B and C. (Fig 4.11.1)

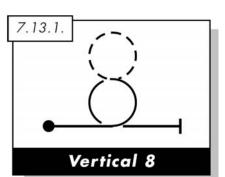
Y Axis: The central axis of the Aerobatic Box oriented parallel to the judges' line-of-sight. The direction of figures flown parallel to the Y axis is at the pilot's option. (Fig 4.11.1)

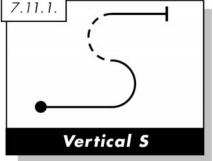
Zero Lift Axis: See "Vertical Attitude".

Zeros, Soft or Mathematical: These are zeros (0's) given when deductions reflecting the imperfect execution of a figure lead to a value lower than the score of 0.5.

Zeros, Hard or Mechanical: These are zeros (0's) assessed by Judges when a pilot has clearly not performed the figure as prescribed by judging criteria. Examples include the performance of a 2point roll instead of a 4-point, a 1 1/4-turn spin instead of a 1 3/4-turn spin, 4 rolls in a rolling circle instead of 3, and so on.











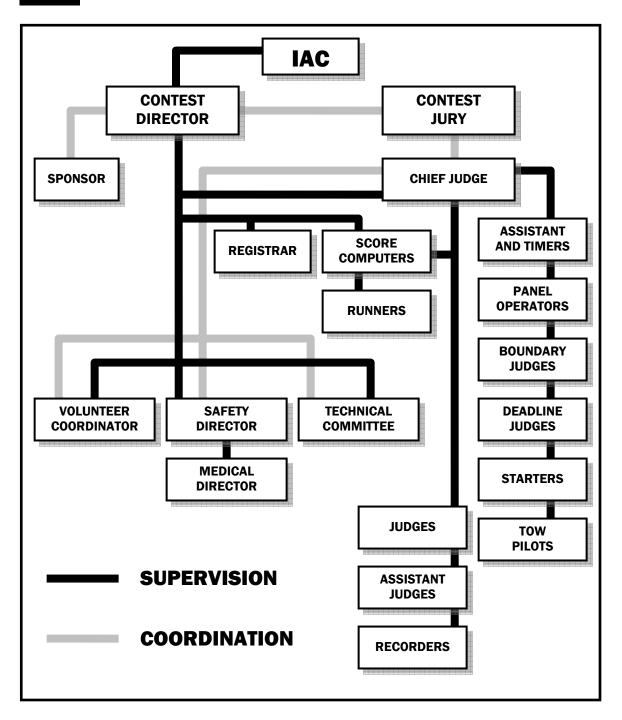
INTENTIONALLY LEFT BLANK



**CHAPTER 1** 

**CONTEST JOB DESCRIPTIONS** 

## 1#1 TABLE OF ORGANIZATION





### **Contest Job Descriptions**

# 1.2 SPONSOR

The sponsor of an aerobatic contest may be an IAC Chapter, a civic organization, a company, or an individual. The sponsor is the party responsible for application to IAC for a contest sanction and all subsequent administrative and financial matters.

# 1.3 CONTEST DIRECTOR

Safety will, at all times, be the primary consideration of the Contest Director. The Contest Director will act as the general manager of the event and will be responsible for the following:

- (a) Conducting the contest in accordance with the IAC Official Contest Rules.
- (b) Appointing contest officials.
- (c) Obtaining airspace waiver.
- (d) Securing insurance and notification of IAC.
- (e) Obtaining an IAC sanction.
- (f) Coordinating with sponsors, airport and FAA officials.
- (g) Designating landing and take-off areas for competition and transient aircraft.
- (h) Designating and marking of the Aerobatic Box.
- (i) Placing field markings.
- (j) Making restrooms available.
- (k) Setting up public address system, if used.
- (I) Closing the field to non-competitors as required.
- (m) Receiving protests.
- (n) Supervising the Scoring Director and posting of scores.
- (o) Appointing the Contest Jury.
- (p) Excluding any competitor for reasons of safety.
- (q) Excluding any person for unsportsmanlike conduct.
- (r) Presenting awards and/or prize money.
- (s) Certifying scores. (See 3.16.1)
- (t) Filing "Official Results and Final Standings" and "Judges Certification List" as required in the "Aerobatic Contest Planning Guide".
- (u) Arranging for towplanes and towpilots.



### 4 CONTEST JURY

The Contest Jury will consist of a chairperson and four additional members appointed by the Contest Director. The Contest Director will appoint alternate jurors when required to replace a juror

# INTERNATIONAL AEROBATIC CLUB

### IAC OFFICIAL CONTEST RULES

### **Contest Job Descriptions**

involved in a protest or when a juror is unable to serve for whatever reason (including a conflict of interest).

# 1.4.1

The IAC Board of Directors will appoint the Contest Jury for the U.S. National Aerobatic Championships. Their duties will be carried out in accordance with the "IAC Policy and Procedures Manual".

## 1.4.2

The Contest Jury is the arbitration body of aerobatic events and shall be responsible for:

- (a) Interpreting the general rules, the judging rules and the general regulations of the contests.
- (b) Resolving protests.
- (c) Approving modifications to Unknown sequences for the purpose of maintaining safety. Modifications and reasons for modifications will be reported with the contest results.
- (d) If any Jury member determines that the contest is being run in violation of IAC Official Contest Rules, he/she will contact the category Chief Judge and advise him/her of the problem. If the problem is not corrected, the Jury member will consult with the remainder of the Jury. The Jury is authorized to stop the contest until the deviation is corrected or resolved. The contest can then proceed with the permission of the Contest Jury.

# 1.4.3

Decisions made by the Contest Jury are final and not subject to change or further protest.

# 1.4.4

The Contest Jury is not authorized to change any rule set forth in this manual.

# 1.4.5

Jury members are to keep the proceedings, discussions, and voting of the Contest Jury strictly confidential.

# 1.5 CHIEF JUDGE

Safety will be the primary consideration of the Chief Judge at all times. There will be a Chief Judge for each category. A Chief Judge may serve in that capacity in more than one category. The Chief Judge will be responsible for the following:

- (a) Calling Judges' conferences when necessary.
- (b) Supervising Judges, Assistant Judges, Recorders, Boundary Judges, Timers, Panel Flippers, Score Runners, Starter, and Deadline Judges.

# INTERNATIONAL AEROBATIC CLUB

### IAC OFFICIAL CONTEST RULES

### **Contest Job Descriptions**

- (c) If necessary, performing the duties of a regular Judge, except at the U.S. National Aerobatic Championships.
- (d) Appointing substitutes, with the concurrence of the Contest Director, for any officials who are unable to perform their duties.
- (e) Approving substitution of aircraft.
- (f) Setting the "Official Wind Direction" which determines whether Form B or C will be used for flight programs.
- (g) Authorizing changes in the pilot order of flight.
- (h) Disqualifying any competitor for reasons of safety with the concurrence of a majority of Judges working that category.
- (i) Excluding any person for unsportsmanlike conduct.
- (j) Conducting the pilot briefing, or designating an alternate.
- (k) Conducting briefings for all Judges, Assistants, Recorders, Boundary, Deadline Judges, Score Runners, and Panel Flippers.
- (I) Serving as a member of the Technical Committee.
- (m) Debriefing all Judges and Assistants.
- (n) Removing any Judge for reasons of incompetency.
- (o) Certifying Achievement Award applications.
- (p) Reviewing each Free Program form to insure that all forms (A, B, and C) bear the name, date, and signature of a current Judge as having been checked for legality. This check does not have to have been within the current contest year if there were no rules changes that would affect the program's legality.
- (q) Certifying of scores. (See 3.16.1)
- (r) Providing clearance before any competition aircraft enters the Aerobatic Box.

# 1.6 SAFETY DIRECTOR

The Safety Director will report directly to the Contest Director and is responsible for the following:

- (a) Flight safety assisted by the Chief Judge and Technical Committee.
- (b) Notification of Flight Service concerning NOTAMS.
- (c) Ground safety assisted by the Starter.
  - (1) Flight Line control.
  - (2) Crowd control.
  - (3) Arranging for parking of competition and transient aircraft.
- (d) Review of safety items at contest briefings.



### **Contest Job Descriptions**

# 1.7 MEDICAL DIRECTOR

The Medical Director will work in conjunction with the Safety Director concerning:

- (a) Acquisition and placement of emergency equipment.
- (b) Securing of medical personnel as required by the FAA waiver, i.e., physician, paramedic, or emergency medical technicians.
- (c) Provisions for access and exit of emergency vehicles.

# 1.8 **VOLUNTEER COORDINATOR**

A Volunteer Coordinator may be appointed at the discretion of the Contest Director and will assist in the smooth function of the contest by obtaining volunteers for all contest positions. This is always done under the direction and with the consent of the Contest Director. The goal of the Volunteer Coordinator is to have obtained consent of volunteers to fill each and every contest position prior to the first pilot briefing. The Volunteer Coordinator will:

- (a) Maintain a list of all contest volunteer positions.
- (b) Obtain commitments from volunteers to serve in all positions under the guidance of the Contest Director.
- (c) Maintain liaison at all times with the Contest Director and Chief Judge.
- (d) At registration, finalize all positions and staff the unfilled positions.
- (e) Prepare an amended list of volunteers for the Contest Director, Chief Judges, and other officials as necessary.
- (f) Coordinate with Judges, Assistants, Recorders, Boundary Judges, Deadline Judges, and others in preparation for each category change to minimize time loss during changes from one category to the next.

# 1.9 TECHNICAL COMMITTEE

Each contest will have a Technical Committee for the primary purpose of assisting pilots in discovering potential safety hazards in their aircraft.

The Technical Committee will verify competitor possession of required certificates and aircraft documents.

# 1.9.1

The Technical Committee will consist of the Contest Director, a Chief Judge and the Chief Technical Monitor who is appointed by the Contest Director. Additional Technical Committee members may be appointed by the Contest Director or Chief Technical Monitor as needed.



### **Contest Job Descriptions**

# 1.9.2

In the event of an interruption of a flight due to an alleged mechanical problem, the Technical Committee will investigate the malfunction and determine whether or not it was a failure beyond the control of the competitor. (See 4.20)

## 1.10 REGISTRAR

The Registrar shall be responsible for:

- (a) Ensuring each competitor completes all current IAC standard entry forms before accepting them as official entrants.
- (b) Accepting published entry fees.
- (c) Determining that each competitor is a current member in good standing of IAC or other approved aerobatic organization.
- (d) Accepting membership fees for IAC.
- (e) Determining that each Unlimited competitor has a valid FAI Sporting License.
- (f) Obtaining the signature of all competitors on the waiver.
- (g) Drawing for order of flight.
- (h) Issuing as many copies of the order of flight to contest officials as are required.
- (i) Providing Chief Judges with appropriate paperwork.
- (j) Such other duties as requested by Contest Director or the Chief Judge.
- (k) Posting one copy of each Free Program (Forms A, B, and C) in an area accessible by all competitors. The Free Programs shall be made available in sufficient time to allow for review prior to the start of the first Free Program flight. Competitors shall be responsible for providing the extra copies necessary.

# 1.11 SCORING DIRECTOR

The Scoring Director shall be responsible to the Chief Judge and the Contest Director for the prompt and accurate computations of all scores of competition flights.

# 1.12 STARTER

Safety will be the primary consideration of the Starter at all times. The Starter is responsible for final briefings, checking each competitor to determine that all safety belts and parachutes are properly fastened, and reviewing safety items such as direction of flight and local traffic procedures.



### **Contest Job Descriptions**

# 1.12.1

The Starter is responsible to the Chief Judge for the timely release of each competitor in order to take off at intervals set by the Chief Judge.

# 1.12.2

In the event of an aircraft malfunction prior to take off, the Starter will advise the Chief Judge of the change in the order of flight and will launch the next competitor.

# 1.12.3

In the event of a mechanical abort after takeoff, the Starter will meet the returning aircraft and call the Chief Technical Monitor or alternate. The Starter will advise the competitor to stay with the aircraft until the Technical Committee has investigated the malfunction.

## 1.12.4

In the event of a weather related abort, the Starter will meet returning aircraft and obtain the competitor's observations. The Starter will relay these to the Chief Judge, who will subsequently advise the Starter of the Judges' decision on a repeated flight.

# 1,13 JUDGES

Judges are responsible for all aspects of grading the figures and the presentation score of each contest flight. Judges are responsible for the performance of the Assistant Judges and Recorders assigned to them.

# 1.13.1

Judges are required to attend the Judges' briefing at the beginning and debriefing at the end of each category of flights.

# 1.13.2

A competitor may serve as a Judge only if the competitor can attend every Judges' briefing and debriefing session for the category he or she wishes to judge.

# 1.14. ASSISTANT JUDGES

One Assistant Judge is assigned to each Judge. The Assistant is responsible for helping the Judge determine the proper sequence of figures, direction of flight and other duties deemed necessary by the Judge.



### **Contest Job Descriptions**

# 1.14.1

One or more Assistant Judges may be assigned to the Chief Judge for the purpose of assuring the correct "Chief Judge's Penalty Form & Final Computation Worksheet" and appropriate Forms A, B and C are ready and in proper order. The Assistants will fill these forms out under the direction of the Chief Judge.

# 1.14.2



Assistants to the Chief Judge shall have additional responsibilities such as timing of all Unlimited Power 4-Minute Free flights, timing of super slow rolls in Gliders, traffic safety, radio communications, and such other duties required by the Chief Judge.

# 1.15 RECORDERS

One Recorder is assigned to each Judge to record all grades and such comments as time permits on the competitor's Form A (scoresheet). The Recorder maintains possession of the clipboard with Forms A, B and C in the proper order of flight.

# 1.15.1

The Recorder hands the next pilot's Form B or C in Free programs to the Judge and Assistant Judge. After the flight is complete, the Recorder ensures the Judge gives a Presentation score and confirms that every figure has a grade. The Recorder passes Form A to the Judge for a review of the comments and grades before it is released to the runner.

# 1.16 BOUNDARY AND DEADLINE JUDGES

Boundary and Deadline Judges are assigned and located to record and report each infringement of the Aerobatic Box and the FAA Deadline. These Judges are required at each IAC contest unless IAC Headquarters waives their use under a Supplementary Rule request approval (See 3.5). In such cases, protests regarding boundary or deadline penalties will not be accepted. Boundary and Deadline Judges may be called upon to verify their records of infringement in the event a protest is filed.

# 1.16.1

Boundary Judges will be briefed by the Chief Judge or his designee to report and record each excursion of the aircraft completely outside the Aerobatic Box buffer zone (See 4.11). A visual sighting device will be used by Boundary Judges to determine each aircraft excursion from and return back into the Aerobatic Box.



### **Contest Job Descriptions**

# 1.16.2

The Boundary Judge will record each figure flown outside the Aerobatic Box buffer zone during the excursion. Radio reports of each boundary crossing will be given to the Chief Judge as they occur. Boundary infringement records will be turned into the Chief Judge or designee when the flight program is complete.

# 1.16.3

Deadline Judges will be briefed by the Chief Judge or designee to monitor each excursion of the aircraft completely across the deadline. Radio reports will be given as these excursions occur as well as the return back across the deadline.

# 1,17 TOWPILOT DUTIES

The towpilots will be responsible for the safe tow of competition gliders into the Aerobatic Box and signaling the gliders on tow when they are cleared to release and perform, or release and land. These pilots will also make reports of turbulence, precipitation, visibility, and ceilings, as requested by the Chief Judge.





INTENTIONALLY LEFT BLANK





**CHAPTER 2** 

**QUALIFICATIONS** 

# **2.41 COMPETITOR QUALIFICATIONS**

In order to be registered in a contest, each competitor must possess a minimum of a Sport Pilot certificate if flying a qualifying Light-Sport aircraft (LSA), or at least a Recreational Pilot certificate with rating appropriate for the class of aircraft to be flown (power or glider) if flying an aircraft other than a LSA. A pilot competing with a Sport Pilot certificate must also possess either a valid U.S. driver's license which complies with the restrictions set forth in the applicable sections of the FAR's, or a current FAA medical certificate. All other certified pilots of powered aircraft must possess a current FAA medical certificate. These licenses and certificates must be shown to contest officials on request.

Those glider pilots not possessing a valid Medical Certificate from the FAA or its national counterpart must attest to freedom from uncorrected inner ear, nervous, or cardiovascular disorders which render the pilot at risk in flying glider aerobatics and must be willing to submit to examination by the Medical Director.



Competitors must be current members of the IAC or an organization recognized by IAC for aerobatic competitions. Unlimited competitors must possess a current FAI Sporting License.

# 2.2 SAFETY PILOTS

The competitor will be the sole occupant of the aircraft during competition flights except in Primary through Intermediate categories wherein "safety pilots" are authorized as passengers. The competitor has the sole responsibility for determining the qualifications of an individual to act as a Safety Pilot in the competitor's make and model aircraft.

Intermediate competitors who are also acting as Safety Pilot for another Intermediate competitor must have already flown the Unknown program before acting as a Safety Pilot in the Intermediate Unknown Program.

# 2.3 AIRCRAFT AND EQUIPMENT ENTRANCE REQUIREMENTS

Compliance with the following aircraft and equipment documentation and safety standards is required for participation in an IAC contest and shall be verified by the Technical Committee. Copies are allowed for the purposes of registration only. However, this does not relieve the competitor from carrying documents required by governing agencies. Technical Inspectors will use the IAC "Technical Inspection Checklist" when performing technical inspections for contest registration. The items listed on the checklist are those required for admittance. The IAC "Technical Inspection Checklist" form is provided as part of the official IAC contest package.

- (a) Airworthiness Certificate.
- (b) Aircraft Registration Certificate.
- (c) Aircraft operating limitations.
- (d) Current aircraft weight and balance.
- (e) Copies of entries from Aircraft and Engine Log Books, appropriate to the aircraft's Airworthiness Certificate.



### **Qualifications**

- (f) Certificate of Insurance verifying coverage of \$1,000,000 property damage and \$100,000 single limit bodily injury minimum.
- (g) Aircraft must not have obvious physical damage or potential structural problems as would be indicated by wrinkles in metal or fabric coverings or loose structural members.
- (h) Complete freedom of movement of the controls is required.
- (i) Aircraft must be free of foreign and loose objects.
- (j) On cabin-type aircraft, the cabin door release mechanism must be operative and free of corrosion.
- (k) Dual seat belts with separate attach points and a shoulder harness are mandatory for Advanced and Unlimited categories. The same equipment is strongly recommended for Primary, Sportsman, and Intermediate categories but is not mandatory except when IAC Technical Monitors deem them necessary for the sequence being flown in these categories.
- (I) Dual seat belts and a shoulder harness are mandatory only for the Glider Unlimited category, but are strongly recommended for Glider Sportsman and Glider Intermediate categories.
- (m) Hazardous conditions in the engine compartment such as cracked exhaust, fuel leaks, or excessive oil leaks which can be observed through cowl openings and service doors will be brought to the pilot's attention and, if uncorrected, are grounds to deny registration of the aircraft.
- (n) Propeller shall not have any apparent physical damage.
- (o) Parachute will be in good general condition and will be currently packed in accordance with FAA regulations.
- (p) Aircraft Structural Standards Experimental (Amateur-built and Exhibition): The IAC cannot and does not purport or attempt to regulate or require aircraft structural standards for participation in the sport of aerobatics. Each competitor is solely responsible for insuring that his or her aircraft is structurally and mechanically safe and capable of performing whatever maneuver the competitor intends to fly. The Technical Committee shall promote conformity to FAA standards of construction and maintenance.
- (q) Aircraft other than Experimental (Acrobatic): Structural standards for other than experimental aircraft are the responsibility of the controlling government agency. These aircraft must comply with the IAC entrance requirements. Aircraft will not be permitted to fly any maneuvers restricted by the licensing agency.
- (r) A radio capable of transmitting and receiving common VHF frequencies.
- (s) Motorgliders are permitted to compete in Glider competition, provided they are towed into the box and the engine is not used.
- (t) The use of a helmet is strongly recommended for all competitors and safety pilots, but is not mandatory.
- (u) The use of a flight suit and gloves composed of at least a single layer of fire-retardant fabric is strongly recommended for all competitors and safety pilots, but is not mandatory.







### **Qualifications**

# 2.4 CHIEF TECHNICAL MONITOR

If possible, the Chief Technical Monitor will hold an Airframe and Powerplant Mechanic's license and be familiar with the special operational demands of aerobatic aircraft. If an A & P is not available, the Contest Director may appoint the most qualified person available as Chief Technical Monitor.

## 2.5 CHIEF JUDGES

Chief Judges are appointed by the Contest Director.

- (a) Chief Judges will be selected from the current "IAC Approved List of Judges".
- (b) Chief Judges will be current IAC National Judges; however, in the absence of a current IAC National Judge at a Regional Contest, the Contest Director will appoint the most experienced Regional Judge meeting the currency requirements of 2.6.3 as a Chief Judge.

# 2.6 JUDGES

Judges will be selected from the current "IAC Approved List of Judges," which is maintained at IAC Headquarters and distributed to the Contest Director. The list contains three classifications of IAC Judges: Regional Judge, National Judge, and those eligible to act as a Chief Judge, but not a grading judge. IAC Judges who do not appear on this list may be used only after their judge credentials have been verified by the IAC Judge Certification Chairperson. Only IAC National Judges meeting the currency requirements of 2.6.3(e) will be appointed to judge IAC Championship events.

# 2.6.1 NEW APPLICANTS FOR REGIONAL JUDGE

New applicants for Regional Judge may be certified and added to the list after:

- (a) Attending an approved IAC "Introduction to Aerobatic Judging" seminar.
- (b) Passing the current IAC Regional Judge Exam with a minimum score of 80% within the 18 calendar months preceding the application for Regional Judge certification.
- (c) Performing the duties of Assistant to a grading Judge (recording does not suffice) in no less than 40 flights, of which 10 are Advanced or Unlimited, within the 18 calendar months preceding the application for Regional Judge certification.
- (d) Filling out a current Judge's Application Form.
- (e) Following successful completion of the approved judge's school and passing the Regional Judge Exam with a minimum score of 80%, requesting a current National Judge to select another current Judge to jointly administer an oral/written Practical Exam, to be accomplished in person at a time and place mutually agreeable between the applicant and examining Judges. The applicant must present their signed IAC Judge Log or a copy of the official IAC judging records to verify completion of the judge's Assistant flights per paragraph (c), above. The applicant must also present a copy of their graded Regional Judge Exam answer sheet along with the question booklet to the examining Judges, who will, as part of this Practical Exam, review with the applicant all incorrect responses.



### Qualifications

Upon satisfactory completion of the Practical Exam, both examining Judges will print and sign their names on the application and include their IAC number and the date the Practical Exam was completed.

(f) Forwarding the signed application to the IAC Judges Certification Chairperson who will verify that official IAC records agree with the application. The IAC Judges Certification Chairperson will certify and forward the applicant's name to IAC Headquarters for addition to the current "IAC Approved List of Judges". IAC Headquarters will also issue a Regional Judge card.

## 2.6.2 NEW APPLICANTS FOR NATIONAL JUDGE

New applications for National Judge may be certified after:

- (a) Attending an approved IAC "Advanced Aerobatic Judging" seminar or the "recurrency portion" (2<sup>nd</sup> day) of an approved IAC "Introduction to Aerobatic Judging" seminar within the 18 calendar months preceding the application for National Judge certification.
- (b) Passing the current National Judge Exam with a minimum score of 80% within the 18 calendar months preceding the application for National Judge certification. The applicant may obtain this test from the Judges Certification Chairperson.
- (c) Serving as a Regional Judge in at least three (3) contests while grading no less than eighty (80) flights of which 25 are Advanced or Unlimited, and serving as the Assistant to a Chief Judge for a minimum of ten (10) flights, all within the thirty (30) months preceding the date the application is received.
- (d) Filling out the current Judge's Application Form.
- (e) Following successful completion of the approved judge's seminar and passing the National Judge Exam with a minimum score of 80%, requesting a current National Judge to select another current National Judge to jointly administer an oral/written Practical Exam, to be accomplished in person at a time and place mutually agreeable between the applicant and examining Judges. The applicant must present a copy of the official IAC judging records to verify completion of the required number of flights judged within the allotted time period, per paragraph (a), above. The applicant must also present a copy of their graded National Judge Exam answer sheet along with the question booklet to the examining Judges, who will, as part of this Practical Exam, review with the applicant all incorrect responses.

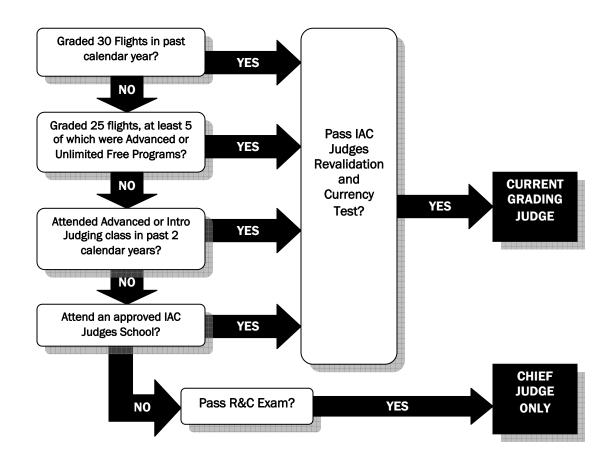
Upon satisfactory completion of the Practical Exam, both examining Judges will print and sign their names on the application and include their IAC numbers and the date the Practical Exam was completed.

(f) Forwarding the signed application to the IAC Judges Certification Chairperson, who will verify official IAC records agree with the application. The IAC Judges Certification Chairperson will certify and forward the applicant's name to IAC Headquarters for addition to the current "IAC Approved List of Judges". IAC Headquarters will also issue a National Judge card and a copy of the "Guidelines for Chief Judges" pamphlet.



#### Qualifications

## Fig 2.6.1



## 2.6.3 CURRENCY REQUIREMENTS FOR REGIONAL AND NATIONAL JUDGES

(a) In order to remain on the "IAC Approved List of Judges", each Judge must pass the current IAC "Judges Revalidation and Currency Examination" and have been a grading Judge for thirty (30) flights within the previous calendar year in IAC sanctioned contests. Equally acceptable will be judging twenty-five (25) flights provided at least 5 flights were Advanced or Unlimited Free Programs.



- (b) If a judge did not serve as a grading judge for the number of flights prescribed in 2.6.3(a), but has attended an approved IAC "Advanced Aerobatic Judging" seminar, or the "recurrency portion" (2<sup>nd</sup> day) of an approved IAC "Introduction to Aerobatic Judging" seminar within the previous two (2) calendar years, currency may be retained by passing the current IAC "Judge Revalidation and Currency Exam."
- (c) If a judge did not serve as a grading judge for the number of flights prescribed in 2.6.3(a) and has not attended an approved IAC "Advanced Aerobatic Judging" seminar or the "recurrency portion" (2nd day) of an approved IAC "Introduction to Aerobatic Judging"

#### IAC OFFICIAL CONTEST RULES

#### Qualifications

seminar within the previous two (2) calendar years, currency may be retained by attending an approved IAC "Advanced Aerobatic Judging" seminar or the "recurrency portion" (2<sup>nd</sup> day) of an approved IAC "Introduction to Aerobatic Judging" seminar and passing the current IAC "Judge Revalidation and Currency Exam."

- (d) A judge who does not meet the experience requirements of paragraphs (a), (b), or (c), must still pass the current IAC "Judges Revalidation and Currency Examination" to be eligible to serve as a Chief Judge Only.
- (e) In addition, a National Judge must have attended an approved IAC "Advanced Aerobatic Judging" seminar or the "recurrency portion" (2<sup>nd</sup> day) of an approved IAC "Introduction to Aerobatic Judging" seminar within the previous three (3) calendar years. If a National Judge does not meet this requirement, they will revert to a Regional Judge certification until the requirement of this paragraph has been met.
- (f) A minimum score of 80% is required to successfully pass the current IAC "Judges Revalidation and Currency Examination."

## 2.7 ASSISTANT JUDGES

Assistant Judges are not required to be chosen from the current "IAC Approved List of Judges", but must have the ability to fluently read aerobatic competition sequences, look up *FAI Aerobatic Catalogue* numbers, and follow the judge's instructions. Additionally, it is preferred that they have:

- (a) Attended an approved IAC Judges School; or
- (b) Completed the IAC Regional Judge Exam; or
- (c) Competition aerobatic experience.

## 2.8 RECORDERS

Recorders are not required to be chosen from the current "IAC Approved List of Judges". Recorders must have the ability to listen for a Judge's grades and comments and enter them rapidly and clearly on the competitor's Form A as instructed by the Judge.

## 2.9 BOUNDARY AND DEADLINE JUDGES

Boundary and Deadline Judges are not required to be chosen from the current "IAC Approved List of Judges". They must have good eyesight, the ability to clearly report excursions by the aircraft from the Aerobatic Box by radio and record these excursions on boundary control sheets.

## 2.10 APPROVED LIST OF JUDGES

The IAC Board of Directors has the responsibility for establishing procedures and delegating the authority for maintaining the current "IAC Approved List of Judges".

- (a) A Judge who is determined by the Board of Directors to have exercised considerable misjudgment or prejudice will receive a reprimand from the Board.
- (b) In case a Judge subsequently repeats similar failures, the Board may drop the Judge's classification or remove his or her name from the "IAC Approved List of Judges".



**CHAPTER 3** 

#### **ADMINISTRATION OF THE CONTEST**

## 3.1 AIRSPACE WAIVERS

An airspace waiver must be obtained if required by government regulation for all sanctioned contests. The Contest Director will contact the controlling agency well in advance of the contest date. In the United States, this agency is the local FAA Flight Standards District Office (FSDO).

## 3.2 SANCTIONING BY IAC

## 3.2.1

All sanctioned contests shall be conducted under the rules as set forth in this manual. Any sanction granted under these rules shall immediately and automatically terminate without notice upon the breach, by contest officials, of any of the rules set forth in this manual. The sanction shall be requested at least thirty (30) days in advance of the contest.

## 3.2.2

No one may use the name or logo of the IAC, EAA, NAA, or FAI, either directly or indirectly, without sanctioning. Application for sanction will be made with IAC on official forms provided by IAC Headquarters.

## 3.3 CONTEST INSURANCE

In order to be sanctioned, an aerobatic contest must be covered by an airmeet liability policy that includes the *International Aerobatic Club*, the *Experimental Aircraft Association*, and the *National Aeronautic Association* as named insureds. Written verification of coverage must arrive at IAC Headquarters at least seven (7) days prior to the event. For all information on insurance coverage, the IAC Sanctions Director should be contacted.

## 3.4 NUMBER OF JUDGES

## 3.4.1

The use of five (5) grading Judges is standard for each category; however, four (4) or three (3) judges per category may be used when five (5) current Judges are not available.

## 3.4.2

The use of more than five (5) Judges is acceptable, with an odd number preferred but not required.



#### Administration of the Contest

## 3.5

#### **SUPPLEMENTARY RULES AND WAIVERS OF RULES**

## 3.5.1

The Contest Director may, within the scope of these rules and with approval by the IAC President, issue supplementary rules that clarify organizational details and which deal with local conditions and problems. These supplementary rules will also establish "working" and "non-working hours". Such proposed supplementary rules must be attached to the application for sanction.

## 3.5.2

No waivers of established rules will be authorized under an official sanction without approval of the IAC President. Any requests for waiver of rules should be requested in writing at the time application for sanction is made.

## 3.5.3

Supplementary rules and approved waivers will be published and made available to competitors.

## 3.5.4 TOWPLANES



The organizers must provide an adequate number of towplanes equipped with two-way radios and capable of safe towing of all gliders registered in the contest. The availability of a back-up towplane is encouraged.

## 3.6 REFUSAL OF ENTRY AND LATE ARRIVALS

## 3.6.1

Pilots and aircraft not meeting the requirements of 2.1 and 2.3 will be refused entry.

## 3.6.2

Competitors arriving late will be refused entry unless they arrive in time to complete registration, technical inspection, be briefed and on the line ready to fly before the previously registered competitors in that category have completed their Known flights.

## 3.6.3

The Contest Jury has the right to allow a late competitor to fly all flights if they determine that the late arrival was due to conditions outside the competitor's control. If the Jury's decision is that the competitor arrived late due to conditions within the competitor's control, the competitor will be given a zero for completed flights and will be allowed to fly the remaining flights.



#### Administration of the Contest

3.7 WITHDRAWAL OF ENTRY

3.7.1

A competitor may withdraw from a contest at any time.

3.7.2

If a competitor withdraws prior to the beginning of the first competition flight in his or her category, the entry fee will be returned.

## 3.8 COMPETITORS PER CATEGORY

The minimum number of competitors to comprise a category is two. Competitors will not be allowed to enter more than one category in a contest. However, competitors may also enter a lower category for record only in order to secure an Achievement Award with "Stars", but not in competition for trophies. This does not preclude a competitor from entering a different category at another contest or from entering both a power and a glider category at the same contest.

## 3.9 TROPHIES AND AWARDS

## 3.9.1

Awards shall be given to category winners under the following guidelines at all sanctioned contests:

NUMBER OF COMPETITORS	NUMBER OF AWARDS
2	1 <sup>st</sup> and 2 <sup>nd</sup> Place
3 or more	1 <sup>st</sup> , 2 <sup>nd</sup> and 3 <sup>rd</sup> Place

## 3.9.2

An award also will be given to the highest placing first time Sportsman competitor.

## 3.9.3

Appropriate recognition of all participants is encouraged.

## 3.9.4

Appropriate recognition will also be given to the Contest Director, Chief Judges and all Judges.



#### Administration of the Contest

## 3.10 CHAPTER TEAM TROPHY

Chapter Team Trophies may be awarded at all IAC sanctioned contests at the option of the Contest Director. It will be presented to the IAC Chapter whose top three members, regardless of category, achieve the highest average score. This score will be derived by using the percent of possible points achieved by these three competitors and averaging them. All flight programs flown at the completion of the contest will be counted, with the exception of the Unlimited Power 4-Minute Free. In the event of a tie, those Chapters' next highest placing competitor's scores will be used. Any perpetual trophy will be retained by the winning chapter for one year.

## 3.11 PRIZE MONEY

Prize money may be awarded at the discretion of Contest officials.

## **3.12** CANCELLATION OR POSTPONEMENT OF THE CONTEST

No contest shall be canceled or postponed unless conditions clearly exist beyond the control of the Contest Director. In such cases, all reasonable notice to known potential participants must be given.

## 3.13 ENTRY FEES

The amount of the entry fee will be determined by the Contest Director and collected by the Registrar.

## 3.14 ENTRY AND OTHER FORMS

## 3.14.1

By signing the "IAC Official Contest Entry Form", each entrant agrees to comply with and be bound by these rules as revised from time to time.

## 3.14.2

An entrant must pay the entry fee and submit completed standard IAC forms as follows:

- (a) Official Contest Entry Form.
- (b) As many copies of Free Program Forms A, B and C as required by the Contest Director.

## 3.14.3

All competitors must sign the FAA waiver thereby signifying that they understand and will comply with all of its provisions.



#### Administration of the Contest

## 3,15 PRACTICE FLYING

Practice flights are prohibited after a time designated by the Contest Director. If not otherwise designated, the prohibition begins immediately following the initial contest briefing. In no case will practice flights be flown by a pilot in a given category, once that category has begun competition. Any such flight will result in disqualification of the competitor from the contest. This rule may be waived by the Contest Jury under special circumstances.

## 3.16 OFFICIAL SCORES AND FINAL STANDINGS

## 3.16.1

The Contest Director and Chief Judge shall review the computation of all scores and then certify the scores as official by affixing their signatures and the time of signing.

## 3.16.2

The Contest Director shall then post these scores with time of posting affixed on the sheet. The protest period begins at the time of posting and continues until two (2) hours of "working time" has elapsed.

## 3.16.3

The scores and standings will not be final until the two (2) hour protest period has expired.

## 3.16.4

Once a pilot has received scores for any contest flight, those scores must be entered into the scoring system and that pilot's scores must never be deleted from the scoring system, even in the case of a disqualification or withdrawal. Disqualification and withdrawals will be handled in accordance with 7.5.4(c) and (d), respectively.

## 3.17 PROTESTS

Competitors and Judges are eligible to file a protest using the following procedure:

## 3.17.1

Protests will be submitted in writing to the Contest Director, either directly or through any member of the Jury.



#### Administration of the Contest

## 3.17.2

The protest will be accompanied by a fee of \$25.00 per grievance, which will be returned if the protest is upheld. However, Judges may file protests for any category in which they are serving as a Judge without a fee.

## 3.17.3

Protests cannot be filed later than two (2) hours after the occurrence, decision, or publication of results which causes the protest to be made. "Non-working hours", as defined in the supplementary rules, will not be counted. The jury can accept a protest after the protest period expires if the filer was a volunteer whose commitments preventing filing during the protest period.

## 3.17.4

The hearing of the protest will be conducted as follows:

- (a) The hearing shall be conducted as soon as possible after the receipt of the protest.
- (b) The grievant(s) is entitled to be present at the hearing and to call witnesses and present evidence. Persons not directly involved with the protest will be excluded from the hearing.
- (c) The Jury Chairperson will preside over the meetings of the Contest Jury. The Chairperson will question each juror about his or her impartiality prior to the hearing and will replace any juror who has a conflict of interest. At least three (3) members of the Jury must be present to hear protests.
- (d) The grievant shall be notified in writing of the Contest Jury's decision as soon as possible.

## 3.17.5

The decision of the Contest Jury is final and may not be protested.

## 3.17.6

A copy of all protests and Contest Jury decisions must be forwarded to IAC Headquarters with the Official Contest Results.

## 3.18 CONTEST RECORDS

## 3.18.1

The "Official Results and Final Standings" and the "Judges Certification List" will be filed by the Contest Director with the IAC Sanctions Director as required in the "Aerobatic Contest Planning Guide".



#### Administration of the Contest

## 3.18.2

The Contest Director will retain all contest paperwork until Official Results and Final Standings are posted and the protest period has expired (See 3.17.3). After that time, Forms A can be distributed to competitors. However, the Contest Director will retain the applications for entry into the contest for a period of one year.

## 3.18.3

A complete copy of all files from the IAC scoring program shall be sent to the IAC Sanctions Office after the contest is finished. The media used shall be supplied by the contest organization.

## 3.18.4

A copy of the files from the IAC scoring program for any contest will be made available to any participant or official, upon request. The media used for that copy should be supplied by the requester and has to be compatible with the computer being used by the contest administration. A fee of \$25 may be charged for the copy of all data.



INTENTIONALLY LEFT BLANK



**CHAPTER 4** 

#### **CONTEST OPERATION PROCEDURES**

## 4.1

#### **PUBLIC ADDRESS SYSTEM**

A public address system is permitted at the contest with these restrictions:

- (a) No comment shall be made on the quality of figures being performed.
- (b) No derogatory remarks about competitors or officials will be allowed.

#### 4.2

### **DISQUALIFICATION OF COMPETITORS**

4.2.1

Any violation of the safety regulations currently in force and under which the contest is held will render the offending competitor subject to disqualification.

#### 4.2.2

A competitor shall be disqualified if it is determined by the Contest Jury that the competitor has violated any of the following regulations or prohibited activities. The Contest Jury will rely and act upon the recommendations of the Contest Director, Chief Judge, Judges, Safety Officer and/or Technical Committee in these matters. To disqualify a competitor who has already flown, refer to 7.5.4(c) for the proper scoring program procedure.

- (a) Unsportsmanlike conduct.
- (b) Pilot briefing no competitor may fly without a complete pilot briefing.
- (c) Unauthorized practice any flight not otherwise approved by the Contest Jury after the initial contest briefing has been completed.
- (d) Radios any use of radios for competition flight other than as briefed by the Chief Judge is prohibited.
- (e) Smoke systems the use of smoke systems during competition flight is prohibited with the exception of the Unlimited Power 4-Minute Free Program Trophy Event.
- (f) Parachutes during contest flights all competitors and safety pilots must wear a parachute that is currently certificated and packed according to FAA regulations.
- (g) Mechanical condition operation of a competition aircraft with a known mechanical defect that renders the aircraft not airworthy.
- (h) Aircraft limitations performing a maneuver prohibited by the aircraft's Pilot Operating Handbook.
- (i) Fuel and oil in accordance with the current FAA exemption issued to IAC. This does not apply to gliders.
- (j) Reckless flying any violation of traffic patterns, unscheduled aerobatic maneuvers, or operation of an aircraft in an unsafe manner or in such a manner that would create an unsafe situation or cast an image of recklessness on the IAC. The competitor shall not be



CHAPTER 4 4.1 REV. 16.0 1/05

#### IAC OFFICIAL CONTEST RULES

#### **Contest Operation Procedures**

allowed any subsequent flying except for the removal of his aircraft from the contest location.

- (k) Alcohol no alcoholic beverages will be permitted at the contest site during the period of practice and competition flying. Use of these beverages by persons associated with the contest in ANY capacity is strictly prohibited during this period. Violation of this rule could affect future sanction.
- (I) Scuba diving competitors shall not participate in scuba diving within a 24 hour period prior to participation in a contest.
- (m) Medical condition sudden unpredictable deterioration in physical condition which renders further aerobatic flight unsafe shall require immediate cessation of that flight. Preventable physical incapacitation shall be grounds for disqualification for that flight.
- (n) Drugs the use of drugs or alcohol in such a manner that could subject the competitor to a government violation.
- (o) Unauthorized presence on the judging line, boundary judging positions, or deadline judging position.
- (p) Providing false information on any contest entry forms; knowingly giving materially false information on any matter to any other person; misconduct; harassment or intimidation of officials.
- (q) Practicing of any Unknown figure by any participant; however, this does not preclude the flying of any normal competition sequence prior to the Unknown.
- (r) Alteration of Free Program forms after a Judge's certification without obtaining recertification, or forging any Judge's signature on any official forms.
- (s) Entering a "hot box" without clearance is mandatory disqualification for that flight.
- (t) Failure to respond to the recall signal.
- (u) Ethics bribery or attempted bribery of any contest official or another competitor or acceptance of a bribe.

## 4.3

### **TEMPORARY COMPETITOR INCAPACITATION**

4.3.1

In the event of temporary incapacitation before the start of a flight, the pilot will notify the Starter.

4.3.2

Medical evaluation must be performed by the Medical Director before the Contest Jury will consider the possibility of a subsequent or make up flight.

4.3.3

The Jury will rely heavily upon the Medical Director's opinion, which may be supplemented by consultation with medical specialists of the Medical Director's choice.

#### IAC OFFICIAL CONTEST RULES

## **Contest Operation Procedures**

4.3.4

The Contest Jury will have the final authority to decide whether there will be a repetition or resumption of contest flights by that competitor.

4.4

#### **SCHEDULE OF FLIGHT PROGRAMS**

4.4.1

The schedule will be determined and published by the Contest Director.

4.4.2

Changes to the schedule of flight programs must be approved by the Contest Jury and posted in sufficient time to notify all personnel affected by the change.

4.4.3

If the planned number of flight programs cannot be flown in the time available, the Contest Director may, with the approval of the Contest Jury, restrict the number of contest flight programs. Equal treatment to all categories is paramount.

4.5

#### **ORDER OF FLIGHT**

4.5.1

The order of competition flights within each category's flight programs will be determined by secret lot held by the Registrar and a competitor from that category.

4.5.2

The order chosen by lot may be modified before publication by the Registrar where conflicts arise from more than one competitor using the same aircraft, or if a competitor has accepted volunteer duties in a category prior to his/her flight that day of the contest.

4.5.3

The order of flight may be altered after the program begins by the Starter or Chief Judge if required by special circumstances.

4.6

#### **BRIEFING**

This briefing is mandatory for all contest officials and competitors. Notification of time and place will be given in advance.

#### IAC OFFICIAL CONTEST RULES

#### **Contest Operation Procedures**

## 4.6.1

The briefing will be conducted by the Chief Judge or his representative. The briefing will include in the following order:

- (a) Roll call and order of flight.
  - (1) Pilots must answer roll call in person. Missing roll call will require a special and individual briefing following the regular briefing and will incur penalties for the flight as follows:

\$50 Special Briefing Fee

(2) If the special briefing fee has not been paid by the time the competitor flies, the competitor will be assessed the following penalty points:

Primary 10 points
Sportsman 25 points
Intermediate 50 points
Advanced 75 points
Unlimited 100 points

- (3) The Contest Jury has the right to waive penalties if missing roll call was not due to the competitor's negligence. This would be determined at a hearing convened for the purpose of hearing a protest over the penalties being imposed by the Chief Judge.
- (b) Introduction of Judges, Starter, Contest Jury, and other contest officials.
- (c) Introduction of FAA officials.
- (d) Weather forecast and winds aloft.
- (e) Direction of flight for Known and Unknown programs. Official wind direction for Free Programs.
- (f) Description of the Aerobatic Box and FAA Deadline.
- (g) Starting procedures.

I

- (1) Location of dead prop area(s), if any.
- (2) Taxi, take-off, and holding procedures.
- (3) Noise abatement procedures and location of any noise sensitive areas.
- (4) Traffic pattern for competitors.
- (5) Aborts by competitors on the ground and in the air.
- (6) Location of sterile area for mechanical aborts.
- (h) Radio procedures and frequencies. If radio will be the sole means of controlling box entry, any radio failure, transmit or receive, prior to box entry requires an immediate return to landing.
- (i) Recall signals. Briefing of the recall signal shall include the phrasing that will be used in the event of a recall, and the types of instructions that will be given in the event of a

CHAPTER 4 4.4 REV. 16.0 1/05

#### **IAC OFFICIAL CONTEST RULES**

#### **Contest Operation Procedures**

traffic conflict. If Hot Box panels are not in use, the location and color of the recall smoke bomb shall be briefed.

- (j) Tow and release procedures from towplanes.
- (k) Optional safety check maneuver.
- (I) Official contest "working hours."
- (m) Scheduling flying of low altitude lines and warm-up figures.
- (n) Designation of warm-up pilots. Warm-up flights will be required for all categories and all flights at the U. S. Nationals, if circumstances allow.
- (o) Personnel permitted on the judging line.
- (p) Review of grading criteria for figures and positioning, as required.

## 4.7 BRIEFING FOR BOUNDARY AND DEADLINE JUDGES

This briefing will be conducted by the Chief Judge, or his designee, in sufficient time to allow these personnel to be in position when the flight program begins. The briefing will include the duties of Boundary and Deadline Judges, radio channels and procedures, and written records.

## 4.8 JUDGES' BRIEFING

## 4.8.1

The Judges' briefing may be held at contest headquarters or on the judging line. This briefing is mandatory for all Judges, Assistant Judges, Recorders, and Hot Box Panel Operators.

## 4.8.2

It will be conducted by the Chief Judge of the category and will include:

- (a) Assistant Judge duties.
- (b) Recorder duties.
- (c) Judge's signals when problems exist.
- (d) Range of grades.
- (e) Criteria for grading individual figures.
- (f) Criteria for grading presentation.
- (g) Low and high altitude limits and appropriate Form A comments.
- (h) Zeros.
- (i) Conferences.
- (j) Average grade for unseen figures.
- (k) Debriefing time and place.
- (I) Cell phones of all judging line personnel shall be turned off or set to silent-ring.





#### **Contest Operation Procedures**

4.9

#### **STARTING LINE PROCEDURES**

4.9.1

A competitor must be in or at his or her aircraft in sufficient time prior to competitive flight. This ensures that both the pilot and the Contest Starter will have adequate time to perform their preflight duties and the contest remains on schedule.

4.9.2

After receiving permission from the Starter, the competitor will bring the aircraft to the starting line where the Starter will check that lap belts, shoulder harness, and parachute are secure.

4.9.3

The Starter will brief the competitor as to the official direction of flight, or official wind direction for Free Programs, as a final reminder. Only after receiving take-off clearance from the Starter or Runway Flagman will the competitor depart for the competition area.

4.9.4

Failure of the competitor to observe proper starting procedures or to comply with the Starter's instructions subjects the competitor to possible disqualification.

- (a) If a competitor misses his starting position according to the category's order of flight, that competitor will be assessed penalty points according to the schedule given in 4.6.1(a)(2), and will be assigned a new starting position by the Chief Judge.
- (b) The Contest Jury has the right to remove penalty points if missing order of flight was due to conditions outside the competitor's control. This would be determined at a Contest Jury hearing convened for the purpose of reviewing a protest over any such penalty points imposed.

4.9.5

A fire extinguisher must be readily available on the starting line.

4.10

## **OFFICIAL WIND DIRECTION, DIRECTION OF FLIGHT**

4.10.1

The Official Wind Direction, in relation to the judges (i.e., right to left or left to right), will be determined by the Chief Judge. In turn, the Official Wind Direction determines whether Form B or C will be used for judging the flight. If the Official Wind Direction must be changed during the flight program, then a fifteen (15) minute notice must be given to all remaining competitors.



## **Contest Operation Procedures**

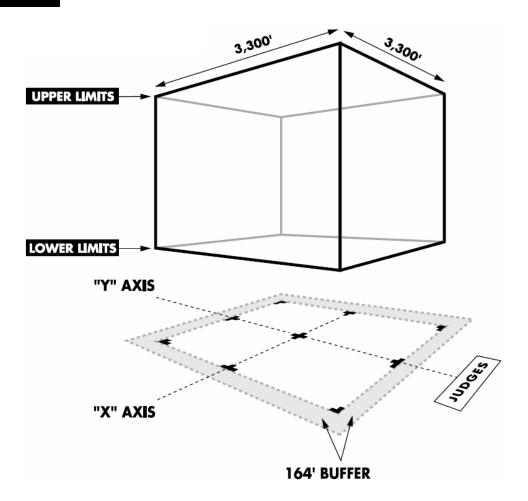
## 4.10.2

Competitors will note on their Free Program Forms B and C the direction in which they intend to start the sequence in relation to the officially briefed wind direction.

## 4.11 AEROBATIC BOX

The flight program will be flown within a clearly marked area of 1,000 meters (approximately 3,300 feet) square whose central point will be the intersection of the main (X) and secondary (Y) axes. The Judges will be located between 150 meters (approximately 500 feet) and 250 meters (approximately 800 feet) from the edge of the box on an extension of the Y axis. The FAA Deadline normally will be a minimum of 500 feet from the boundary of the box, but the exact location is specified in the special provisions of the waiver. Boundary Judges are stationed such that there is a 50 meter (164 feet) buffer zone before boundary infringement penalties are noted. The Aerobatic Box in all sanctioned contests will be over or adjacent to a suitable landing area.

#### Fig 4.11.1





#### **Contest Operation Procedures**

## 4.12

#### SIGNALING FOR INTERRUPTION AND RESUMPTION OF PROGRAM

### 4.12.1

Program interruption is defined as:

- (a) Correcting a heading deviation of 90 degrees or more between figures. (See 7.2.1)
- (b) Regaining height, in the case of altitude difficulties.
- (c) Adding a figure to a sequence to correct a heading or attitude. (Example: the addition of a roll from inverted to upright to correct the attitude for the next and subsequent figures.)

## 4.12.2

Competitors who decide to interrupt their programs should rock their wings distinctly.

## 4.12.3

- a) The competitor will signal intent to resume the program with distinct wing rocks (flown in accordance with 4.18.1b), and must restart the program with the figure immediately preceding the point of interruption, the figure in progress at the time of interruption, or the figure immediately following the point of interruption.
- b) If the program is resumed at any point other than described in paragraph (a), above, one additional Program Interruption penalty shall be assessed.
- c) Failure to perform the wing rocks (except in the case of a Chief Judge ordered program interruption), or performing wing rocks not in accordance with 4.18.1(b), will incur one additional Program Interruption penalty.

#### 4.12.4

Judges will resume grading with the first full figure following the original point of interruption.

## 4.12.5

The Chief Judge, or the Assistant Chief Judge, will record each interruption and assess the proper penalty.

## 4.12.6



A glider pilot will receive a zero score for that flight if he or she gains altitude through intentional thermaling during an interruption.



### **Contest Operation Procedures**

4.13

## INFRINGEMENT OF THE FAA DEADLINE

4.13.1

Safety of the spectators is the primary consideration in establishing the FAA Deadline. It is established by the special provisions of the waiver, if applicable. The Deadline will be designated by the FAA in accordance with these special provisions.

## 4.13.2

Any figure or portion of a figure flown across the Deadline will cause that figure to be given a zero. Applicable boundary infringements will also be applied. All of these penalties are recorded and applied at the Chief Judge's Station.

## 4.14

## **HEIGHT LIMITATIONS**

POWER HEIGHT LIMITATIONS			
CATEGORY	UPPER LIMITS	LOWER LIMITS	
Primary	3,500' AGL	1,500' AGL	
Sportsman	3,500' AGL	1,500' AGL	
Intermediate	3,500' AGL	1,200' AGL	
Advanced	3,500' AGL	800' AGL	
Unlimited	3,280' AGL	328' AGL	

GLIDER HEIGHT LIMITATIONS			
CATEGORY	UPPER LIMITS	LOWER LIMITS	
Sportsman	4,000' AGL	1,500' AGL	
Intermediate	4,000' AGL	1,200' AGL	
Unlimited	4,000' AGL	600' AGL	





## **Contest Operation Procedures**

4.15

## PENALTIES FOR INFRINGEMENT OF ALTITUDE LIMITS, BOUNDARIES, AND INTERRUPTIONS

PENALTIES – POWER  Table 4.15.1						
CATEGORY Primary Sportsman Intermediate Advanced Unlim						
BOUNDARY INFRINGEMENT	N/A	5	10	20	30	
PROGRAM INTERRUPTION	5	5	15	50	90	
LOW ALTITUDE INFRINGEMENT 1-200' Low (0-164' Low - Unlimited)	"0" Entire Program	"0" Entire Program	60 Points Each Figure	100 Points Each Figure	150 Points Each Figure	
LOW ALTITUDE INFRINGEMENT More than 200' Low (More than 164' Low Unlimited)	"0" Entire Program	"0" Entire Program	"0" Entire Program	"0" Entire Program	"0" Entire Program	
HIGH ALTITUDE INFRINGEMENT	5	5	10	20	30	



PENALTIES – GLIDER Table 4.15.2					
CATEGORY Sportsman Intermediate Unlimited					
BOUNDARY INFRINGEMENT	5	10	20		
PROGRAM INTERRUPTION	5	15	70		
LOW ALTITUDE INFRINGEMENT 1-200' Low	"0" Entire Program	60 Points Each Figure	100 Points Each Figure		
(0-164' Low - Unlimited)	3		3		
LOW ALTITUDE INFRINGEMENT More than 200' Low	"O" Entire	"0" Entire	"O" Entire		
(More than 164' Low Unlimited)	Program	Program	Program		

## 4.15.1

The Primary category is not subject to boundary infringements; however, any part of the sequence flown under 1,500 feet will result in a zero for the entire flight.



#### **Contest Operation Procedures**

## 4.15.2

In order for penalties to be assessed, infringements of altitude limits must be observed by a majority of the Judges. Judges must clearly indicate on Form A the individual figure(s) in which the infringement occurred and the extent of any low altitude infringements, i.e., 1-200 feet low (referred to as a "low" call) or more than 200 feet low (referred to as a "low-low" call).



## 4.15.3

Each boundary infringement will be reported via radio to the Chief Judge's Station and recorded by the Boundary Judge as it occurs.

- (a) A boundary infringement is considered to have occurred if the entire aircraft is seen outside of the sighting device. Only one boundary infringement penalty will be assessed per figure.
- (b) Each figure flown outside the box will incur a boundary infringement penalty.

#### 4.16

#### **HOT BOX SIGNALS - PANELS AND RADIO**

## 4.16.1

It is mandatory that positive control of the Aerobatic Box be maintained at all times. Positive control means not only providing clearance to enter the box, but also ensuring that primary and secondary methods exist to initiate an emergency recall of a pilot already occupying the box.

Two-way radio communication shall be the primary means of controlling the Aerobatic Box and issuing a recall order.

## 4.16.2

All competitors must be able to receive and transmit VHF radio messages on a pre-briefed frequency. Total or partial radio failure will be handled in accordance with 4.16.3 and 4.16.4, below.

## 4.16.3

Contest officials may elect to use radio as the sole means of controlling entry into the Aerobatic Box. In this case, the contest briefing will make clear that radio failure, transmit or receive, prior to box entry requires the competitor to remain outside the Aerobatic Box and land as soon as practicable. Any radio problem will be handled in accordance with section 4.20, Mechanical Defects. The Technical Committee will determine if the radio failure was beyond the competitor's control and authorize a reflight if the radio can be repaired.

### 4.16.4

Hot Box panels may be used in conjunction with radio if contest officials desire an alternate form of controlling entry into the Aerobatic Box in the case of total or partial radio failure. (However, it is highly recommended that no aircraft be allowed in the box without at least a receive capability.)

CHAPTER 4 4.11 REV. 16.0 1/05

#### IAC OFFICIAL CONTEST RULES

#### **Contest Operation Procedures**

## 4.16.5

If Hot Box panels are used as an alternate means of controlling entry into the Aerobatic Box, the following procedures are used:

- (a) Pilots will be specifically briefed as to what to expect and how to respond should they encounter radio failure after becoming airborne.
- (b) Whenever the Aerobatic Box is occupied or the Judges are not ready, the Hot Box panels will remain "all orange".
- (c) When the Aerobatic Box is empty and judges ready, the Chief Judge will order the Hot Box panels changed to "all white."
- (d) The competitor will acknowledge the clearance to enter the box with a radio response (transmitter operational), or by distinctly rocking the wings (transmitter inoperable).
- (e) After the first figure is begun, the Chief Judge will instruct the panel operator to change the panels to "all orange."
- (f) Hot Box panels will remain "all orange" throughout the competitor's flight and until such time as the Judges are ready for the next competitor.
- (g) If the competitor takes an interruption during a sequence, the panels will remain "all orange". The competitor who took the interruption is cleared to re-enter the Aerobatic Box while the Hot Box panels are still "all orange".

## 4.17 OPTIONAL SAFETY CHECK MANEUVER

## 4.17.1

Competitors are authorized to perform an optional horizontal two-point roll from upright with a reasonable hesitation at inverted to check safety belts and inverted oil and fuel systems.

## 4.17.2



This optional horizontal two-point roll is the only approved safety check maneuver and must be performed at the location and time specified by the Chief Judge at the pilot's briefing. This does not apply to gliders.

## .18 SIGNALING START AND END OF A SEQUENCE

## 4.18.1

- (a) Each competitor is encouraged to signal readiness and intent to start a sequence by distinctly rocking the wing three (3) times immediately one after the other. However, no penalty shall be incurred if this signal is omitted.
- (b) The pilot may start and/or finish the wing rocks either inside or outside the aerobatic box and they may be performed on a horizontal, climbing or descending flight path. If the first figure following the wing rock begins in inverted flight, any wing rocks must be performed



## **Contest Operation Procedures**

in inverted flight. The competitor may change his flight attitude from normal to inverted only by a half roll prior to the first wing rock.

(c) Should any wing rock fail to follow the criteria of paragraph (b) above, a penalty equal to a Program Interruption for the category in question (See 4.15) shall be assessed.

## 4.18.2

The same signal, rocking the wings three (3) times, should be used to signal the completion of the program and intent to leave the Aerobatic Box. However, no penalty shall be incurred if this signal is omitted.

### 4.19

#### **RECALL SIGNALS**

#### 4.19.1

The radio operated by the Chief Judge will be the primary recall control and recall will be on the pre-briefed frequency.

## 4.19.2

Recall procedures shall be described at the pilot's briefing.

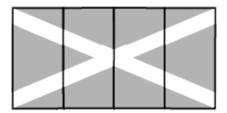
## 4.19.3

An alternate method of recall in case of radio failure shall be provided. Acceptable alternatives are: Hot Box panels or smoke bomb.

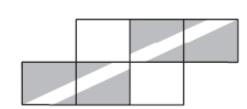
## 4.19.4

If Hot Box panels are in use, the panels are used as a recall system as shown below.

### NORMAL



## RECALL



## 4.19.5

If Hot Box panels are not in use, a smoke bomb (smoke color shall be briefed at the pilot's briefing) will be readily available to the Chief Judge for use as a recall signal.

#### IAC OFFICIAL CONTEST RULES

## **Contest Operation Procedures**

## 4.19.6

Competitors should note that recall is the most extreme safety action used in contest aerobatics and demands continuing alertness and immediate response from the competitors for preservation of life and aircraft. Recall, by whatever means, requires a break from the sequence, look around, return to airport and land. There are no exceptions.

#### 4.20

#### **MECHANICAL DEFECTS**

## 4.20.1

In the event of mechanical difficulties before the start of a flight, the competitor will notify the Starter and remain with the aircraft until an inspection by the Technical Committee is made.

In the event of a technical fault (including loose objects in the cockpit) occurring during a contest flight, the competitor will break off the flight, land, taxi to the designated sterile area (if able), and wait with their aircraft until the Starter or Technical Committee arrives.

The Chief Judge may permit the competitor to use another aircraft or the same aircraft if repair can be accomplished before the conclusion of the flight program then in progress.

## 4.20.2

If the Technical Committee is satisfied that the reason for abandoning the flight was due to a technical fault, the competitor will be allowed to repeat the sequence. This decision cannot be protested. The order of flight will be determined by the Chief Judge. However, the pilot who aborted will fly as soon as possible after the malfunction has been corrected. If the malfunction cannot be corrected by the completion of the flight program, the Chief Judge may allow the pilot to make up the lost flight by flying twice in the next competition program for that category.

Competitors must re-fly the sequence from the beginning, but judging and grading will commence with the figure in which the defect occurred. However, any program interruptions which occur in the re-flown sequence, whether before or after the first gradable figure, will be penalized in the normal manner.

### 4.20.3

If the Technical Committee finds no technical problem to justify discontinuing the flight, the competitor will be awarded an interruption penalty and allowed to finish the flight. If the program was interrupted during a figure, then the competitor will receive a zero for that figure.

Competitors must re-fly the sequence from the beginning, but judging and grading will commence with the first figure following the point where the sequence was aborted. Any program interruptions which occur in the re-flown sequence, whether before or after the first gradable figure, will be penalized in the normal manner.



#### **Contest Operation Procedures**

## 4.21

#### **METEOROLOGICAL CONDITIONS**

#### 4.21.1

The minimum weather conditions for aerobatic flight are regulated by the special provisions of the airspace waiver.

### 4.21.2

Weather conditions that allow power competitors to climb to 3,500 feet (4,000 feet in the case of gliders) while maintaining a minimum cloud clearance are the most desirable.



## 4.21.3

Flight will not be conducted if the wind speed exceeds 20 knots, except at the discretion of the Contest Jury.

#### 4.21.4

Flight will not be conducted in discernible precipitation, except at the discretion of the Contest Jury. The Aerobatic Box must be free of precipitation for glider flights.



### 4.21.5

If the conditions of 4.21.2 do not exist, the Contest Jury may, after calling for such advice as required, authorize programs to be flown with an optional break (an interruption where no interruption penalty is assessed). Such breaks allow competitors to climb and reposition, thereby enabling the contest to continue.

- (a) Competitors may not land between parts of the program during an optional break.
- (b) The Contest Jury will decide where the optional break is to occur for the Known and Unknown programs.
- (c) Each competitor will indicate on their Forms B and C, by means of a distinct and noticeable double line, the point at which they will exercise the optional break.
- (d) In the event weather conditions improve to meet requirements of 4.21.2, competitors may no longer take the optional break without penalty. Once the optional break is removed by the Contest Jury, a notice to that effect will be given to the remaining competitors a minimum of 10 minutes before flight.

#### 4.21.6

In the case of glider flight programs where the height of the cloud base is less than 4,000 feet AGL and more than 2,500 feet AGL, the Contest Jury may allow competitors to fly shortened compulsory programs. The figures to be graded will be announced at a briefing. A Free Program



CHAPTER 4 4.15 REV. 16.0 1/05

#### IAC OFFICIAL CONTEST RULES

#### **Contest Operation Procedures**

interrupted by low ceilings will be flown in two parts, with the break occurring at a point clearly indicated by the competitor on their Forms B and C.

4.22

#### **DETERIORATING WEATHER CONDITIONS**

4.22.1

A competitor may decide not to fly due to deteriorating meteorological conditions. The competitor may refuse at any time, including before takeoff as well as any time in flight.

## 4.22.2

In such cases, the competitor may hold on the ground, hold in the air, or land. In all circumstances, the competitor must immediately establish communications with the Chief Judge. If airborne, the competitor will communicate directly with the Chief Judge. If on the ground, the competitor will communicate with the Chief Judge via the Starter or other Official designated at the briefing.

#### 4.22.3

The Chief Judge will confer with the Judges who will decide whether to accept the competitor's reason for not flying or not completing the flight.

#### 4.22.4

- (a) If the judges accept the competitor's reasons for not flying or discontinuing a sequence in progress, and the competitor is on the ground, the competitor will be allowed to fly or refly the sequence without penalty. The Chief Judge will assign a starting position that allows the competitor to fly again as soon as practicable. The competitor must fly the sequence from the beginning, but grading will commence with the first figure not flown or completed. For example, if the competitor discontinued the sequence during the vertical portion of a hammerhead, the first graded figure in the reflight will be the hammerhead. However, any program interruptions which occur in the reflown sequence, whether before or after the first gradable figure, will be penalized in the normal manner.
- (b) If the judges accept the competitor's reasons for discontinuing the sequence and the competitor has elected to hold in the air, the competitor will be allowed to resume the sequence without penalty. In this case, the competitor may resume the sequence with either the first figure not flown or completed or the last figure completed before the interruption. In either case, grading will commence with the first figure not flown or completed (see example in paragraph (a) above).
- (c) If the judges do not accept the competitor's reasons for not flying or discontinuing the sequence, the competitor will be awarded an interruption penalty and allowed to complete the flight. This will be done in accordance with the rules of paragraph (a) or (b) above, depending upon whether the competitor is on the ground or in the air at the time of the judges' decision.



#### **Contest Operation Procedures**

## 4.22.5

If any Judge determines that the pilot can no longer be judged because of clouds (either the airplane being flown into or behind clouds), the Chief Judge will immediately notify the pilot by radio and request that a break occur. The pilot will re-enter the box and resume the flight as weather conditions permit. The grading of the figures will commence with the figure that could not be graded and the pilot will not be charged with an interruption.

## 4.23

#### PERSONNEL ON THE JUDGING LINE

## 4.23.1

The only personnel permitted on the judging line except by specific permission of the Chief Judge are: Contest Director, Chief Judge, Contest Jury, Judges, Assistant Judges, Recorders, Hot Box Panel Operators, Volunteer Coordinator, Starter, and Score Runners.

## 4.23.2

Any competitors in the category being judged who appear at the judging line, boundary judging positions or deadline judging position without the Chief Judge's permission will be disqualified from the contest.

#### 4.24

#### **TOW AND RELEASE PROCEDURES**

After clearance from the Starter, the towplane will tow the competitor to the altitude determined for that flight (no more than 4,500 feet AGL or less than 2,500 feet AGL). The towplane will then tow the glider perpendicular to the X axis (base leg) on the side of the box downwind from the official wind direction. If the glider pilot does not release on the first pass, the towplane will initiate a turn away from the box and, staying as close as possible to the box, re-entry on the base leg as before. The glider pilot must release before the end of the second pass when clearance to release had been given, unless given permission by the Chief Judge to remain on tow.



The pilot may reposition the glider after release and prior to beginning the flight program; however, intentional maneuvering to gain altitude through thermals will result in a zero score for that flight.

The towplane and glider pilots must monitor the frequency assigned by the Chief Judge at the daily pilot briefing and follow all directions issued by the Chief Judge during the approach to the box. Glider and towplane pilots shall use the appropriate air-to-air signals in the event of radio failure in either aircraft.

In the event of radio failure of either aircraft, or weather conditions that prevent the competitor from entering the box, the glider pilot will disconnect from the towplane and land. The glider pilot must promptly contact the Chief Judge regarding the reason for discontinuing the flight. The procedures of 4.20 (mechanical abort) or 4.22 (weather abort) will then be followed to determine if a reflight will be allowed.



INTENTIONALLY LEFT BLANK



**CHAPTER 5** 

**THE FLIGHT PROGRAMS** 

## **5.1**

## **COMPETITION FLIGHT PROGRAMS**

A complete contest will consist of the competition flights shown in Table 5.1.1 or Table 5.1.2, as appropriate.

POWER COMPETITION FLIGHT PROGRAMS  Table 5.1.1				
CATEGORY	KNOWN	FREE	UNKNOWN	
Primary	×			
Sportsman	X	(See 5.1.3)		
Intermediate	×	X	×	
Advanced	×	X	×	
Unlimited	X	,X	×	

GLIDER COMPETITION FLIGHT PROGRAMS  Table 5.1.2					
CATEGORY	KNOWN	KNOWN 2	FREE	UNKNOWN	UNKNOWN 2
Sportsman	*	7			
Intermediate	7		*	*	
Unlimited	*		*	*	*





## The Flight Programs

## **5.1.1**

For Unlimited, the 4-Minute Free Program may also be scheduled, but only for powered aircraft. This flight program's results will not be included in the scores that determine final standings. It will be treated as a separate trophy flight.

## 5.1.2

Category flight programs will be conducted in the following order: Known, Free or Unknown, and Unlimited Power 4-Minute Free (K,F,U,4 or K,U,F,4).

## **5.1.3**

Sportsman competitors have the option to repeat the Known compulsory in lieu of a Free program.

## 5.1.4

If Contest Directors desire, additional flight programs may be added to those programs listed in Table 5.1.1 and Table 5.1.2.

- (a) Additional flight programs contemplated will be included in the proposed supplementary rules submitted to the IAC Sanctions Director.
- (b) A second or third Primary flight, or a third Sportsman flight, may be scheduled without request for supplemental rules.
- (c) Should a third Sportsman flight be scheduled, the competitors must repeat their second flight program.

## 5.1.5

The final score will be the sum of all flight programs completed by the competitor, unless a contest is terminated due to weather, time, or any unforeseen reason.

### 5.1.6

For all categories, in the event of an incomplete contest because of weather or for any other reason, each category will be considered complete based on any flight programs finished in their entirety. All competitors in a category must be given an equal opportunity to fly a particular sequence or that flight program must be canceled and any scoring disregarded.

#### **5.1.7**



When there are both powered airplanes and gliders competing in the same contest, the mixing of flight programs shall be done in a manner permitting efficiency of operation without compromising safety. If there is an adequate number of towplanes to permit a continuous flow of gliders into the Aerobatic Box, then the glider flights in a given program should follow one another. If



#### The Flight Programs

there is not an adequate number of towplanes to permit continuous glider operations, then the Contest Director may schedule the order of flight to interleaf glider and powered aircraft, keeping the same set of Judges. The determination of the order of programs will be done by the Contest Director, giving equal consideration to both power and glider

0.0.

0.1.

Wingover

Quarter-Clover

competitors.

5.1.8

Use of the wingover will be allowed only in the Glider Sportsman and Glider Intermediate categories. It will be assigned a pseudo Catalogue number of 0.0. and a K-Factor of 8. It will be judged according to criteria stated in Chapter 8. The symbol is drawn at right.



Use of the Quarter-Clover will be allowed only in the Sportsman (Power and Glider) and Glider Intermediate categories. It will be assigned a pseudo-Catalogue number of Family 0.1 (rolling on the ascending half loop) with a K-Factor of 16, or Family 0.2 (rolling on the descending half loop) with a K-Factor of 13. It will be judged according to criteria stated in Chapter 8. The symbol for the Family 0.1 Quarter-Clover is drawn at right.

#### **5.2 QUALIFICATION FLIGHTS**

5.2.1

The first Known compulsory in each category is a qualification flight. If a majority of the Judges in that category votes that a competitor has demonstrated an inability to safely control the aircraft, the competitor will be disqualified from that category.

## 5.2.2

In addition, competitors who do not complete 75% of the figures (by either not flying the figure or receiving a grade of zero for a figure flown) in their Known compulsory will be disqualified from that category. This does not mean that competitors who receive zeros for figures flown in the wrong direction will be disqualified solely for this error.

#### 5.3 THE KNOWN COMPULSORY FLIGHT

Known compulsories for powered aircraft are sequences of figures and figure combinations taken from the FAI Aerobatic Catalogue. Glider aerobatic sequences are composed of figures and figure combinations taken from the FAI Catalogue of Glider Aerobatic Figures (GAF). It is important to note that the GAF often assigns different K-Factors from those in the FAI Aerobatic Catalogue. Not all figures in the FAI Aerobatic Catalogue are in the GAF.









## The Flight Programs

## 5.3.1

### **Direction of Flight**

Known compulsory programs will always begin with the first figure flown in the official direction of flight, as determined by the Chief Judge for the category.

## 5.3.2

#### **Primary**

The Primary sequence is depicted in Appendix 1 and does not change year-to-year.

#### 5.3.3

#### Sportsman and Intermediate Knowns



Known compulsories for IAC Sportsman Power and Glider, and Intermediate Power and Glider, are selected from those proposed or from a bank of Known sequences previously used. The IAC Board of Directors approves these Known sequences prior to each contest season.

## 5.3.4

#### **Advanced and Unlimited Knowns**



Each year the FAI International Aerobatics Commission (CIVA) selects compulsory sequences for the Advanced and Unlimited Power and the Glider Unlimited categories from proposals made by their member nations, including the USA. These sequences will normally be adopted for use in IAC sanctioned competitions if they are determined to be suitable by the IAC Board of Directors or its duly elected Executive committee.

## 5.3.5

Competitors may elect to drop any figure or group of figures from the Known compulsory as long as they fly at least 75% of those programmed. However, sequence and direction must be maintained.

- (a) Competitors must indicate figures planned to be omitted on their Form A.
- (b) Competitors will be graded zero on these omitted figures.

## 5.4

#### THE FREE PROGRAM

The Free program is the personal expression of each competitor. The pilot designs the Free program using figures from the *FAI Aerobatic Catalogue* in accordance with Chapter 6 of this manual.

#### **5.4.1**

#### **Direction of Flight**

Competitors may design their Free program to start upwind or downwind on the X-axis or on the Y-axis. It is recommended that a downwind X-axis or Y-axis entry be noted on Forms B and C. (See 6.13.4)

#### IAC OFFICIAL CONTEST RULES

#### The Flight Programs

## 5.5

#### THE UNKNOWN COMPUSLORY PROGRAM

#### 5.5.1

IAC Headquarters will provide Unknown compulsory programs to each Contest Director for each category scheduled to be flown.

## 5.5.2

The figures utilized in the design of the Unknowns will be chosen from Appendix 3 for Power and Appendix 4 for Gliders of this manual. No other figures are allowed. For all Unknowns:

- (a) There will not be more than 1 snap roll (Family 9.9/9.10) per figure.
- (b) Maximum of 1 figure allowed from Family 7.23-7.30 (horizontal 8's).
- (c) Maximum of 1 figure allowed from Family 9.11/9.12 (spins).

## 5.5.3

The start of an Unknown program can be upwind or downwind on the X-axis or the start can be on the Y-axis. A downwind X-axis or Y-axis entry should be noted on Forms B and C. (See 6.13.4)

#### 5.5.4

The Unknown sequences will be made available to the competitors by the Contest Director no later than eighteen (18) hours prior to the time the program is scheduled to be flown. Practice of these sequences is prohibited.

#### 5.5.5

Unknown sequences properly constructed of figures defined in Appendix 3 or 4, as appropriate, and meeting the requirements of Section 5.5, may only be protested for reasons of flight safety. If a sequence is not properly constructed, or is shown by protest to be dangerous, the Contest Jury shall redesign the sequence with minimal changes to the original figure selection as is necessary to remove the construction defect or flight safety concern.

#### 5.5.6

### **Unlimited Unknowns**

#### **Unlimited Power:**

The Unlimited Power Unknown must have no less than ten (10) nor more than fourteen (14) figures. The maximum K-factor shall not exceed 400. In the selection of figures for the Unlimited Power Unknown, the following limits apply:

- (a) Maximum of 6 snap rolls, only 4 of which may be from the same family (9.9 or 9.10).
- (b) A minimum of one snap roll must be a vertical climbing maneuver (9.9.1, 9.9.6, 9.10.1, or 9.10.6).





### The Flight Programs

#### **Unlimited Glider:**



The Unlimited Glider Unknown must have no less than seven (7) nor more than ten (10) figures. The maximum K-factor shall not exceed 190. No single figure combination may exceed 35K.

## 5.5.7

#### **Advanced Unknowns**

The Advanced Power Unknown must have no less than ten (10) nor more than fourteen (14) figures. The maximum K-factor shall not exceed 275. In the selection of figures for the Advanced Unknown, a minimum of 2, and a maximum of 4 snap rolls are allowed from Family 9.9.

## 5.5.8

## **Intermediate Unknowns**

#### **Intermediate Power:**

The Intermediate Power Unknown must have no less than six (6) nor more than twelve (12) figures, totaling no more than 150K.

## ¥

#### Intermediate Glider:

The Intermediate Glider Unknown must have no less than six (6) nor more than nine (9) figures, totaling no more than 110K.

## 5.6

#### THE UNLIMITED POWER 4-MINUTE FREE PROGRAM TROHPY EVENT

## 5.6.1

The contest Director may schedule this special trophy event for Unlimited Power category competitors who have completed the scheduled Unlimited competition flights.

## 5.6.2

The selection of figures or figure combinations for this program need not be made with reference to the *FAI Aerobatic Catalogue*; there will be no limitation on the number of figures or difficulty coefficients.

## 5.6.3

There will be no submission of forms containing the sequence of figures to the Contest Director.

## 5.6.4

Smoke systems and music may be used at the option of each individual pilot.

#### IAC OFFICIAL CONTEST RULES

## The Flight Programs

## 5.6.5

The start and finish of the Unlimited Power 4-Minute Free Program may be in normal or inverted flight on a horizontal, ascending or descending path, which must not deviate from the horizontal by more than 45 degrees. Failure to follow these start/finish criteria will result in a penalty ("Improper Wing Dips") of 150 points. Competitors may begin or finish their program at any height between 328 and 3,280 feet above ground level.

## 5.6.6

Boundary infringement penalties will not be applied to this program. Altitude limitations will be enforced. FAA Deadline infringements will be penalized: each excursion across the Deadline will incur a penalty of 300 points.

#### 5.6.7

The total K-Factor for this program will be 400. This program will be graded by each Judge under three performance categories:

	Total K	400
(c)	Positioning	K = 80
(b)	Artistic Impression	K = 160
(a)	Technical Merit	K = 160

#### 5.6.8

Each objective within a major performance area is assigned a K-Factor as shown below. A mark of 10 to 0 (zero), in increments of 0.5, will be given for each objective according to the following criteria:

#### **Technical Merit (160K):**

The Technical Merit of a flight shall be judged according to four objectives:

(1) Complete Use of the Flight Envelope - 40K

The pilot is expected to make full use of the flight envelope of the aircraft. This means flying at the full range of air speeds and accelerations permitted. Program time should be divided between high and low speeds, high and low G maneuvers, and both positively and negatively G loaded flight segments. The flight should include the demonstration of controlled flight beyond the stall boundary by use of autorotation or other high angle of attack maneuvers. The judge will deduct points if any of these areas are noticeably under-utilized.

(2) Exploitation of Aerodynamic and Gyroscopic Forces - 40K

The pilot is expected to show movement of the aircraft about all axes using both conventional aerodynamic controls and propeller-generated gyroscopic forces. Higher

#### IAC OFFICIAL CONTEST RULES

#### The Flight Programs

marks will be given to pilots able to make use of all these effects through a wide range of aircraft attitudes and flight paths. Repeated use of any such forces in the same or similar attitudes should result in lower scores.

(3) Execution of Individual Maneuver Elements - 40K

It should be clear that the maneuvers flown were, in fact, intended and fully under the pilot's control. Higher marks will be given for this objective when individual maneuver elements are started and finished on obviously precise headings and in well-defined attitudes. When, for example, gyroscopic maneuvers are allowed to decay into imprecise, poorly defined autorotation, marks should be deducted for poor execution. Marks should also be deducted if it appears that the pilot has relinquished control of the aircraft at any time.

(4) Wide Variety of Figures Flown on Different Axes and Flight Paths - 40K

Many different figures should be completed in the time available. These should include maneuver elements of many different kinds and should use many different flight paths and axes. Lower marks should be given to a pilot who used only one or two principal axes of flight. However, the use of additional axes within the performance zone must be clear and precise, not giving the appearance of being used by chance. Marks should also be deducted if any particular maneuver element is over-used or continues for an excessive period of time. For example, higher marks would be given in the event of a two-turn flat spin followed by something else, than to a multi-turn spin that simply took up more time.

#### **Artistic Impression (160K):**

The Artistic Impression of a flight shall be judged according to four objectives:

(1) The Pleasing and Continuous Flow of Figures - 40K

In a precisely flown sequence, the completion of a figure will be well described when movement about an axis ceases and a particular attitude is briefly held. The start of the next figure or maneuver should then begin without any prolonged period of inactivity caused by the need to reposition the aircraft or reorient the pilot. Marks will be deducted for any obvious period of level flight, or inactivity, required between figures.

(2) Contrasting Periods of Dynamic and Graceful Maneuvers - 40K

In a musical symphony, the listener's mood may be changed by contrasting fast and slow movements. Similarly, in a 4-Minute Free Program, the judge should be treated to a flight that causes different reactions. While some maneuvers involve very high speeds, sudden attitude changes and rapid rotations, others involve slower speeds or more gentle transitions. Higher marks will be given to a pilot who finds time in his program for showing such differences of mood and pace. Marks should be deducted in this category for a flight that shows no such distinctions.

(3) Presenting Individual Figures in Their Best Orientation - 40K

Figures can give different impressions when seen from different viewpoints. For example, a climbing inverted flat spin looks most impressive when the top surface of the aircraft can be seen. A loop flown in a plane inclined at 45 degrees to the vertical

# INTERNATIONAL AEROBATIC CLUB

### IAC OFFICIAL CONTEST RULES

### The Flight Programs

is best appreciated when it is flown on the Y-axis. Marks should therefore be deducted if the judge is not shown a figure in its best orientation.

(4) Placing Individual Figures in Their Optimum Position - 40K

Each figure has an optimum position from which it is best viewed. For example, a loop flown overhead does not give the same pleasing geometry as one flown further distant. Similarly, a figure flown near the upper height limit will cause discomfort when flown at the near edge of the performance zone; a low-level horizontal figure is better seen from close by than far away. Higher marks will therefore be given when individual figures are optimally placed, while judges should deduct marks when it appears that a figure is not well positioned.

### Positioning (80K):

Positioning of a flight shall be judged according to two objectives:

(1) Symmetry - 40K

Highest marks will be given when the sequence as a whole is balanced evenly to the left and right of the judges' direct line of vision towards the center of the performance zone. Marks should be deducted if, by design or by the influence of the wind, a pilot's program is noticeably biased to left or right. The greater the degree of asymmetry, the greater should be the deduction.

(2) The Performance Zone - 40K

Even though a flight might be symmetrical, it may also be spread too far to either side, so that some maneuver elements are flown outside the performance zone. Figures may also be flown on the direct line of vision but very distant. Any part of the flight that is flown so far away that it appears to be outside the zone should be penalized at a rate of 0.5 of a mark for each apparent excursion.

### 5.6.9

For the performance of the program, the time limit will be between 3 minutes 30 seconds and 4 minutes. Any deviation from this limit will incur penalties at the rate of 10 points for each second or fractional part of second over or under the limit.

Examples:

A total time of 3 minutes 29.5 seconds would receive 10 penalty points.

A total time of 4 minutes 1.3 seconds would receive 20 penalty points.

### 5.6.10

The competitor must signal the start and finish of this program by distinctly dipping a wing more than 45 degrees three (3) times, one after the other. Failure to properly signal the start and/or finish of the program as noted above will result in a penalty of 150 points for each signaling error. These penalties will be in addition to any time penalties incurred. If the competitor fails to signal the finish of the program, the time at which the program is ended will be determined by the Chief Judge, assisted by the Time Keepers.



### The Flight Programs

# 5.6.11

For timing purposes, the program is deemed to start on the return to wings level after the third wing dip; and is deemed to finish on the return to wings level after the first of the final three (3) wing dips. Timing and the assessment of any penalty points is done at the Chief Judge's station.

5.7

### THE PRIMARY CATEGORY

### 5.7.1

The Primary category is designed as both the entry level into aerobatic competition and as a place for pilots with low performance aircraft, or aircraft with certain restrictions, to successfully compete. Primary competitors may fly only the depicted sequence (See *Appendix 1*), although the sequence may be flown more than once at the discretion of the Contest Director.

5.7.2

There will be no boundary infringement penalties assessed for this category.

### 5.7.3

The Primary sequence consists of five (5) figures to be flown in the order shown in Appendix 1. Breaks in the sequence will be penalized by five (5) points each unless subject to other rules relating to free breaks for weather or mechanical problems. The flights will be flown in the official direction of flight as set by the Chief Judge.

The figures are: one-turn spin (1.6.3 + 9.11.1.4); loop (7.5.1); 180-degree turn (2.2.1); slow roll (1.1.1 + 9.1.3.4); and 90-degree turn (2.2.3). This sequence is depicted symbolically in Appendix 1.

### 5.7.4

Although no boundary infringements are assessed in the Primary category, for the best Presentation grade the competitor should place all figures within the limits of the aerobatic box. (See 8.6)



# The Flight Programs

# 5.8

# **PRESENTATION COEFFICIENTS**

Category Presentation coefficients for Power programs are as follows:

Primary 3 K
Sportsman 6 K
Intermediate 8 K
Advanced 12 K

Unlimited 20 K (Known and Unknown)

26 K (Free)

Category Presentation coefficients for Glider programs are as follows:

Sportsman 15 K Intermediate 15 K

Unlimited 20 K (Known and Unknown)

35 K (Free)





INTENTIONALLY LEFT BLANK



**CHAPTER 6** 

### FREE PROGRAM - DESIGN LIMITS AND DOCUMENTATION

# 6.1

### FREE PROGRAMS - GENERAL

The Free Program affords each competitor the opportunity to express his or her personal skills in the design of a sequence as well as demonstrating piloting ability.

# 6.2

# **FIGURES AND K-FACTOR LIMITS**

POWER FIGURE AND K LIMITS  Table 6.2.1				
FREE CATEGORY	MAX # OF FIGURES	MAXIMUM FIGURE K	PRESENTATION K-FACTOR	MAXIMUM PROGRAM K
Sportsman	No Limit	Same K as current Known	6	Same as current Known
Intermediate	15	190	8	198
Advanced	15	300	12	312
Unlimited	15	420	26	446

GLIDER FIGURE AND K LIMITS  Table 6.2.1				
FREE CATEGORY	MAX # OF FIGURES	MAXIMUM FIGURE K	PRESENTATION K-FACTOR	MAXIMUM PROGRAM K
Intermediate	No Limit	140	15	155
Unlimited	13	220	35	255



Free programs are limited to the maximum number of figures and maximum total Figure K-Factor as shown in Tables 6.2.1 and 6.2.2. The Maximum Figure K is the sum only of figures depicted on the Form B/C and does not include the Presentation K-Factor.

To achieve the maximum allowable K-Factor without compromising a desired Free Program, competitors may, at their option, use a floating point in the construction of their Free Programs. The floating point is equal to 1 K-Factor and is allocated to the highest K-Factor figure in the Free Program by writing the initials "F.P." in the "Catalogue No." column on Form A.

The total K-Factor for that figure will then be reduced by 1. On Form A, the original figure coefficient will be given as well as the reduced value. After exercising the right to use the floating

CHAPTER 6 6.1 REV. 16.0 1/05



### Free Program - Design Limits and Documentation

point, competitors cannot delete the floating point without revising and re-certifying their Free Program.



### 6.2.1

The total K-factor for Glider Intermediate shall not exceed 140. The sum of the normal coefficients may be as large as 143, but will be reduced to 140 by removing one point from the highest coefficient figures, starting with the highest K-value figure and then each figure in decreasing K-value order until the maximum total of 140K is achieved. On Form A, the original figure coefficient will be given as well as the reduced value for each figure affected.

The total K-factor for Glider Unlimited shall not exceed 220. The sum of the normal coefficients may be as large as 223, but will be reduced to 220 by removing one point from the highest coefficient figures, starting with the highest K-value figure and then each figure in decreasing K-value order until the maximum total of 220K is achieved. On Form A, the original figure coefficient will be given as well as the reduced value for each figure affected.

### 6.2.2

For the Unlimited power Free Program only, for each figure less than ten (10) that goes to make up a total sequence, a bonus score will be added to the total score before penalties. Bonus points will be calculated using the percentages in Table 6.2.3 and added to the competitor's final score automatically by the computer scoring system.

UNLIMITED POWER FREE PROGRAM BONUS POINTS  Table 6.2.3				
# OF FIGURES	9	8	7	6
BONUS PTS. %	3	6.5	10.5	15

# 6.2.3

For the Unlimited glider Free Program only, for each figure less than thirteen (13), but not less than ten (10), which goes to make up the total sequence, a bonus score will be added to the total score before penalties. Bonus points will be calculated using the percentages in Table 6.2.4 and added to the competitor's final score automatically by the computer scoring system.



UNLIMITED GLIDER FREE PROGRAM BONUS POINTS  Table 6.2.4			
# OF FIGURES	12	11	10
BONUS PTS. %	1.5	3.5	6.5



# Free Program - Design Limits and Documentation



### **VERSATILITY**

6.3.1

# **Glider**



### Intermediate

Each Free program must include at least one *GAF* figure from: Family 2 (Turns); Family 5 (Hammerheads); Family 7 (Loops); Family 9.1 (Slow Rolls); and Family 9.11 (Upright Spins).

### **Unlimited**

Each Free program will contain at least one (1) figure from these GAF families:

Rolling Turn (at least one roll)	2.3 thru 2.20
Hammerhead	Family 5
Tailslide	Family 6
Loops and Eights	Family 7
Combination of Lines, Angles, and Loops	Family 8
Slow roll (at least 1/2 roll)	9.1
Super slow roll	9.13
Hesitation roll	9.2 thru 9.8
Inside snap roll	9.9
Outside snap roll	9.10
Spin element (only one figure allowed)	9.11 thru 9/12

# 6.3.2 **Power**

Each Free program will contain at least one (1) figure from these FAI Catalogue families:

# **Sportsman**

Loop and Eights	7.1 thru 7.10
Combination of Lines, Angles and Loops	Family 8
Roll (Slow or Hesitation)	9.1 thru 9.8
Spin	9.11 thru 9.12

### Intermediate

Hammerhead	Family 5
Loop and Eights	7.1 thru 7.10
Combination of Lines, Angles and Loops	Family 8
Roll (Slow or Hesitation)	9.1 thru 9.8
Roll (Snap)	9.9 thru 9.10
Spin	9.11 thru 9.12

CHAPTER 6 6.3 REV. 16.0 1/05

# INTERNATIONAL AEROBATIC CLUB

### IAC OFFICIAL CONTEST RULES

# Free Program - Design Limits and Documentation

### **Advanced**

Rolling Turn 2.3 thru 2.20
Hammerhead Family 5
Loop and Eights 7.1 thru 7.10
Combination of Lines, Angles and Loops Family 8
Roll (at least one figure from each) 9.1 thru 9.8
Roll (Snap) 9.9 thru 9.10
Spin (only one figure allowed) 9.11 thru 9.12

### Unlimited

Lines and Angles Family 1

Rolling Turn 2.5 thru 2.15 or 2.17 thru 2.20

Hammerhead (maximum of three) Family 5
Tailslide Family 6
Loops and Eights Family 7

Combination of Lines, Angles and Loops (minimum of one Family 8 and a maximum

of four 8.1 thru 8.4 figures) Family 8

Spin (only one figure allowed) 9.11 thru 9.12

For Unlimited, at least two positive (9.9) and two negative (9.10) snap rolls must be included. At least one figure must contain opposite rolls. There are no other Family 9.1 - 9.8 figures required.

# 6.4 START AND FINISH ATTITUDES

The start and finish of the Free Program will be carried out in horizontal level flight, either upright or inverted, parallel to the X or Y axis.



In the case of the Glider Intermediate Free Program, the flight must begin and end in level upright flight, while the Glider Unlimited Free Program may start in upright or inverted flight but must end in upright flight.

Competitors may design their Free program to start upwind or downwind on the X-axis or on the Y-axis. It is recommended that a downwind X-axis or Y-axis entry be noted on Forms B and C. (See 6.13.4)

# 6.5 ALLOWABLE FIGURES

Any figure identified in the *FAI Aerobatic Catalogue* may be selected to compose the Free Power program. In addition, the Quarter-Clover (See 5.1.9) may be used in power Sportsman Free programs. Figures 1.1.1 thru 1.1.4 can only be used with Family 9 rolls added.



### Free Program - Design Limits and Documentation

Any figure identified in the *FAI Catalogue for Glider Aerobatic Figures* (GAF) may be selected to compose the Free Glider program. In addition, the Wingover (See 5.1.8) and Quarter-Clover (See 5.1.9) may be used in Intermediate Glider Free Programs only. Figures 1.1.1 thru 1.1.4. can only be used with Family 9 rolls added.



# 6.6

### FIGURE DOCUMENTATION

Each figure selected must be listed on Form A, showing the *FAI Aerobatic Catalogue* number, the correct K-Factor and the correct symbol, whether it is used singly or in combination.

# 6.7 DEFINITIVE CRITERION

The FAI Aerobatic Catalogue number shown on Form A is the definitive criterion in the event any errors are made in drawings of symbols on Forms B or C. The catalogue number will also be used to prescribe proper K-Factors. There are two exceptions to this:

- (1) The determination of whether rolls that are not linked are flown in the same direction or opposite direction. For these figures, the appropriate B or C form (based on direction of flight) is used.
- (2) When the flight is in progress, the drawing held by the judges for scoring purposes (Form B or C) shall be the definitive criterion for the proper figure and direction to be flown. (See 7.3.1(c))

# 6.8 REPETITION

Repetition of any *FAI Aerobatic Catalogue* number is not permitted, except that Sportsman and Intermediate may use 1.1.1. thru 1.1.4. without limit.

Intermediate Gliders may repeat basic figures if they are used in combination with different rolls. For example, it would be legal to include both an 8.42.1. + 9.1.4.2. and an 8.42.1. + 9.4.4.2. in the same Glider Intermediate Free program.

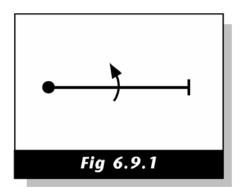
Repetition in Unlimited Glider Free programs is not permitted, except for Families 1.1.x. and 9.1.x.x.



# 6.9

### **TOTAL K-FACTOR OF A COMBINATION FIGURE**

To calculate the total K-Factor of a combination figure, simply add the K's of its components. For example, to construct a horizontal slow roll from upright to upright:



1.1.1. 
$$K = 2$$
  
+ 9.1.3.4.  $K = 8$   
Total K-Factor

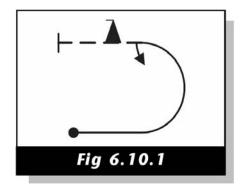


### Free Program - Design Limits and Documentation

# 6.10

### **CORRECT SNAP ROLL ATTITUDE**

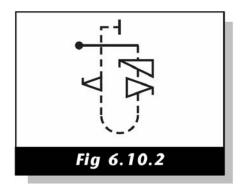
The correct catalogue number for the snap roll to be added to a figure is determined by the loading (positive or negative) on the aircraft at the point on the figure where the snap roll is initiated. (Fig 6.10.1)



7.1.1. 
$$K = 6$$
  
+ 9.1.3.2.  $K = 4$   
+ 9.10.8.2.\*  $K = 15$   
Total K-Factor 25

\*Not a 9.10.3.2. K = 13

There is only one exception to this rule: When the angle-of-attack is zero. The angle-of-attack is considered to be zero if any one of four events occurs: 1) after a vertical aileron roll or snap roll; or 2) in the downline after a hammerhead; or 3) after a tailslide; or 4) in the downline after a spin element. In any of these cases, the lower of the two possible K-Factors and the associated FAI Aerobatic Catalogue number must be used. (Fig 6.10.2)



NOTE: full inside Snap Roll uses lower K-Factor of 9.9.5.4. (K=11) rather than 9.9.10.4 (K=13), because the angle of attack following the spin element is defined as zero.

# 6.11

### **CONSTRUCTION OF FIGURES AND K-FACTORS**

The method of constructing figures and calculating difficulty coefficients is described in the FAI Aerobatic Catalogue as currently amended by the FAI International Aerobatics Commission (CIVA). In addition, "Special Bulletins" issued by IAC to further explain the use of the catalog will be considered regulatory.



# Free Program - Design Limits and Documentation

# 6.12

### **FORM A - THE COMPETITOR'S SCORESHEET**

(See Appendix 7 for an example)

# 6.12.1

Competitors will present their Free Programs to the Registrar on current forms, as published by IAC, in the quantity required by the Contest Director.

# 6.12.2

Each component *FAI Aerobatic Catalogue* number, each component K-Factor, and figure symbols must be clearly legible on Form A.

# 6.12.3

A total K-Factor, derived by addition of the K-Factors for each figure, must be on Form A.

# 6.12.4

Presentation K-Factor for the category must be shown on Form A. (See 5.8)

# 6.12.5

It is the competitor's responsibility to have his or her three (3) Free Program Forms checked, signed, and dated by a current Judge prior to a contest. Competitors arriving without Forms A, B, and C being certified in accordance with these rules may be refused entry. Such certification does not relieve the competitor of the final responsibility for the legality and legibility of the forms. A competitor cannot sign off his or her own Free Program.

### 6.12.6

If the legality of a Free Program is questioned by another competitor in the same category or a Judge, the matter may be put before the Contest Jury by filing a protest.

# 6.12.7

If a protest is lodged regarding the validity of a Free Program, the Contest Jury shall apply the Judges Checklist for Free Programs (See 6.14) to the program in question. If problems are found, penalties shall be assessed as specified in the applicable subpart(s) of 6.14.1.

# 6.12.8

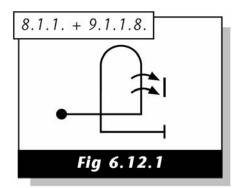
The symbols drawn on the Form A should be those from the FAI Aerobatic Catalogue with only such changes as are necessary to show opposite directions of rolls and direction of turns.



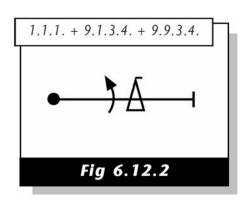
# Free Program - Design Limits and Documentation

# 6.12.9

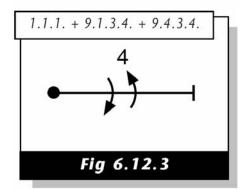
The character and composition of basic figures must not be changed when combining other figures with them. The direction of rotation of rolls and spins is not prescribed. However:



(a) When rolls are in continuous rotation, the tips of the symbols are to be linked by a small line. (Fig 6.12.1)



(b) For unlinked rolls in the same direction, no line links the symbols, but their tips must be drawn on the same side of the line where they are placed. (Fig 6.12.2)



(c) For opposite rotation rolls, the tips of the symbols must be drawn on the opposite side of the line. (Fig 6.12.3)



# Free Program - Design Limits and Documentation

# 6.12.10

Unlinked rolls in the same direction must be of different types. The two types of rolls are defined as follows:

- (a) Aileron rolls (slow rolls and hesitation rolls).
- (b) Snap or flick rolls (positive and negative).

# 6.12.11

When entering a figure on the Y axis which exits along the X axis, the direction of spin, turn, or roll must result in exiting, after the prescribed degrees of rotation, in the proper direction for entry into the subsequent figure. The proper direction is as prescribed on Forms B and C.

# 6.13 FORMS B & C (FLIMSIES)

(See Appendix 7 for examples)

# 6.13.1

Each figure will be drawn on standard IAC Forms B and C (flimsies) showing the sequence of figures to be flown. These are separate forms and should not be printed back-to-back.

# 6.13.2

Form B will show the continuous sequence of the program as it is flown with the wind blowing from the Judges' right to left.

### 6.13.3

Form C will show the continuous sequence of the program as it is flown with the wind blowing from the Judges' left to right.

### 6.13.4

The only notations allowed on Forms B and C are: "Note Y-axis entry", "Note downwind entry", "90 degree", "180 degree", "270 degree", or "360 degree" inside a turn, and the optional break symbol. No account will be taken of any other notations and none should appear on the forms, except those described in 6.13.7 and 6.13.8.

# 6.13.5

The symbols drawn on Forms B and C should be identical to those from the *FAI Aerobatic Catalogue*. They may be enlarged and modified as necessary to show left direction as all those in the catalog are right direction. They may also be modified to show entry from, or exit to, the Y axis. Lines



# Free Program - Design Limits and Documentation

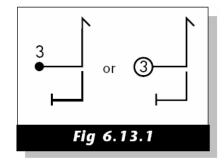
may be extended or shortened to enhance the drawing, however, the burden for easy readability and clarity lies with the competitor.

# 6.13.6

A number, either directly above the small "dot" or inside an open circle that signifies the beginning of the figure, should be placed on Forms B and C to depict the numerical order of the sequence.  $(Fig\ 6.13.1)$ 

# 6.13.7

The competitor should strive to space the drawn symbols on Forms B and C so that the sequence is easily followed. If the symbols can not be spaced on the drawing in



such a way that following the sequence of figures is unambiguous, a dotted line or series of tiny circles should be used to lead the judge's eye from the end of one figure to the beginning of the following figure. (See Fig 3 and 4, and Fig 9 and 10 on Form B, Appendix 7)

### 6.13.8

A distinct and noticeable double line will be drawn on the Forms B and C at the point where the optional break would be taken. (See 4.21.5 and Appendix 7)

### 6.14

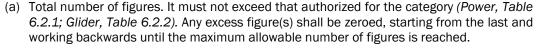
### **JUDGE'S CHECKLIST FOR FREE PROGRAMS**

### 6.14.1

The competitor has the sole responsibility for the selection of figures for their Free Program. The Judge checks for legality, readability, and agreement between catalog numbers, K-Factors and drawings. The *FAI Aerobatic Catalogue* number is always definitive.

The following items form a checklist for Free Programs, and describe the penalties for non-compliance (See 6.12.7):







- (b) Versatility. The requirements of 6.3.1 for Gliders and 6.3.2 for Power must be met. Should a versatility element be missing, one figure shall be zeroed for each missing versatility element, starting with the highest K figure and working backwards.
- (c) Repetition. Check figures on Form A for duplicate *FAI Aerobatic Catalogue* numbers. The repetition of any *FAI Aerobatic Catalogue* number is not permitted except as provided in 6.8. Also scan Forms B and C for repeated figures. The most likely repetitions occur in Family 9 (Rolls), Family 8 (Combinations), and Family 5 (Hammerheads).



Intermediate gliders may repeat basic figures if they are used in combination with different rolls. For example, it would be legal to include both an 8.42.1. + 9.1.4.2 and an 8.42.1. + 9.4.4.2. in the same sequence.



# Free Program - Design Limits and Documentation

All subsequent figures that contain an illegal repetition shall be zeroed. For example, the first figure containing a 9.1.1.1 roll would be scored, but all subsequent figures containing that element would be zeroed.

- (d) Illegal construction (See FAI Aerobatic Catalogue, Section I). Inspect the added rolls carefully. All illegally constructed figures shall be zeroed.
  - (1) Where a 1/2 roll symbol appears, only rolls resulting in a 180 degree change in roll attitude can be used, as the character of the basic figure cannot be changed. (See FAI Aerobatic Catalogue, Section I)
  - (2) Where the 360 degree roll symbol appears, only 360 degree or 720 degree rotations can be used. It is also the competitor's option to use no roll at all.
  - (3) Rolls of 1/4, 1/2, 3/4, 1,  $1\frac{1}{4}$ ,  $1\frac{1}{2}$ ,  $1\frac{3}{4}$  or 2 may appear only on vertical lines where the optional 90 degree roll symbol appears.
  - (4) Linked rolls must be multiples of the same type of roll.
  - (5) Unlinked rolls in the same direction of rotation must be of different types.
  - (6) Opposite rolls Multiple rolls may be used more than once in a figure, but no more than one pair of them may be used on a straight or curved line. (See FAI Aerobatic Catalogue, Section I)
  - (7) Where a Family 9.1 9.10 roll is combined with a Family 9.11 or 9.12 spin element on the same line, the spin must occur first on the line.
  - (8) Positive/Negative entry snap rolls In Families 9.9 and 9.10 (snap rolls), the proper FAI Aerobatic Catalogue number for the snap roll is determined by the loading at the point where the snap roll is placed. (See FAI Aerobatic Catalogue, Section I)
- (e) On Form A, verify that each *FAI Aerobatic Catalogue* number is entered correctly, the correct K-Factor has been entered for each component, the total K-Factor for the figure is correct, and the symbol is proper for the figure described by the *FAI Aerobatic Catalogue* number. Any figures with an incorrect catalog number or K factor shall be zeroed.
- (f) With a calculator, verify the grand total K-Factor for the program is correct and does not exceed the maximum K-Factor allowable for the category (See 6.2). Should the maximum K-Factor be exceeded, figures will be zeroed starting with the last figure and progressing backwards until the total K-Factor (not including the Presentation K) is within allowable limits.
- (g) On Form A, verify the Presentation K-Factor is correct for the category. (See 5.8)
- (h) Place Forms B and C side by side and follow them as you would while grading at a contest. Are they clearly legible and easy to follow? Do the drawings on both forms agree in every important detail, e.g., dashed lines, roll symbols, figure numbers, and roll designations? All illegible figures and/or figures that can't be flown as drawn shall be zeroed. Note: This applies only to the form in use. (See 6.7.2)
- (i) On Forms B and C, check that the optional break point has been clearly marked with a distinct double line. If the optional break symbol is missing, an interruption penalty shall be assessed.
- (j) If all the above items are correct, sign and date each of the three Forms.
- (k) Remind the competitor that no changes or alterations can be made to these forms without having them recertified.

CHAPTER 6 6.11 REV. 16.0 1/05



INTENTIONALLY LEFT BLANK



**CHAPTER 7** 

**GRADING AND SCORING** 

# **7.1**

### **GRADING OF FIGURES**

The Judges will independently assess the quality of each figure and its components as performed in the sequences, grading with numbers from 10 to 0 in increments of 0.5. The Unlimited Power 4-Minute Free program is graded on a special scale described in 5.6.8.

# 7.1.1

A grade of ten (10) represents a perfect figure in which the Judge saw no deviations from prescribed criteria. Each figure is assumed to start with a grade of ten (10).

# 7.1.2

When grading the quality of the performance of individual figures, Judges should consider the following general principles:



- (a) The geometry of the figures (including shape, radii, angles, plane of flight, direction of flight, heading, and bank angle) must comply with the prescribed criteria.
- (b) The precision of the performance compared to the criteria in Chapter 8.
- (c) The distinctly recognizable start and finish of each figure with a horizontal line.
- (d) The figure must be the one depicted on the flimsy appropriate to the official wind direction (Form B or C) and located at its proper place in the sequence.
- (e) The grading criteria of each component will apply in a combination figure so that one overall grade for the figure will result.
- (f) The length of the lines and the size of the radii caused by the flying characteristics of an aircraft are not to be taken into account in the grading.
- (g) Negative figures are graded by the same criteria as positive figures.

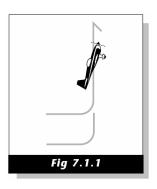
### 7.1.3

A reduction of grade will be applied for each deviation from the prescribed criteria for the figure. For all deviations from the correct geometry (plane of flight, direction of flight, heading, bank angle), and for deviations from the proper flight path or the proper attitude, the grade will be reduced by one (1) point per five (5) degrees of deviation. Similarly, a reduction of 0.5 point will be made for each 2.5 degrees of deviation.

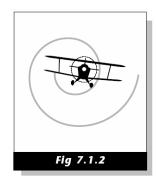


# **Grading and Scoring**

### Examples:



A hammerhead flown at 75° versus the prescribed 90° cannot receive more than a 7.0.



A snap roll which over-rotates 7.5° cannot receive more than an 8.5.

# **7.2**

### **BEGINNING AND ENDING OF A FIGURE**

# 7.2.1

The first figure of a sequence begins at the moment the aircraft departs from wings-level, horizontal flight path. A figure is complete at the moment the aircraft returns to a wings-level, horizontal flight path. The only exceptions to this are in the grading of the exit lines in *FAI Aerobatic Catalogue* Families 7.7, 7.8, and 7.10 (Square and Octagon Loops).



If the competitor corrects any errors in exit flight path, bank angle, or heading before initiating the subsequent figure, only the first figure shall be downgraded. Failure to correct such errors shall result in a downgrade to both figures.

# 7.2.2



The aircraft shall fly in straight, wings-level, horizontal flight (upright or inverted) between figures. Any geometric deviation (pitch, roll, heading) observed in the line between figures shall be deducted from the subsequent figure at the rate of one (1) point per five (5) degrees of deviation. In Glider flights, the lines marking the entry into and exit from a maneuver can be at any "reasonable" angles and need not be the same. "Reasonable" means an attitude angle that is appropriate for the forthcoming maneuver and does not violate the basic form of the figure. For example, if a glider pilot is about to fly a loop which requires only a moderate velocity – and then a Hammerhead with a quarter-roll on the up line which requires a high velocity - then one can expect to see a much flatter attitude on the line marking the entry than on the line marking the exit to the loop. The usual criterion of constancy still applies.

### 7.2.3



The absence of a distinct straight, wings-level horizontal flight path between figures will result in the grades being reduced by one (1) point in each case for each figure. (See Fig 8.4.1)



# **Grading and Scoring**

# 7.3 ZEROES

# 7.3.1 A zero will be given for:

- (a) Omitting a figure in the program.
- (b) Adding a figure to a program. In this case a zero will be given to the figure immediately following the added figure. Refer to 4.12.1(c) for interruption. As long as the judge is able to follow the sequence, the competitor is to be given the benefit of doubt.
- (c) Flying a figure which deviates from the drawing held by the judges for scoring purposes (Form B or C). Note: When a figure is added to a sequence, Rule 7.3.1 (b) applies. As long as the Judge is able to follow the sequence, the competitor is to be given the benefit of doubt.
- (d) Flying a figure in the wrong direction on the X axis. The Y axis is non-directional.
- (e) Cumulative deductions of ten (10) or more points.
- (f) Any figure or figures started and flown completely outside the Aerobatic Box prior to initial entry, as determined by the Boundary Judge. Any such figures will be awarded a zero (0) by the Chief Judge and no additional boundary infringement penalty will be imposed.
- (g) Any figure started behind the Judges' line as determined by the Chief Judge.
- (h) Any figure that is entirely or partially flown behind the deadline.
- (i) Any Super Slow roll flown at a rotational rate less than 10 seconds per 360 degrees. Timing is done at the Chief Judge's station.
- (j) Any figure interrupted for a technical fault ruled to be invalid. (See 4.20.3)
- (k) Any figure flown as part of a Free Program which is found by the Contest Jury to be illegal. (See 6.12.7)

### 7.3.2

When zeros occur and the Chief Judge determines there has been difficulty in properly assessing zeros on the judging line, the Chief Judge will call a conference of Judges on the line as soon as possible.

### 7.3.3

A mark of zero will not stand if given by a minority of judges, defined as equal to or less than 50%, of the grading judges. If there is not a majority zero mark, each zero must be corrected upward to at least the mark nearest zero given by any other judge.

### Examples:

Five judges score: 8.5 - 7.5 - 0 - 0 - 8.0

The zeros do not stand and must be corrected to at least a 7.5. (See also 7.3.7)

Four judges score: 6.5 - 0 - 4.5 - 0

The zeros do not stand and must be corrected to at least a 4.5.



# INTERNATIONAL AEROBATIC CLUB

### IAC OFFICIAL CONTEST RULES

### **Grading and Scoring**

# 7.3.4

If a majority of Judges gives a grade of zero (0) for a figure, Judges in the minority must change their grade for that figure to zero (0).

### 7.3.5

Grading of a sequence will commence with the first figure. Any figure or figures started and flown completely outside the Aerobatic Box prior to initial entry, as determined by the Boundary Judge, will be awarded a zero (0) by the Chief Judge. (See 7.3.1(f))

Example: A competitor performs the first figure in its entirety outside the Aerobatic Box, flies figure number 2 partially outside and partially inside the Box, flies figure 3 through 9 in the Box, figure number10 outside and figures 11 and 12 inside the Box. The first figure will be given a zero (0) by the Chief Judge. Boundary infringement penalties will be assessed for figures 2 and 10 by the Chief Judge.

### 7.3.6



If a Judge misses seeing a figure, or any part of a figure such that a grade cannot be given with full confidence, the Judge will instruct the Recorder to write "A" in the top of the grade block. The average score given by the judges who graded the figure will be computed to the nearest 0.5 by either the Chief Judge or Scoring Director and used in place of the "A" in the final score computation.

### 7.3.7

When both "A's" and "O's" appear for a figure, the "A's" will be temporarily set aside and the zeros resolved in the standard fashion (See 7.3.3 and 7.3.4), as if the "A" scores did not exist. If the zeros hold, the "A's" will also be set equal to zero. If the zeros do not hold, the "A's" will be calculated using the original non-zero scores and the scores to which the minority zeros were raised in accordance with the procedure given in 7.3.3.

### Examples:

Scores: 8.0 - 7.0 - 0 - A - 7.5

Step 1 - the 'A' is ignored and the zero (0) does not stand.

The judge giving the zero chooses to raise it to a 7.5 (must be at least a 7.0).

Step 2 - the 'A' (average) is calculated as (8+7+7.5+7.5)/4 = 7.5

Scores: 5.5 - 0 - 0 - A - A

Step 1 - both A's are set aside. The zeros are in a majority and stand.

Step 2 - all five scores are set to zero

# 7.4 PRESENTATION

A grade for Presentation will be given by each judge after the flight is complete based on the judge's impression of the overall presentation. Refer to Section 8.6 for the complete criteria.



# **Grading and Scoring**

### 7.5

### **SCORE COMPUTING**

### 7.5.1

The grades for each figure will be multiplied by the K-Factor (coefficient of difficulty) to derive a figure score. The total of figure scores when added to the Presentation score will constitute that Judge's total raw score for that flight. This computation is done in the computing room.

### 7.5.2

Infringements of the Aerobatic Box boundaries, altitude infringements, interruptions, and time penalties in the Unlimited Power 4-Minute Free will be assessed by the Chief Judge or his assistants and recorded on the "Chief Judge's Penalty Worksheet".

# 7.5.3

The "Chief Judge's Penalty Worksheet" will be attached to the Form A's for the flight and sent to the computing room. Once the forms leave the Chief Judge's station, they come under the jurisdiction of the Contest Jury.

### 7.5.4

In the computing room, the current IAC contest scoring system, supplied by IAC Headquarters, will be used.

- (a) After the total score is computed per this section, the penalty points from the "Chief Judge Penalty Worksheet" will be deducted to arrive at the competitor's final score.
- (b) If a Judge is unable to complete his or her duties during a flight program, a substitute Judge can be appointed. However, that Judge shall only take his or her place on the judging line at the start of the subsequent program. The grades of the departed Judge will be deleted for the flight program he or she did not complete.
- (c) In the event of a disqualification, the Scoring Director will enter total penalty points equal to 9999 for the disqualified flight(s).
- (d) In the event of a withdrawal, the Scoring Director will assign scores of zero to all figures and penalties. Those scores will not be discarded but will remain part of the calculations for the category.

### 7.5.5

The Contest Director will make Forms A available for the personal inspection of the competitors as soon as possible after the Scoring Director has no further need of the Form A and Penalty Worksheet. However, these scoresheets must remain under the supervision of the Contest Director or his designee until the expiration of the protest period. (See 3.18.2)



# **Grading and Scoring**

# 7.5.6

If a computer analysis of judging (JPI) is produced, it will not be distributed to the Judges until after the contest is completed.

# 7.5.7

Only IAC supplied computer scoring programs will be permitted. The Scoring Director will ensure the current year's version of the scoring system is being used and is responsible for adhering to the instructions and notices supplied by IAC.



### **CHAPTER 8**

### **CRITERIA FOR JUDGING AEROBATIC FIGURES**

### 8.0

### **PREFACE**

The following is an expansion and clarification of the general principles for grading aerobatic figures stated in Chapter 7. The final grade awarded to a figure has many facets, but the first and most important component in any grade is the geometry of the figure as compared to the true horizon and Aerobatic Box axes. Geometry is derived from two distinctly different entities: flight path and attitude.

### 8.1

# **FLIGHT PATH AND ATTITUDE**



 Horizontal Flight is based on flight path, NOT aircraft attitude

# 8.1.1

### Flight Path

Think of the airplane condensed into a single dot and watch the path this dot takes through the sky. This is the flight path, or track, of the aircraft's center of gravity. Judging the flight path consists of comparing the observed path with fixed references such as the horizon or the X and Y axes of the Aerobatic Box. (See Fig 8.1.1)

### 8.1.2

### **Vertical Attitude**

Judging vertical lines is based on the attitude of the aircraft and not its flight path. When an aircraft's flight path, in a zero wind condition, is exactly 90 degrees to the horizon, the wings are being held at the correct angle to produce no lift. The

aircraft's attitude while in this condition (zero lift) defines the proper judging criterion for vertical attitude. This is called the zero-lift axis.



 Aircraft may not appear vertical when flying a zero-lift axis.

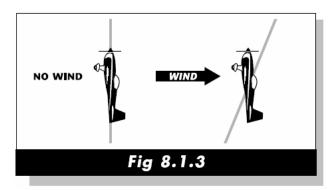
- (a) When this zero-lift axis is vertical, the longitudinal axis of some aircraft may not appear to be vertical (Fig 8.1.2). The Judge must determine the proper vertical attitude for each aircraft type according to its zero-lift axis. The best opportunity to make this determination is to observe practice flights and note the different aircrafts' vertical attitudes, both up and down.
- (b) An aid for judging the perfect vertical (zero-lift) attitude is to observe vertical rolls. During a truly vertical roll, the aircraft's wings will constantly be parallel to the horizon, something which is especially noticeable after 90 degrees of roll.
- (c) Be aware that aircraft types whose zero-lift axis does not pass through the tail will make a spiral with the tail during a perfect vertical roll. From the Judges' perspective, this spiral will look as if the tail is shifting offaxis from the zero-lift axis flight path.



# **Criteria for Judging Aerobatic Figures**



d) When there is a wind of any kind, the observed flight path will be offset from perpendicular to the horizon by some degree. This wind effect must be completely ignored by the Judge, who must only evaluate the accuracy of the vertical attitude (Fig 8.1.3).



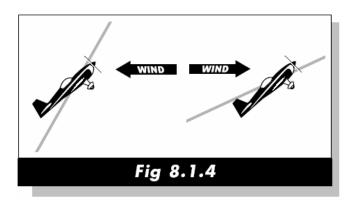
 Vertical flight is judged on attitude, NOT flight path. Both aircraft illustrated receive no deduction for vertical flight since they both are flying on their zero-lift axis.

# 8.1.3

### The 45° Attitude



This is the vertical attitude plus or minus 45 degrees. In view of the difficulty in judging 45 degree lines accurately, scoring deductions must be applied with care. When flown into the wind, a perfect 45 degree line will appear to be steep while the opposite is true when flown downwind (*Fig* 8.1.4). As with the vertical attitude, this wind effect must be completely ignored by the Judge who must only evaluate the accuracy of the 45 degree attitude. The prescribed deduction is one (1) point per five (5) degrees of deviation from the correct geometry (0.5 points per 2.5 degrees).



 45 degree lines are judged on attitude, NOT flight path. Both aircraft illustrated receive no deduction for 45 degree lines since both are maintaining a 45 degree attitude throughout the length of the lines.

# 8.1.4

### **Horizontal Flight in Gliders**



In Glider flights, the lines marking the entry into and exit from a maneuver can be at any "reasonable" angle and need not be the same. "Reasonable" means an attitude angle that is appropriate for the forthcoming maneuver and does not violate the basic form of the figure. For example, if a pilot is about to fly a loop which requires only a moderate velocity - and then a Hammerhead with a quarter-roll on the up line which requires a high velocity - you can expect to see a



# **Criteria for Judging Aerobatic Figures**

much flatter attitude on the line marking the entry than on the line marking the exit for the loop. The usual criterion of constancy still applies.

Furthermore, level attitude figures, such as horizontal rolls and turns, may be flown at a constant, reasonable angle to the horizon. If the angle changes during the figure, however, a deduction will be applied. For example, if a 360 degree rolling turn is entered and flown with a constant 10 degree descent, no deduction would be made. If the angle changed to 15 degrees during some portion of the turn, however, a one (1) point deduction would be applied.

# 8.1.5

### **Use of 30 Degree Lines**

In the case of Glider Sportsman and Glider Intermediate, all of the lines discussed in this section as 45 degree lines will be flown and judged as lines that are 60 degrees from the vertical attitude (30 degree lines).



### 8.2

### **GRADING**

### 8.2.1

All transitions from one plane of flight to another must have a reasonable and constant radius. The size of that radius is not a grading criterion and higher grades are not to be given to "square" or high-G corners.

### 8.2.2

It should be assumed that a competitor is going to fly a perfect figure, so a Judge starts with a grade of 10. As the figure is performed, the Judge then begins to find faults (if any) with what he or she sees, and starts downgrading as the figure progresses. This system of grading is required by the rules as opposed to waiting until the figure is finished and assigning a grade based on overall impression. The latter causes the judging to be erratic and inconsistent.

### 8.2.3

### Summary

Remember, it is the Judge's job to find fault: be a nit-picker. On the other hand, give a grade of 10 if you see a perfect figure - but if you are really being critical you won't see too many. Don't get in a rut. Guard against confining your grades in too narrow a range. If you watch carefully and grade consistently, you will find yourself giving an occasional 2, 3, or 4 on some sloppy figures that are not quite bad enough for a zero. You will also be giving an occasional 9 or 10 for the superlative figure with which you can find little or no fault. Take care not to grade on an overall impression of a flight. Be ready to award a low grade for a poor figure even if you have been grading other figures flown by that competitor with 8's and 9's.



On the other hand, when you see a competitor barely getting through the figures and you have been giving 4's and 5's, don't be afraid to award a 9 for the almost perfect 90 degree turn that you just saw.

Finally, and most importantly, only grade what you see. If you can't see anything wrong with a figure, don't deduct any points, even if you think there must be something wrong. Always give the competitor the benefit of the doubt.

CHAPTER 8 8.3 REV. 16.0 1/05



# **Criteria for Judging Aerobatic Figures**

8.3

### WIND CORRECTION

There are two kinds of wind correction: correction for figure geometry (shape) and correction for Aerobatic Box positioning.



### 8.3.1

Wind correction is required for loops and part-loops within figures so that the aircraft's flight path describes a constant radius circle or part circle. Any deviation from a constant radius must result in a reduction of the score for that figure.

### 8.3.2

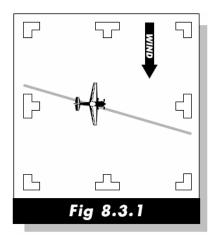
The competitor is also required to keep the aircraft within the Aerobatic Box. This becomes more of a problem when a wind is blowing at an angle to the X axis (Fig 8.3.1). The primary method of dealing with cross-box drift is to include a "wind corrector" figure in the sequence. A wind corrector is a figure which places the aircraft onto the Y axis. Because the Y axis is non-directional, the competitor can turn onto the Y axis in the direction which will allow an upwind position change before flying a subsequent figure which returns the aircraft to the X axis.

A well designed Free Program will always include at least one, and preferably more, wind corrector figures. Not every Known Compulsory or Unknown Program contains sufficient (or any) wind corrector figures, however. Even in this case, it is up to the competitor to keep the aircraft within the Aerobatic Box without benefit of a specific Y axis figure to accomplish it.

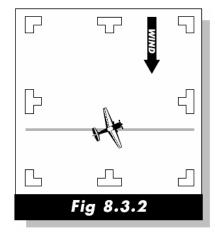
A common approach is to crab into the wind as done in navigational flight. (Fig 8.3.2) Crabbing means that the aircraft's heading is at an angle to the competition axis (X or Y). If this crab angle can be detected by the judge, however, a deduction of one (1) point per five (5) degrees of heading deviation must be given.

It is possible for the competitor to correct for wind in such a manner that the attitude remains absolutely true to the correct geometry of the figure, but the flight path has a sideways component. It goes beyond the scope of this document to provide a tutorial on how this may be accomplished, but if any yaw (heading) deviation or bank angle is visible to the Judge, the score must be reduced at the rate of one (1) point for every five (5) degrees of deviation detected.

Please note: even if it is clearly evident that the aircraft has moved laterally within the Aerobatic Box, if the method of that movement cannot be detected by the Judge, no deduction for such correction must be made.



 Flight path across Box with no wind correcting applied. As seen from above.



 Flight path across Box with wind correction applied (crabbing). If the Judge can see the crabbing, a deduction must be given.



# **Criteria for Judging Aerobatic Figures**

8.4

# THE TWO BASIC COMPONENTS OF AEROBATIC CONSTRUCTION: LINES AND LOOPS

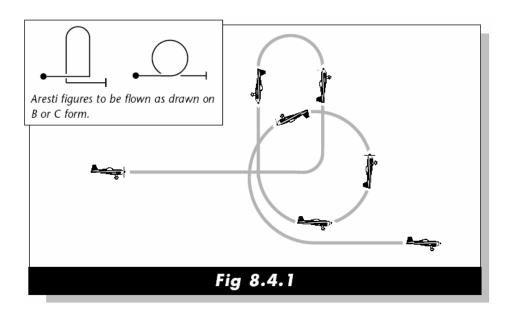
# 8.4.1

Lines

All lines are judged in relation to the true horizon and the Aerobatic Box's axes. Horizontal lines are judged on flight path, not attitude. Different aircraft at different airspeeds will employ different attitudes to maintain a horizontal flight path (Fig 8.1.1). While maintaining a horizontal flight path, the aircraft's heading must remain parallel to the X or Y axis. The deduction for deviation in either axis is one (1) point per five (5) degrees from the correct geometry.



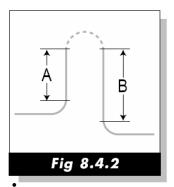
a) All figures begin and end on definite horizontal lines, and both must be present in order to earn a good grade. A competitor who rushes from one figure to another without showing this horizontal and well-recognizable line will be downgraded by one (1) point for each missing line in each figure affected. Therefore, leaving out the line between two figures will downgrade the preceding figure by one (1) point (Fig 8.4.1).



• Figures as flown. No line between results in one (1) point deduction given to each figure.

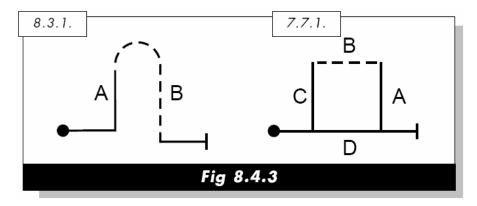


# **Criteria for Judging Aerobatic Figures**



Length of lines A & B are defined as starting on and ending with part loops.

- (b) All lines that occur inside a figure are preceded and followed by part-loops which define their length (Fig 8.4.2).
- (c) With the exception of Family 3 figures and some figures in Family 7, the criterion for the length of lines within a figure states that they do not have to be of equal length. Therefore, it is imperative that the judges become familiar with the specific criterion for the length of lines for each figure. For example, the lengths of the lines in a "Humpty-bump" do not need to be equal, but all four lines in a "Square loop" must be of equal length (Fig 8.4.3).



- Length A does not need to = B
- Length A = B = C = D





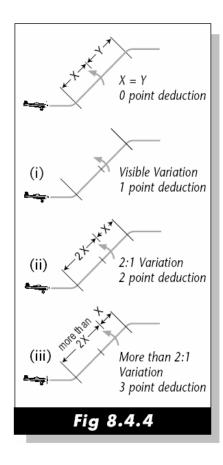


- (d) Whenever any kind of roll is placed on an interior line (except when any type of roll follows a spin element and all snap rolls for Gliders), the lengths of the two parts of the line before and after the roll must be equal. Judges must take care to judge the symmetry of the length of lines in a figure using only the length of the lines and not by elapsed time taken to fly each segment. This difference in length versus elapsed time is most noticeable in figures where rolls are placed on up-lines. As the aircraft looses airspeed, the time it takes to fly a line after the roll will be greater than the time required to fly the line of the same length before the roll.
- (e) Because of the characteristics of Glider flight, the placement of inside and outside snap rolls need not be at the center of the 45 degree and vertical lines; that is, the line before and after glider snap rolls need not be of the same length.
- (f) If within a figure, two or more lines must be of the same length, an observed variation is penalized by reducing the grade in the following manner (Fig 8.4.4):





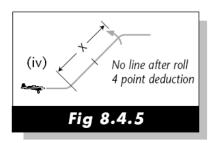
# **Criteria for Judging Aerobatic Figures**



- (i) a visible variation 1 point deduction;
- (ii) if the lengths vary by 1:2 2 point deduction
- (iii) and so forth up to a 3 point deduction.
- (iv) no line before or after roll, 4 point deduction (Fig 8.4.5).

The basis for judging line length is the first line flown. The absence of one of these lines before OR after a roll has to be penalized by 1 additional point. If there are no lines before AND after the roll, the total penalty is two (2) points only.

Example: (Fig 8.4.5) The competitor is to fly a 45 degree upline with a full roll on the line. However, the airplane is returned to level flight immediately after the roll. The deduction is 4 points: 3 points are deducted because the lines are of vastly different length and another 1 point is deducted because of the absence of one of the lines.



(g) All 90 degree and 45 degree lines are preceded by the execution of a part-loop. Since we have in this part-loop a significant angle-of-attack, the aircraft's attitude in the part-loop will differ from its flight path. Therefore, when the aircraft's attitude reaches the desired line after transitioning from the part-loop, this difference between attitude and flight path will be carried on and will be the same as the angle-of-attack. For this reason, the only criterion for judging in that moment of reaching the desired line is to be the attitude of the aircraft and not its flight path. It would then be very illogical suddenly to change the criterion of judgment from the visible and straight line of attitude to the unrecognizable and curved line of flight path. Therefore, the judging of 90 degree and 45 degree lines can only be based on attitude, not flight path.

# 8.4.2 Loops and Part-Loops

The loop is a figure from Family 7, but part-loops are integral to every other family so it is necessary to discuss the loop before going on to the other families.

(a) A loop must have, by definition, a constant radius. It starts and ends in a well-defined line which, for a complete loop, will be horizontal. For a part-loop, however, such lines may be in any other plane of flight and will be defined by the aircraft's attitude. As the speed changes during execution of a loop or part-loop, the angular velocity around the aircraft's



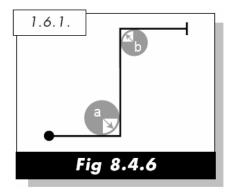


# **Criteria for Judging Aerobatic Figures**

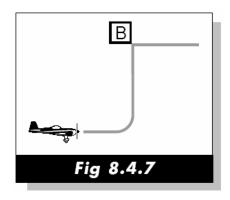
lateral axis also has to change in order to keep the radius constant. When the speed decreases, for example, to half its initial rate, the angular velocity, to keep the same radius, will be reduced by half – this is a fact of physics. Thus, the angular velocity can be an aid for the Judge to gauge the radius – especially when the angular velocity in the higher part-loop is seen to be faster, as this is a clear indication that the radius is smaller. This aid becomes more important when two part-loops are separated by a line between.



(b) The part-loops of any one figure must all have the same radius, except in Family 1 figures and where indicated in Family 8.1 thru 8.28 and 8.49 thru 8.56. For example, a figure starts on a horizontal line, with a quarter loop next, followed by a vertical line and then another quarter loop. The quarter-loop at the top of the vertical line (Family 1 figure) need not have the same size radius as the quarter-loop at the bottom (Fig 8.4.6). However, the top radius must not be a "corner" or very sharp angle. It must have a smooth, distinct and constant radius (Fig 8.4.7).



 In Family 1 figures, radius 'a' need not match radius 'b'.



Sharp angles, or "corners" B, are NOT allowed.



(c) When the looping portion of a figure is immediately preceded or followed by one or more rolls (i.e., rolls not centered on a straight line), there must be no visible line between the roll and loop elements. Drawing a line requires a downgrade of at least one (1) point depending on the length of the line drawn. This criterion is not meant to imply that one element (roll or loop) must start before the preceding element is completely finished. A brief hesitation between elements (similar to opposite rolls) must not be downgraded.



# **Criteria for Judging Aerobatic Figures**

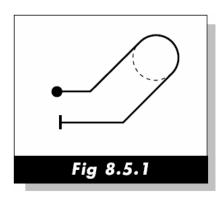
### **8.5**

### **FAI AEROBATIC CATALOGUE FAMILIES**

### FAMILY 0.0

### Wingover

The Wingover will begin with a climbing coordinated turn, with the turn begun immediately after the climb is initiated. Climb and turn will be timed so that at the top of the climb, heading is 90 degrees off the original heading, the wings are perpendicular to the horizon, and the longitudinal axis of the aircraft is horizontal. Deductions for errors in heading and attitude at this point must be made according to the "one point per five degree" rule. The second half of the wingover is a continuation of the turn, now on a descending flight path, returning to horizontal flight on the reciprocal of the entry heading (Fig 8.5.1). The 180-degree change of heading must be flown at a constant rate of turn and the bank angle must be constantly and smoothly changed throughout the turn, stopping



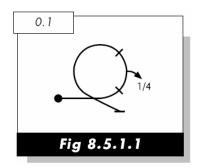


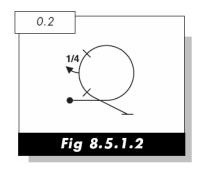
only briefing as the roll direction is reversed at the 90-degree point of turn. Each change in the rate of roll or turn is a deduction of no more than one (1) point. Any complete stoppage of the rate of roll or turn is also a deduction of no more than one (1) point.

# FAMILY 0.1 - 0.2 Quarter-Clover

The quarter-clover is a loop with a quarter roll evenly integrated either within the first half loop up (Family 0.1) or within the second half loop down (Family 0.2). In either case, the exit direction of flight will be 90 degrees to the entry heading (Fig. 8.5.1.1 and 8.5.1.2).

For the Family 0.1 quarter-clover, the roll must begin simultaneously with the pitch up and continue at a constant rate such that the aircraft reaches the top of the loop inverted with the fuselage horizontal and the longitudinal axis 90 degrees from the start direction. The second half loop down is conventional, like the second half of a 7.5.1.





For the Family 0.2 quarter-clover, the first half loop up is like the first half of a 7.5.1. Immediately upon completing the first half loop, the aircraft must begin a constant rate quarter roll such as to reach upright, wings-level horizontal flight at the bottom of the second half loop.

The looping segments in both figures must be wind corrected to maintain a constant radius, therefore the start and finish altitudes must also be equal. The penalty for varying the rate of roll in the quarter-clover figure is one (1) point per variation.

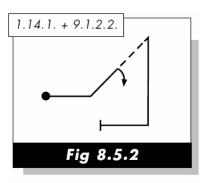


# **Criteria for Judging Aerobatic Figures**

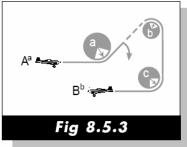
### **FAMILY 1**

# **Lines and Angles**

Family 1.1 to 1.11 has been fully covered in the preceding section. Note that the figures in Family 1.12 to 1.43 are NOT performed as drawn in the *FAI Aerobatic Catalogue* (Fig 8.5.2). In each of these figures there are three looping components: a one-eighth loop, a three-eighths loop and a quarter loop (Fig 8.5.3). Rolls may be performed on the 45 degree line and/or the 90 degree line, with the part-lines before and after the roll being of equal length. The initial horizontal line and the line at the end of the figure may be flown at different altitudes.



 Family 1.12 - 1.19 as flown. Radii a, b and c may all be different and entrance altitude. "A<sup>a</sup>" can be different from exit altitude "B<sup>b</sup>".



### **FAMILY 2**

### **Turns and Rolling Turns**

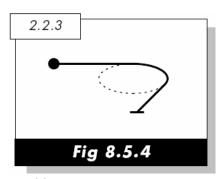
### **FAMILY 2.1 – 2.2**

### **Turns**

Competition turns are not to be confused with standard coordinated turns. In aerobatic competition, a turn is divided into three phases: 1) establishing the bank angle using a roll on heading; 2) the turn itself; and 3) a roll back to straight and level flight while maintaining heading.

The bank angle may be anything from 60 to 90 degrees, but the roll to establish the chosen bank angle must be completed on the entry heading.

Immediately after the desired bank angle is established, the heading change must begin. Throughout the turn, the established angle of bank and horizontal flight must be maintained. The rate of turn must be constant and the turn is NOT wind corrected. Therefore, in wind, a 360 degree turn will not close over the same point it began.



• 90 degree turn

Upon reaching the exit heading, the turn rate must stop followed immediately by a roll back to wings level using a rate of roll equal to the entry roll rate.



# **Criteria for Judging Aerobatic Figures**

### **Downgrades:**

- 1. The angle of bank established by the initial rolling maneuver must be at least 60degrees. Anything less is a one (1) point deduction for every five (5) degrees.
- 2. The angle of bank, once established, must remain constant. Any deviation is a one (1) point deduction for every five (5) degrees of deviation.
- 3. The rate of roll must be the same for the entry and exit rolls of this figure. Any deviation is a one (1) point deduction.
- 4. The aircraft must maintain a constant altitude throughout the figure. Any variation would be either one (1) point for every five (5) degrees of change or 1 point for every 100 feet.
- 5. The rate of turn must remain constant. Any change would be not more than a one (1) point deduction for each change. Note that the rate of turn may appear to change in a strong wind, when it really isn't changing. The Judge must always keep the wind in mind and give the pilot the benefit of the doubt if there is any question.
- 6. The aircraft must begin and end on the prescribed heading. Any deviation is a one (1) point deduction for every five (5) degrees of deviation.

# FAMILY 2.3 - 2.20 Rolling Turns

The rolling turn is a figure that combines a turn of a prescribed amount with a roll or rolls integrated throughout the turn.

These rolls may be in the same direction as the turn and are called "rolls in" or "rolls to the inside". They can be rolls in the opposite direction of the turn and are called "rolls out" or "rolls to the outside" (Fig 8.5.5). Or there can be rolls alternating in and out.

When we say that the rolls are integrated, we are saying that in addition to there being constant rate of turn throughout the figure, there is also a constant rate of roll throughout. Naturally, the one exception to this constant roll rate is the pause when reversing roll directions.

To help visualize the execution of this figure and facilitate a way for the Judge to determine a constant roll rate,

2.3.3. Fig 8.5.5

• 90 degree turn with one roll to the outside.

consider an aircraft performing a 360 degree rolling turn with 4 rolls to the inside from upright (Family 2.10.1). First, on the prescribed entry heading, the pilot initiates a turn and simultaneously begins a roll in the same direction as the turn. The judge will expect the aircraft to be inverted at 45, 135, 225, and 315 degrees and to be upright at 90, 180, 270 and 360 degrees. At these interim headings, the Judge will NOT downgrade using the one (1) point for five (5) degrees rule, but will judge changes in the rate of roll, changes in rate of turn, and changes in altitude (see downgrades below). At the end of the figure the aircraft must be wings level and on the prescribed heading.

When a rolling turn is performed with rolls in alternating directions, the aircraft must change direction of roll at a wings level attitude. Reversing roll direction before or after the wings level attitude will be penalized by one (1) point per five (5) degrees. The position of the aircraft in the turn is still only used as an aid to determine if the pilot is varying the rate of roll or turn.





### **Criteria for Judging Aerobatic Figures**

### **Downgrades:**

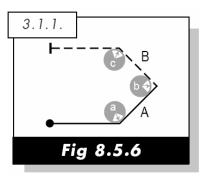


- Performing more or fewer rolls than the catalog description calls for results in the figure being zeroed.
- 2. All rolls in a rolling turn are slow rolls. If a snap roll is performed, the figure is zeroed.
- 3. Each variation in the rate of roll is a deduction of no more than one (1) point.
- 4. Each complete stoppage of the rate of roll is a deduction of one (1) point.
- 5. Each variation in the rate of turn is no more than a one (1) point deduction.
- 6. Variations in altitude are deducted using either one (1) point for every five (5) degrees or 100 feet of altitude.
- 7. One (1) point for every five (5) degrees that the aircraft is not in level flight when reversing roll direction.
- 8. One (1) point for every five (5) degrees of roll remaining when the aircraft has reached its exit heading.
- 9. One (1) point for every five (5) degrees of turn remaining when the aircraft has completed its last roll.

### FAMILY 3

### **Combinations of Lines**

The transition from level flight to 45 degree lines must be at a constant and reasonable 1/8 looping radius. All lines within the figure must be equal in length. The 45 degree transitions in Family 3.1 must have a constant and reasonable radius and not (as drawn) a sharp corner (Fig 8.5.6).



**FAMILY 4** 

**Not in Use** 

• Radii a = b = c

• Length of line A = B

# **FAMILY 5**

### **Hammerheads**

Hammerheads, also referred to as stall turns, are some of the most graceful figures in the *FAI Aerobatic Catalog*. In its most basic form (*Fig* 8.5.9), the figure begins when the aircraft leaves horizontal flight and flies a quarter loop to establish a vertical climb. At the top of the vertical line, the aircraft pivots and establishes a vertical descent, with the figure ending as the aircraft is returned to horizontal flight.

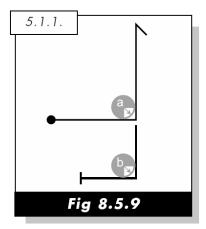
The judging criteria are:



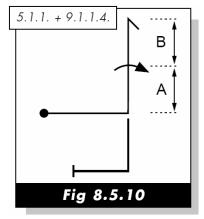
- 1. The entry and exit quarter loop radii must be equal (Fig. 8.5.9).
- 2. The vertical lines, both up and down, must be flown on the zero-lift axis. (See 8.1.2)
- 3. Any deviation from vertical, either up or down, will result in a deduction of one (1) point per five (5) degrees from the zero lift axis.



# **Criteria for Judging Aerobatic Figures**



• Radius a = b



• Length of line A = B

- 4. Any added roll(s) must be in the vertical climb or vertical descent and positioned so that the lines before and after the roll are of equal length (Fig 8.5.10). For deductions, see 8.4.1 (f).
- 5. The length of the vertical up and down lines need not be equal. As such, the altitude of the horizontal lines at the start and finish of the hammerhead may be different.
- 6. During the vertical climb or vertical descent, the wings must remain parallel to the horizon. There will be a one (1) point deduction per five (5) degrees of deviation of the vertical (yaw) axis from horizontal.
- 7. As the aircraft nears the point where it would stop climbing, it must pivot in a plane parallel to vertical. Ideally, the aircraft would come to a complete stop at the top of the hammerhead and pivot around its center of gravity (CG). This ideal motion around the CG is nearly impossible to achieve aerodynamically and the criteria therefore allows for a small circular area of acceptable error. This "circle of acceptable error" is centered about the ideal pivot point and is one-half wingspan in radius (Fig 8.5.11(a)). As long as the airplane's center of gravity remains within this area during the pivot, no deductions will be made (Fig 8.5.11(b)). An error greater than that allowed is downgraded by one (1) point per half wingspan that the CG's trajectory exceeds the circle of acceptable error. Note that this circle of acceptable error applies only to the yaw axis and any deviation of the pitch or roll axis from the ideal must be downgraded by one (1) point per five (5) degrees of error.

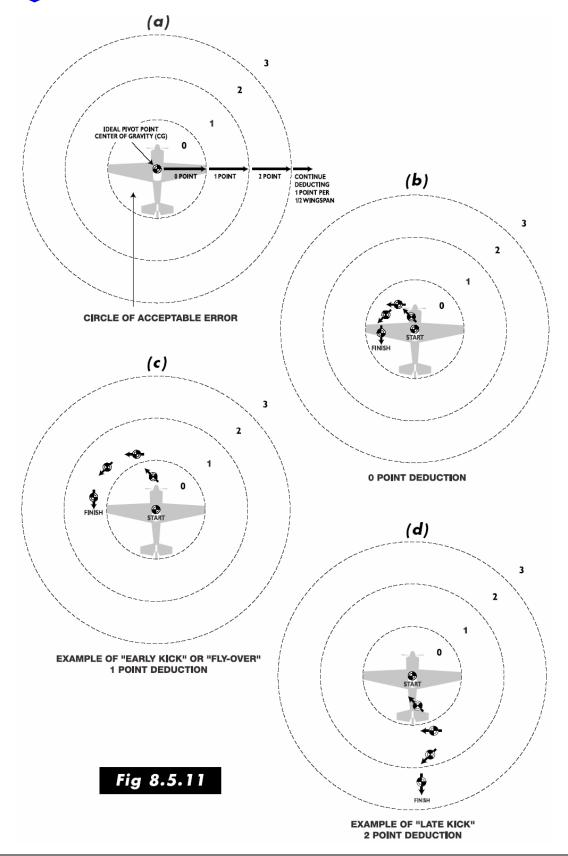
For example, if the pilot initiates the pivot slightly earlier than ideal (referred to as an "early kick" or "fly-over"), the trajectory of the aircraft's CG will continue up and over the point of rotation (Fig 8.5.11(c)). As long as the center of

gravity does not move more than 1/2 wingspan away from the ideal rotation point, no deduction is made (Fig 8.5.11(b)). Judges must be careful to deduct only for true fly-over, and not for any apparent fly-over caused by wind drift during the pivot. Wind drift can be separated from fly-over by watching the center of gravity. If the CG does not continue upward by more than 1/2 wingspan after the pivot is initiated, any lateral motion of the CG beyond a half wing span is the result of wind drift and not fly-over.

Conversely, should the pilot initiate the pivot later than ideal ("late kick"), the aircraft will be seen to have a sideways ("wing slide"), or even a slight backwards component to the turnaround before the pivot is complete. Again, if the amount of error is contained within an area 1/2 wing span in radius about the ideal pivot point, no deductions must be made. If the circle of acceptable error is exceeded in this case, a deduction of at least one (1) point, or more depending on the severity of the error, shall be assessed (Fig 8.5.11(d)).



# **Criteria for Judging Aerobatic Figures**

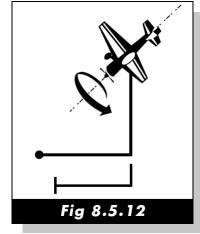






## **Criteria for Judging Aerobatic Figures**

- 8. The rate at which the aircraft pivots around its vertical axis is not a judging criterion.
- 9. The wings must remain in the vertical geometric plane throughout the turnaround, and the aircraft's attitude before and after the turnaround must be absolutely vertical, with no extraneous movement. There must be no rotation around the longitudinal or lateral axes. If there is movement around any axis other than the yaw axis, often referred to as "torquing" (Fig. 8.5.12), there is a deduction of one (1) point for each five (5) degrees off axis.



 "Torquing" is rotation about the longitudinal axis during a hammerhead pivot.

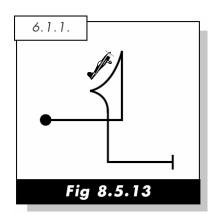
# FAMILY 6 Tailslides

All the criteria of the Hammerhead apply to this figure except, of course, for the maneuver at the top of the vertical climb. At the point when the aircraft stops, it must slide backwards a minimum distance of one-half fuselage length. Because of the unique aerodynamics of gliders, a glider is

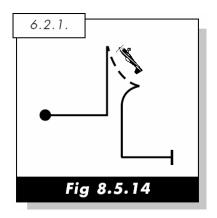
required to slide only a visible amount. If there is insufficient slide for the aircraft type (glider or power), or the aircraft pivots about the tail rather than sliding backwards, the grade is zero (0). The aircraft must slide in the vertical plane and not with the nose inclined towards the horizon. A slide of this type must be downgraded by the formula of one (1) point for every five (5) degrees of inclination.

Following the slide backwards, the aircraft must then tip over and fall through to a diving position. Often the nose will swing back or "pendulum" past the vertical after falling through. The figure is not to be downgraded for this, nor downgraded if it does not happen. It is a function of the length of the slide and the type of aircraft, and is not to be considered in grading the figure.

There are two types of tailslides: wheels-down (also called "canopy-up") and wheels up (also called "canopy-down"). The wheels-down tailslide is depicted in the Aresti diagram with a curved solid line at the top of the tailslide symbol (*Fig* 8.5.13). The wheels-up tailslide is depicted in the Aresti diagram with a curved dashed line at the top of the tailslide symbol (*Fig* 8.5.14).



• Wheels down tailslide.



· Wheels up tailslide.





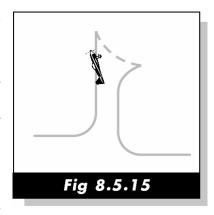


#### **Criteria for Judging Aerobatic Figures**



The tailslide must be watched carefully, as the aircraft can fall the wrong way (which is graded a zero) with the correct direction of flight and the proper aircraft attitude still maintained. Wings must stay level with the horizon throughout and not drop during the slide or the fall through. Watch for the aircraft torquing off the correct plane of flight, which must be downgraded. Also watch for "cheating" on the vertical line up in the direction of the slide just prior to sliding (Fig 8.5.15). The standard deduction of one (1) point per five (5) degrees of deviation applies. Any "cheating" on the up-line will most likely carry over into the backwards slide as well. Because the slide backwards must also be perfectly vertical, a second deduction would be taken if this deviation from vertical is visible. The entry quarter loop and the exit quarter loop must both have the same radii. The altitude of the entry and exit horizontal lines need not be the same and the figure must not be downgraded if they are different.

When rolls are combined with Family 6 figures, there must be an equal length of line before and after the roll(s). In the vertical downline, the aircraft must attain a vertical attitude and establish a downline before starting the roll(s).



 Aircraft "cheating" by changing attitude to favor type of slide desired. Aircraft position just before wheels up tailslide.



In summary, the aircraft must make a smooth and steady transition up to vertical flight, the wings must stay level in relation to the horizon, and the aircraft must come to a complete stop in this attitude. After sliding vertically backward the required amount, it must fall through in the appropriate direction without dropping a wing or the nose moving off axis, and recover on the same plane as that of entry. After completion of this, it must again project the 90 degree down line before transitioning into horizontal flight with a quarter loop of radius equal to the entry quarter loop.

#### **FAMILY 7**

#### Loops, Vertical S's, and Figure 8's

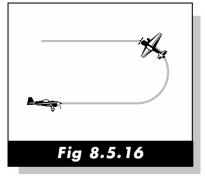
The size of a loop is not a grading criterion. It will vary according to the flight characteristics of the aircraft. A small loop is not graded any higher or lower than a large loop, but any variation to the radius will downgrade these figures.

#### FAMILY 7.1 - 7.4 Half-Loops With Rolls

The half-loops in this sub-family must be wind-corrected for a constant radius.

When a half-loop is preceded by a roll or rolls, the halfloop follows immediately after the rolls without any visible line. Drawing a line requires a downgrade in accordance with 8.4.2(c). Should the half-loop begin before the roll is completed, the judge must downgrade the figure one (1) point for every five (5) degrees of half-loop flown on which the roll was performed.

The half-loop followed by a roll is also flown with no line between the half-loop and roll. Drawing a line requires a downgrade in accordance with 8.4.2(c). Should the roll begin before the half-loop is completed, the judge must downgrade the figure one (1) point for every five (5) degrees of half-loop on which the roll was performed (Fig 8.5.16).



· Aircraft rolls 5 degrees early before reaching horizontal flight. Deduction of one point is given.

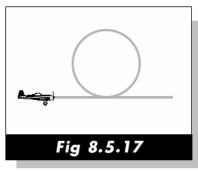


## Criteria for Judging Aerobatic Figures

## FAMILY 7.5 - 7.6 Full Loops

All full loops must be wind corrected to have a constant radius. This wind correction is only with regards to the roundness of the loop and not for the effect of any crosswind on the figure. Therefore, no deduction is given if the finish point is displaced relative to the start point in a direction perpendicular to the plane of the loop. Full loops must also begin and end at the same altitude or they will be downgraded (Fig 8.5.17).

Loops must be flown with no visible crabbing and wings must be level at all times. The one (1) point for every five (5) degrees rule holds for both these cases.

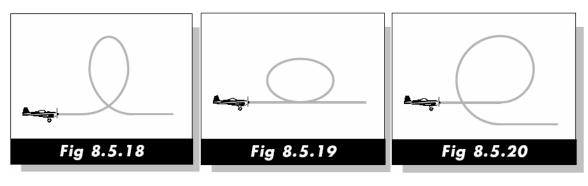




If there is a roll or rolls at the apex of the loop, it must be centered in the loop and flown on the arc of the loop itself. Flying the roll on a line at the apex of the loop is at least a two (2) point downgrade. If the roll is not centered, it must be downgraded one (1) point for every five (5) degrees of the arc that it is off center.

To better quantify deductions for irregularity in the radius of looping figures, the Judge divides the loop into quadrants. Any variation in the radius from one quadrant to the next can be downgraded a fixed number of points depending on the magnitude of the variation. The goal of each Judge is to develop a reproducible method to judge all loops with the same criteria.

A common error is for the vertical diameter of the loop to be larger than the horizontal diameter. This is often called an "L" shaped loop (Fig 8.5.18), Less common are loops with a horizontal diameter greater than the vertical. This is called an egg-shaped or pumpkin-shaped loop (Fig 8.5.19). Another common error is in varying the radius of the final quadrant performing an "e" shaped loop (Fig 8.5.20). Whatever method is used, standard downgrades must be applied for each of these errors. Additional downgrades must be applied based on the magnitude of variation.



- "L-shaped" loop
- "Egg-shaped" loop
- "e-shaped" loop



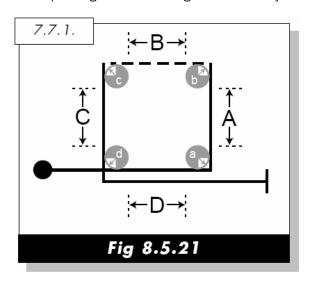


## **Criteria for Judging Aerobatic Figures**

#### FAMILY 7.7 - 7.10 Square, Diamond and Octagon Loops



Square, Diamond, and Octagon loops are flown as hesitation loops with lines of equal length and partial loops of equal radii. All horizontal lines are judged on flight path while vertical and diagonal lines are judged on aircraft attitude. As such, except in a windless condition, the judge must never expect to see these figures closed. Grading of Square and Octagon loops must continue until the last horizontal line is drawn equal to the length of the first line of the figure (Fig 8.5.21). In the case of a short final horizontal line, a deduction for the unequal line length must be given according to the schedule in 8.4.1(f). Should the final line of the square or octagonal loop be completely missing, a four (4) point deduction would apply to the loop with a further downgrade of one (1) point on the subsequent figure for a missing horizontal entry line.



- Line length A=B=C=D (length of line C is extended for illustration purposes.)
- Grading does not stop until D=A

Where rolls are flown on the Square or Diamond loops, they must be centered on the line.

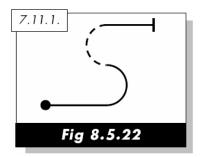


In a properly flown hesitation loop, the judge will see changes of angular velocity in all the partial loops, and variations of time taken to draw the length of each interior line. Judges must not fixate on line length only, as a frequently seen error in hesitation loops is for the pilot to allow the size of the partial loops to vary according to airspeed

#### **FAMILY 7.11 – 7.12 Vertical S's**

These figures are accomplished with two joined half-loops flown in opposite directions (Fig 8.5.22). Look for both half-loops to have the same constant radius. The two half-loops must be flown as a continuous looping figure when there is no roll between the half-loops.

When a roll is performed between the half-loops, there is no line before or after the roll. However, the roll is flown on a horizontal line which begins the instant the first half-loop is finished. As soon as the roll is finished, the next half-loop must begin immediately. Adding a line at either of these points is at least a two (2) point deduction depending on the length of the line.



Vertical S



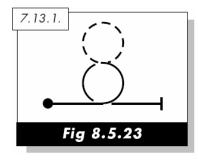
## **Criteria for Judging Aerobatic Figures**

#### **FAMILY 7.13 - 7.18**

#### Vertical 8's

These figures are performed by flying two loops, one above the other. Sub-family 7.13 - 7.16 is composed of two loops, both above or both below the entry altitude. Sub-family 7.17 - 7.18 is composed of one loop above and one loop below the entry altitude. In either case, the entry and exit altitudes must be the same.

When a roll is performed between the loops, there is no line before or after the roll. However the roll is flown on a horizontal line which begins the instant the first loop is finished. As soon as the roll is finished, the next loop must begin immediately. Adding a line at either of these points is at least a two (2) point deduction depending on the length of the line. These figures are to be graded



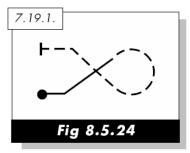
Vertical 8

using the same criteria as full loops. Additionally, both loops must be of the same size. Unless there is a roll between the loops, they must be directly above one another (Fig 8.5.23).

#### **FAMILY 7.19 - 7.22**

#### Partial 8's

Sometimes referred to as "Goldfish", the entry,  $\frac{3}{4}$  loop, and exit radii in these figures must all be identical. The entry and exit lines are judged with reference to the 45 degree attitude, not flight path. Any rolls on the 45 degree lines must be centered on that line. It is not required that the lengths of the 45 degree lines bear any strict relation to the diameter of the three quarter loop. That is, the entry and exit altitudes need not correspond to the altitude limits of the loop (*Fig* 8.5.24).



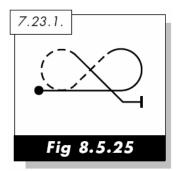
Partial 8 or "Goldfish"



#### **FAMILY 7.23 – 7.30** Horizontal 8's

Both loops must be the same size and the lines between the loops flown at exactly 45 degrees attitude. This means that only if there is no wind will they intersect at the exact midpoint of the eight. If there are rolls of any variety, they will only occur on the 45 degree lines and be positioned so that the lines before and after the roll are of equal length. For deductions for unequal line length, see 8.4.1(f).

The start and finish of the figure and the bottoms (or tops if the figure is reversed) of the two loops must be at the same altitude. However, if there are multiple rolls flown on the last 45 degree line, that line may project above or below the looping portions and exit at a different altitude than the entry altitude of the figure.



Horizontal 8



All part-loops between 45 degree and horizontal lines must have the same radii as the loops of the Horizontal 8 itself. A common fault is to fly these part-loops as drawn in the catalog symbol, which means with a corner. This must be downgraded (*Fig* 8.5.25).



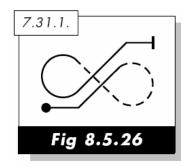
#### **Criteria for Judging Aerobatic Figures**

#### **FAMILY 7.31 – 7.38**

#### **Combination 8's**

Besides possessing the unique characteristic of containing three 45 degree lines on which rolls may potentially be placed, this family can be thought of as two linked Partial 8's (sub-families 7.19-7.22).

Radii of the entry/exit 1/8 loops and the two 3/4 loops must all be equal. Each of the 45 degree lines may be of different lengths, but any rolls placed on them must be centered. The two 3/4 loops need not occur at the same altitude, nor is there any strict relationship between the horizontal entry/exit altitudes and the altitude limits of the two 3/4 loops (Fig 8.5.26).



Combination 8

#### **FAMILY 8**

#### **Combinations of Lines, Loops and Rolls**

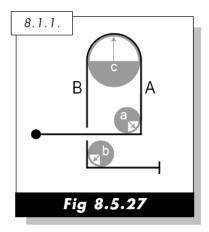
Although some of the figures in this Family appear to be exotic, there are no new judging criteria for these figures. These figures are combinations of horizontal, vertical, and 45 degree lines as well as partial loops of varying degrees. The judging criteria for these lines and loops are unchanged. What is left to discuss are the specific judging criteria for the combinations of these lines and loops.

#### **FAMILY 8.1 – 8.28**

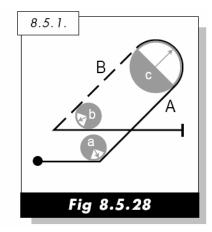
## **Humpty Bumps**



These figures, whether vertical or performed with 45 degree lines, are judged as combination of lines and loops. For all these figures, the radii of the first and last partial loop must be equal. However, the half loop in the middle of the figure can be of a different radius (Fig 8.5.27 & 8.5.28). These half loops must still have a constant radius from the time they depart the vertical or 45 degree line. This requires a change in angular velocity during the half loop.



 Radius a = b but c does not have to equal a or b.



• Length of line A does not need to equal B.



## **Criteria for Judging Aerobatic Figures**

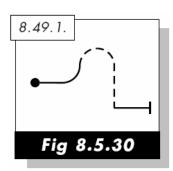
FAMILY 8.29 – 8.48 FAMILY 8.51 – 8.54

# Loops, Reverse Half Cubans, Loops, Half Cubans

In these figures, all partial loops must have the same radii. When the looping portion of the figure is immediately preceded or followed by a roll or rolls, there must be no visible line between the roll and loop elements. Drawing a line requires a downgrade of at least one (1) point depending on the length of the line drawn. This criterion is not meant to imply that one element (roll or loop) must start before the preceding element is completely finished. A brief hesitation between elements (similar to opposite rolls) must not be downgraded. The rolls on vertical and 45 degree lines must be centered. If there is a roll or rolls at the apex of the loop (Families 8.29-8.30, 8.33-8.36, 8.39-8.40, and 8.43-8.46), the roll must be centered in the loop and flown on the arc of the loop itself. Flying the roll on a line at the apex of the loop is at least a two (2) point downgrade. If the roll is not centered, it must be downgraded one (1) point for every five (5) degrees of the arc that it is off center.

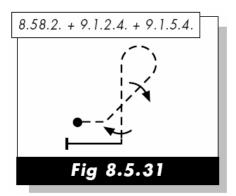
FAMILY 8.49 - 8.50 FAMILY 8.55 - 8.56

#### **Multiple Looping Combinations**



When 1/4, 1/2 and 3/4 loops join each other in these subfamilies, their radii must be equal and there is no line between the loops. A line drawn would be a minimum two (2) point deduction depending on the length of the line (Fig 8.5.30). Any rolls on the vertical line must be centered. In these figures, all partial loops must have the same radii with the exception that the final 1/4 loop that returns the aircraft to horizontal flight must have a reasonable radius, but need not match the other looping radii.

# FAMILY 8.57 – 8.72 Teardrops



In these figures, all partial loops must have the same radii. The rolls on vertical and 45 degree lines must be centered. Angles drawn in the FAI Aerobatic Catalogue, such as in figure 8.58.2., are to be flown as partial loops. In the case of the figure shown in the illustration to the left (Fig 8.5.31) a 3/8 outside loop is flown followed by an inverted 45 degree line up with a 360 degree roll. Then an outside 5/8 loop is flown and a vertical line down on which there is another 360 degree roll. Finally a quarter loop is flown bringing the aircraft back to upright horizontal flight.



## **Criteria for Judging Aerobatic Figures**

#### **FAMILY 9**

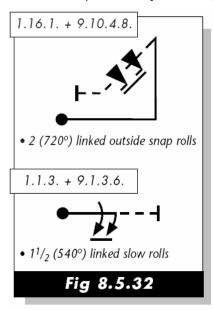
#### **Rotational Elements**

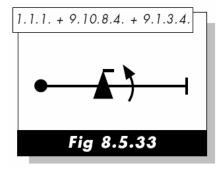
Rolls (Family 9.1-9.10) may be performed on horizontal, 45 degree or 90 degree lines; on complete loops, between part-loops; between part-loops and lines; and following spin elements.



They may be 1/4, 1/2, 3/4 or a full 360 degrees in their rotation, up to two consecutive full rolls. In all cases, the same criteria apply: the rate of roll must be constant throughout the roll(s). The aircraft must continue to project, during the rolling portion, the prescribed plane and direction of flight.

Multiple rolls may be linked, un-linked, or opposite.

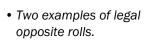


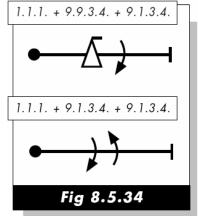


- (1) When rolls are in continuous rotation, the tips of the symbols are linked by a small line. When flying linked rolls there is no pause between them (Fig 8.5.32).
- (2) Unlinked rolls must be of different types, the two types being defined as follows:
  - (i) Aileron rolls (slow rolls and hesitation rolls)
  - (ii) Snap rolls (positive and negative)

No line links the symbols, though their tips are drawn pointing in the same direction (i.e., on the same side of the line). They must have a brief but perceptible pause between them, and they are to be flown in the same direction of rotation (*Fig* 8.5.33).

(3) Opposite rolls may be either of the same or different type. In opposite rolls, the tips of the symbols are drawn on opposite sides of the line, indicating they are to be flown in opposite directions of rotation. The pilot may elect to fly the first roll in either direction, but the second roll must be opposite direction to the first. Opposite rolls, including those in rolling turns, must be flown as one continuous maneuver — the brief pause between opposite rotations must be minimal (Fig 8.5.34). If the two rolls are of the same type, they must be flown in opposite direc-tions if they are not linked.

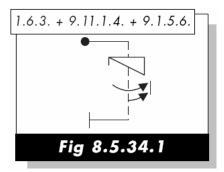




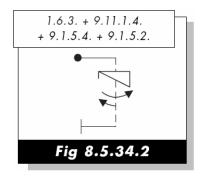


## **Criteria for Judging Aerobatic Figures**

(4) Either aileron or snap rolls may follow spin elements (Family 9.11 or 9.12). When a spin and a roll are combined on the same vertical downline, they will always be unlinked; may be flown either in the same or opposite direction, as shown by the position of the tips of the symbols on the flimsy; and the combination may not exceed two rotational elements. For example, it would be illegal to combine two opposite direction aileron rolls with a spin element (Figs 8.5.34.1 and 8.5.34.2).



 Legal – As drawn, spin and roll elements must be flown in opposite direction.



 Illegal – more than two rotational elements.

## FAMILY 9.1 Slow Rolls

The penalty for varying the rate of roll is one (1) point per variation. Any stoppage in the slow roll that could result in its being considered a hesitation roll would zero (0) the figure.



The finish of the roll must be as crisp and precise as possible. Coming to a slow finish in fact represents a change in the rate of roll and must be penalized accordingly.

The wings must stop precisely after the desired degree of rotation and not go past the stop point and then return. This is referred to as "bumping the point". A deduction of 0.5 point to one (1) point is given depending on the severity of the "bump".

# FAMILY 9.2 – 9.8 Hesitation Rolls

These rolls are judged on the same criteria as the slow roll, only the aircraft stops rotation during the roll for a pre-stated number of times, i.e., 2, [3 (Glider only)], 4 or 8. The rate of the roll and the rhythm of the hesitations must be constant throughout with the aircraft projecting the pre-stated plane and direction of flight.



The pauses will be of identical duration and the degree of rotation correct between each pause: 180 degrees, 120 degrees (Glider 3-point), 90 degrees, or 45 degrees. Each pause of a hesitation roll must be clearly recognizable in every case, but it is especially important that in poor visibility or at high altitude, the competitor pauses long enough to make them recognizable to the Judges. If a pause is not recognizable, the figure is graded a zero (0).

For hesitation rolls, the second digit in the catalog number indicates the number of points: Family 9.2 is 2-point rolls; Family 9.4 is 4-point rolls; and Family 9.8 is 8-point rolls.

CHAPTER 8 8.23 REV. 16.0 1/05

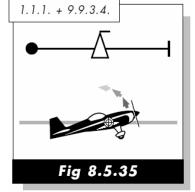


## **Criteria for Judging Aerobatic Figures**

## **FAMILY 9.9**

#### **Positive Snap Rolls**

Snap rolls represent one of the greatest challenges to judges. This is primarily due to two factors: (1) the "snapping" characteristics of different types of aircraft are unique; and (2) snap rolls are a high energy maneuver that occur very quickly.



 Aircraft's nose must break towards the pilot in a positive snap.

The judge must see two things to determine that a snap roll has occurred. The nose must depart the flight path in the correct direction and autorotation must be initiated. If the judge does not observe both events, the figure must be given a zero (0).

For a positive snap roll, the nose must move away from the wheels (Fig 8.5.35). This puts the aircraft's wings near the critical angle-of-attack. Either shortly after the nose moves, or simultaneously with the nose movement, the aircraft must be seen to yaw, thus initiating a stall of one wing and subsequent autorotation. If any movement about the longitudinal (roll) axis is observed before the nose departs the line of flight, the figure is downgraded one (1) point per five (5) degrees.

Throughout the snap roll, the main axis of the snap roll's rotation must be in the correct plane and direction of flight. However, the type of motion (angle-of-attack and angular velocity) displayed around the main axis of autorotation differs between

aircraft types (much as each type of aircraft has different spin characteristics). If the character of the snap roll changes during the figure, the figure is downgraded (See Family 9.1). A changing rate of rotation or the nose moving more onto the flight path (like a slow roll) is the most often observed change in character. But for all aircraft types, the criteria for stopping the snap roll is the same: the attitude before starting the snap roll and in the instant of stopping it must be identical and must correspond to the geometry of the basic figure on which the snap roll is performed.



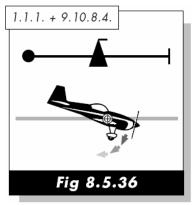
Snap rolls must be observed very carefully to ensure that the competitor is not "aileroning" the aircraft around its longitudinal axis. Aerobatic aircraft with very high rates of roll can occasionally fool a judge in the execution of snap rolls. The movement of the aircraft's nose departing the flight path prior to autorotation is a good clue to the proper execution of a snap roll. As always, the competitor is given the benefit of the doubt, but if a judge is certain that a proper snap roll has not been executed, a zero (0) is given. Another common error is for the aircraft to autorotate, but to not stay in autorotation until the end of the figure. In this case, a deduction of one (1) point for each five (5) degrees of rotation remaining when the autorotation stops must be made. If autorotation ends with more than 45 degrees of rotation remaining, even if the roll is completed with aileron, the snap roll is zeroed.



## **Criteria for Judging Aerobatic Figures**

#### **FAMILY 9.10**

#### **Negative Snap Rolls**



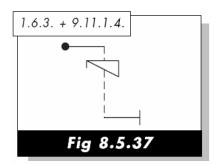
 Aircraft's nose must break flight path away from the pilot in a negative snap. For negative snap rolls, all criteria stated for positive snap rolls apply except, of course, that the aircraft is in a negative, rather than positive, angle-of-attack during autorotation. Therefore, in a negative snap roll the nose of the aircraft will move toward the wheels as it departs the line of the aircraft's flight path (*Fig* 8.5.36). This direction of motion must be observed very carefully, since it is the defining characteristic that differentiates a negative snap roll from a positive snap roll. As with positive snap rolls, if the nose does not move in the correct direction, it is not a negative snap roll and the figure must be given a zero (0).

## **FAMILY 9.11 – 9.12**

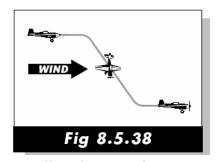
#### **Spins**

Spin elements may be placed on a number of Family 1 and Family 8 figures (where so indicated by the optional spin symbol); however, all spins begin from horizontal flight. When the aircraft stalls, the center of gravity will drop from wings-level horizontal flight. It should be noted that an aircraft has forward inertia as the aircraft decelerates through stall speed.

This appearance is more pronounced when the figure is performed downwind, and is decreased when performed into the wind. This change in appearance is not a grading criterion (Fig 8.5.38).



• One turn spin figure as drawn.



 Effect of wind and forward inertia on flight path during one turn spin (effect exaggerated).

When the aircraft stalls, the aircraft must simultaneously move around all three flight axes: (1) the nose will pitch toward the ground; (2) the nose will yaw in the direction of spin; and (3), the wing tip will drop in the direction of the spin. Failure to achieve simultaneous motion about all three axes will be downgraded one (1) point per five (5) degrees of deviation on each axis. For example, if



## **Criteria for Judging Aerobatic Figures**

10 degrees of pitch and 10 degrees of roll are observed before any motion about the yaw axis is seen, a four (4) point deduction would be made.



If the aircraft never stalls, it is apparent that it cannot spin, and a zero (0) must be given. "Simulated" spins where snap rolls or other techniques are offered as spin entries will also be seen. Regardless of the entry technique, if the judge believes the aircraft did not stall prior to spin autorotation, the figure must be zeroed.

After completion of the prescribed number of turns, the aircraft must stop rotating precisely on the pre-stated heading, then a 90 degree down, wings-level attitude must be seen. It is acceptable for the pilot to achieve the wings-level, vertical down line in either of two ways: Immediately after rotation stops, the nose is pitched to the vertical down line and the wings are brought to the level attitude; or, the vertical down line and wings-level attitude are achieved as the pilot halts the rotation, such that the prescribed number of turns, vertical down line, and wings-level attitude are all achieved simultaneously. Judges must be careful not to confuse this "blended" recovery with aileroning the final portion of the spin rotation. Grading criteria for the basic figure being flown then resumes.

If a roll follows a spin, there must be a brief, but perceptible pause (similar to unlinked rolls) between the spin and the roll. Because there is no vertical line before the spin, there is no criterion to center either a spin element alone or a spin-roll combination on the vertical downline. Be alert for early stopping of the stalled autorotation followed by "aileroning" to the pre-stated heading. In this case, a deduction of one (1) point for every five (5) degrees of "aileroning" must be applied. For example, in a one-turn spin the autorotation is observed to stop after 345 degrees of rotation and the ailerons are used to complete the rotation. The highest score this spin could receive is a 7.0.

No account is to be taken of the pitch attitude of the aircraft during autorotation, as some aircraft spin in a nearly vertical pitch attitude while others spin quite flat in conventional spins. A constant rate of rotation is also not a judging criterion.

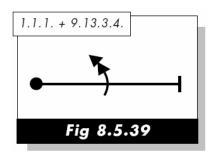
In all spins the grading criteria are:

- 1. A clean breaking stall in horizontal flight.
- 2. Fully-stalled autorotation.
- 3. Stopping on pre-stated heading.
- 4. 90 degrees down, wings-level attitude after stopping on heading.

#### **FAMILY 9.13**

#### **Super Slow Rolls**





These figures occur only in Glider flights and are judged by the same criteria as Family 9.1 (Slow Rolls). The rate of rotation must be at least 10 seconds per 360 degrees of rotation (Fig 8.5.39). Timing will be done at the Chief Judges station.



## **Criteria for Judging Aerobatic Figures**

# **8.6 PRESENTATION**

Just as a musical symphony is more than a simple collection of perfectly played notes, an aerobatic sequence must be more than merely flying a set of geometrically precise figures. The very best flights will also exhibit attributes such as the placement of figures for optimum judging, balance within the performance zone, and harmony. In short, presentation.

The Presentation mark is based on the judge's overall impression of the sequence and has a range of possible scores from 10 to 0 in 0.5 increments. The exact method used to determine the Presentation mark is left to the individual judge using the guidance provided in the paragraphs below. More important than the particular methodology chosen is the consistent application of that methodology to every pilot flying the program.

To determine the Presentation mark, the judge must remain alert to elements within the sequence beyond the technical execution of each figure. The most basic of these elements is the placement of individual figures and the sequence as a whole in relation to the boundaries of the aerobatic box.

The sequence should be presented in such a manner that it achieves a sense of balance to the right and left of the Y axis. While a Known or Unknown program may limit the pilots' choices, the best presentation is the one which accomplishes the best balance given the sequence being flown. A judge must not make allowances for difficult sequences or wind, but merely judge the final result as presented by each pilot. For example, downgrades must be given to the pilot who misjudges the headwind and flies the majority of the sequence in the downwind side of the box.

Some maneuvers can be adequately seen and appreciated by the judges no matter at what distance they are flown from the judging line. Others are best viewed at a greater distance and still others may be more accurately judged up close. The best pilot is the one who plans and flies each sequence in such a manner that every figure is presented at its optimum viewing distance.

Placing a figure for optimum judging not only concerns distance, but also altitude. Compromises in safety can never be tolerated, but within the limits for each category, the best pilot will select combinations of altitudes and distance to present each figure at the best viewing angle for the judges. An example of poor placement which must be downgraded is the pilot who misestimates the crosswind component and flies a significant portion of the sequence either near the front or back edge of the box.

Beyond placement and balance, the best sequences will be harmonious. A flight is harmonious when the individual figures are clearly separated and follow one another at similar intervals in time. While some figures consume more time than others, a superior pilot will choose intervals between figures, and for the internal components of figures, that create a sense of rhythm and conscious pacing. This is a better presentation than one in which the timing between figures is haphazardly flown. A harmonious sequence will flow at a natural pace without very long or very short lines in between figures resulting from poor box management.

It has been noted that the Presentation mark is "subjective." That is true and it is by design. Many aspects of an aerobatic performance cannot be defined objectively and it is correct to award pilots who present a superior overall sequence and to downgrade those pilots who merely fly precise maneuvers without regard for placement, balance, harmony, and the other subjective attributes that combine to make a visually pleasing performance. The Presentation mark is simply one more tool which the judge can use to separate the top pilot from the second best and on down the rank order.



#### **Criteria for Judging Aerobatic Figures**

The judge's decision on a mark for Presentation is not a simple one. The score must take into account the placement of individual figures, the balance of the sequence taken as a whole, and the harmony of execution. As much thought must be put into assigning a Presentation mark as with any figure mark if the differences between the best and worst flights are to be fairly assessed.

# **A FINAL WORD**

In conclusion, remember that you, as a Judge, are expected to grade only against one standard, and that is perfection. The performance of the aircraft or the difficulty in performing a figure (on the basis of your personal perceptions or experience) in any given type of aircraft is not to be considered in formulating your grade.

Do not be afraid to find fault with a competitor's flying, regardless of name or reputation. As a Judge, this is your job.

CHAPTER 8 8.28 REV. 16.0 1/05



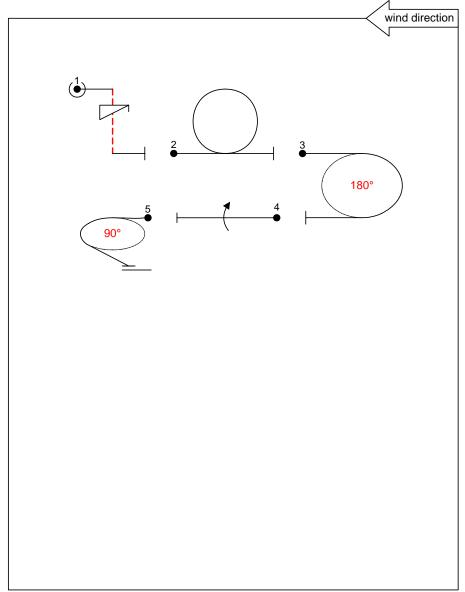
**APPENDIX 1** 

# **2005 KNOWN COMPULSORY PROGRAMS**

# PRIMARY POWER

Fig 1	1.6.3 9.11.1.4	10 5	15
Fig 2	7.5.1	10	10
Fig 3	2.2.1	4	4
Fig 4	1.1.1 9.1.3.4	2 8	10
Fig 5	2.2.3	3	3

Total K = 42



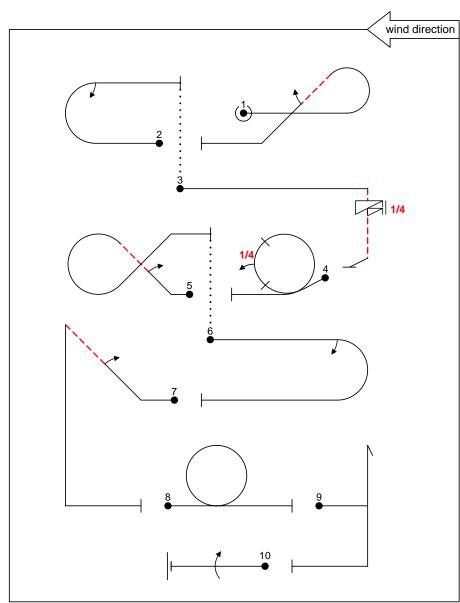


# APPENDIX 1 – 2005 Known Compulsory Programs

# SPORTSMAN POWER

Fig 1	8.42.1 9.1.4.2	10 4	14
Fig 2	7.2.1 9.1.3.2	6 4	10
Fig 3	1.6.3 9.11.1.5	10 4	14
Fig 4	0.1	16	16
Fig 5	7.20.1 9.1.2.2	14 6	20
Fig 6	7.3.3 9.1.3.2	6 4	10
Fig 7	1.14.1 9.1.2.2	12 6	18
Fig 8	7.5.1	10	10
Fig 9	5.1.1	17	17
Fig 10	1.1.1 9.1.3.4	2 8	10

Total K = 139

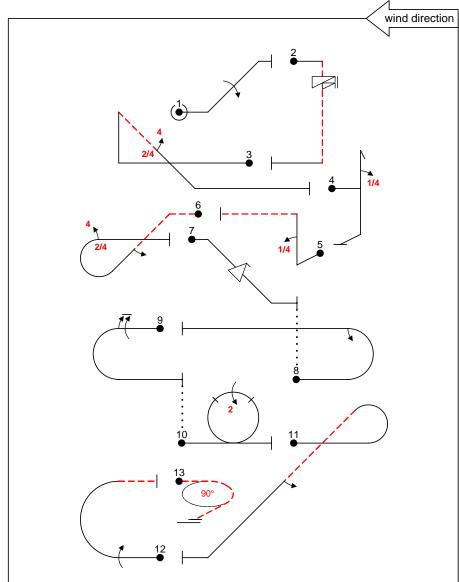




# APPENDIX 1 – 2005 Known Compulsory Programs

# INTERMEDIATE POWER

Fig 1	1.2.1 9.1.2.4	7 10	17
Fig 2	1.6.3 9.11.1.6	10 3	13
Fig 3	1.18.1 9.4.4.2	13 5	18
Fig 4	5.1.1 9.1.1.1	17 6	23
Fig 5	9.1.1.1 1.7.1	6 9	15
Fig 6	8.38.4 9.1.4.2 9.4.3.2	11 4 5	20
Fig 7	1.2.3 9.9.4.4	7 11	18
Fig 8	7.2.1 9.1.3.2	6 4	10
Fig 9	7.3.3 9.1.3.6	6 10	16
Fig 10	7.5.1 9.2.3.4	10 9	19
Fig 11	8.42.1 9.1.4.2	10 4	14
Fig 12	7.1.1 9.1.3.4	6 8	14
Fig 13	2.2.4	4	4
Total K = 201			



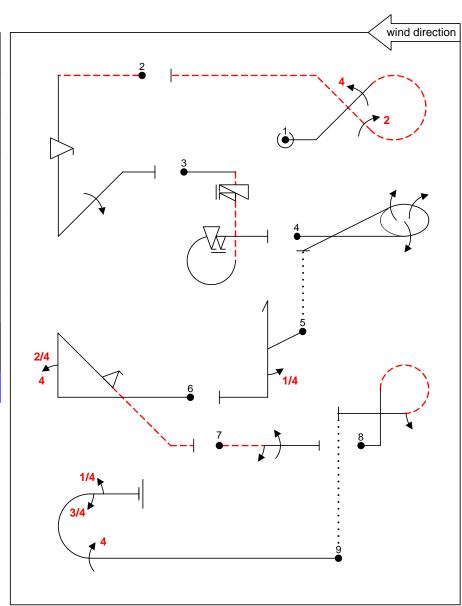


# APPENDIX 1 – 2005 Known Compulsory Programs

# ADVANCED POWER

Fig 1	7.19.1 9.4.2.4 9.2.2.4	16 13 11	40
Fig 2	1.16.4 9.9.5.4 9.1.2.4	14 11 10	35
Fig 3	8.40.3 9.11.1.6 9.9.3.6	13 3 14	30
Fig 4	2.8.3	19	19
Fig 5	5.1.1 9.1.5.1	17 2	19
Fig 6	1.19.1 9.4.1.2 9.9.4.2	16 9 11	36
Fig 7	1.1.4 9.1.3.2 9.1.3.4	2 4 8	14
Fig 8	8.40.1 9.1.3.2	14 4	18
Fig 9	7.2.1 9.4.3.4 9.1.3.3 9.1.3.1	6 11 6 2	25

Total K = 236

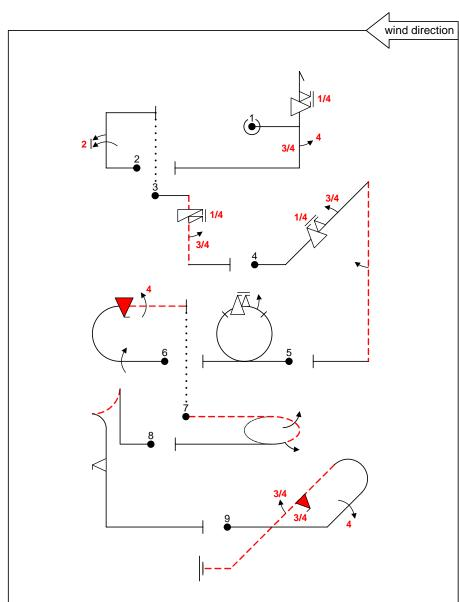




# APPENDIX 1 – 2005 Known Compulsory Programs

# UNLIMITED POWER

Fig 1	5.1.1 9.9.1.5 9.4.5.3	17 17 8	42
Fig 2	1.6.1 9.2.1.6	10 17	27
Fig 3	1.6.3 9.11.1.5 9.1.5.3	10 4 6	20
Fig 4	1.12.1 9.9.2.5 9.1.2.3 9.1.5.2	13 15 8 4	40
Fig 5	7.5.1 9.9.3.6 9.1.3.2	10 14 4	28
Fig 6	7.1.1 9.1.3.4 9.10.8.4 9.4.3.4	6 8 15 11	40
Fig 7	2.17.4	13	13
Fig 8	6.2.1 9.9.5.2	15 11	26
Fig 9	8.13.1 9.4.2.4 9.10.4.3 9.1.4.3	11 13 13 6	43
Total K = 279			





# APPENDIX 1 – 2005 Known Compulsory Programs

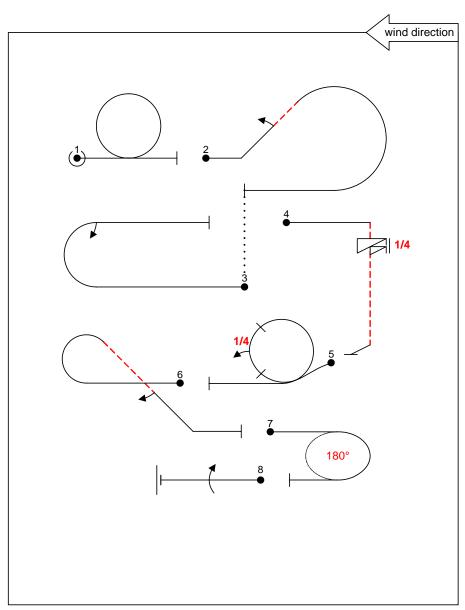
# **SPORTSMAN I**

# **GLIDER**



Fig 1	7.5.1	10	10
Fig 2	8.32.1 9.1.2.2	10 9	19
Fig 3	7.2.1 9.1.3.2	6	12
Fig 4	1.6.3 9.11.1.5	10 6	16
Fig 5	0.1	16	16
Fig 6	8.42.1 9.1.4.2	10 6	16
Fig 7	2.2.1	4	4
Fig 8	1.1.1 9.1.3.4	2 12	14
_			

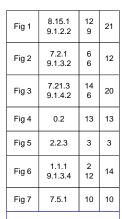
Total K = 107



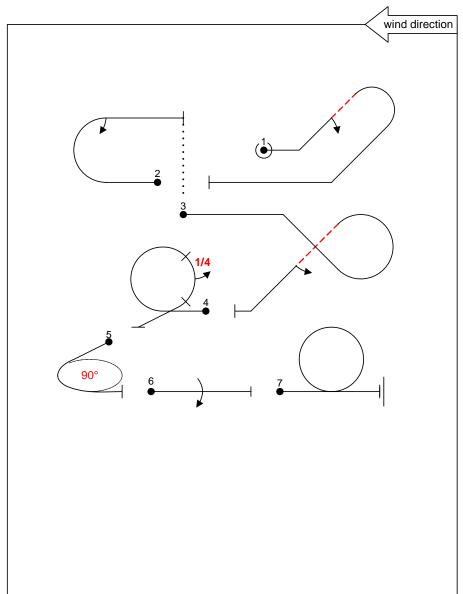


# **APPENDIX 1 – 2005 Known Compulsory Programs**

# SPORTSMAN II GLIDER











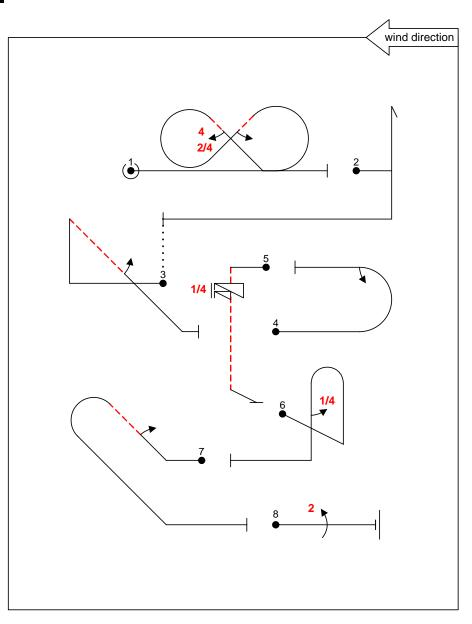
# APPENDIX 1 – 2005 Known Compulsory Programs

# INTERMEDIATE GLIDER



Fig 1	7.26.1 9.1.4.2 9.4.4.2	19 6 8	33
Fig 2	5.1.1	17	17
Fig 3	1.18.1 9.1.4.2	13 6	19
Fig 4	7.2.1 9.1.3.2	6 6	12
Fig 5	1.6.3 9.11.1.5	10 6	16
Fig 6	8.1.1 9.1.5.1	13 3	16
Fig 7	8.15.1 9.1.2.2	12 9	21
Fig 8	1.1.1 9.2.3.4	2 14	16

Total K = 150

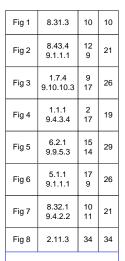




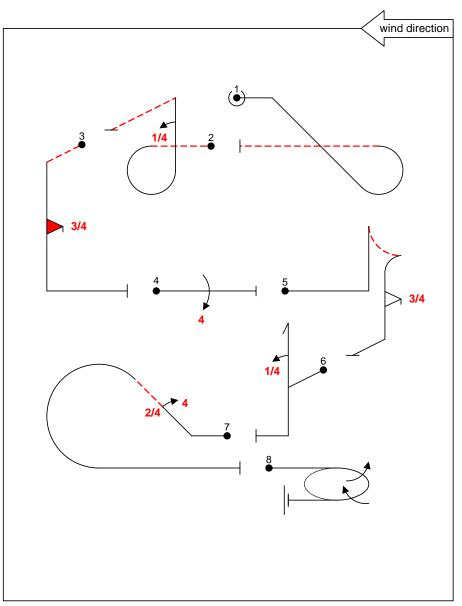
# **APPENDIX 1 – 2005 Known Compulsory Programs**

## **UNLIMITED**

## **GLIDER**











INTENTIONALLY LEFT BLANK



## **APPENDIX 2**

#### **CALCULATION OF SCORES USING TBLP METHOD**

The TBLP scoring method (a statistical process of removing intentional or unintentional judging bias) will not be used in 2005 IAC regional contests. The U.S. National Aerobatic Championships and Team selection contests will use the CIVA scoring program (ACMS), which does use the most current TBLP algorithms.

For a discussion of the process and algorithms used by the TBLP calculation in the ACMS software for that championship event, please refer to CIVA Regulations – Part One, Appendix 2. The CIVA regulations may be obtained without cost from <a href="http://www.fai.org/aerobatics/documents/">http://www.fai.org/aerobatics/documents/</a>.

APPENDIX 2 **A2.1** REV. 16.0 1/05



INTENTIONALLY LEFT BLANK



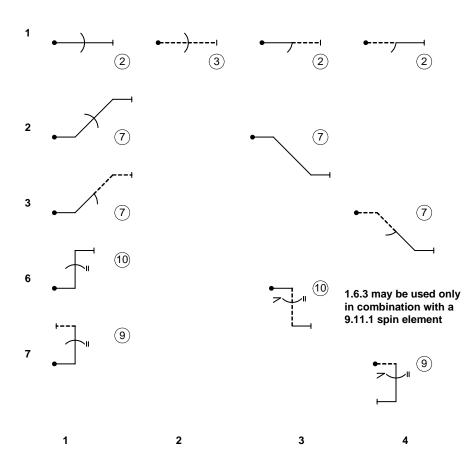
## **APPENDIX 3**

# **ALLOWABLE FIGURES FOR POWER UNKNOWNS**

# INTERMEDIATE

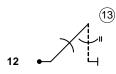
NOTE FOR ALL FAMILIES: Rolling elements may only be added where indicated. Unlinked and opposite rolls, including rolls following a spin element, are not permitted.

1.

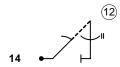




1.



13



15

16



18

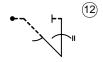
1

19

2













Figures 1.17.3 and 1.19.3 may be used only in conjunction with a 9.11.1.x spin element



3

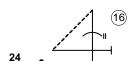


4



1.

21



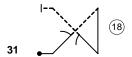


25



Figure 1.25.3 may be used only in conjunction with a 9.11.1.x spin element

30





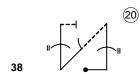
2

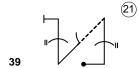


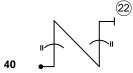
3



1.












2



Figures in column 3 may be used only in conjunction with a 9.11.1.x spin element



2.



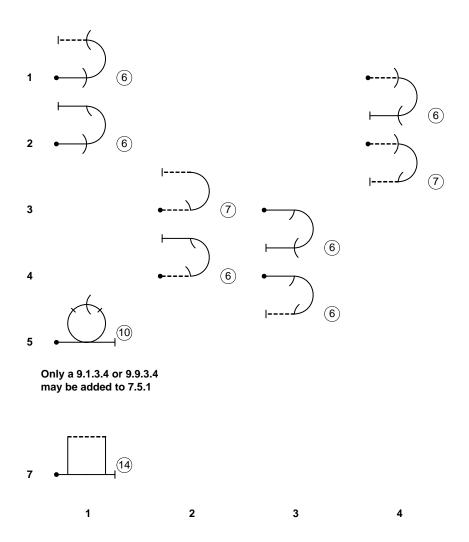
1
 1



# APPENDIX 3 – Allowable Figures for Power Unknowns

## INTERMEDIATE

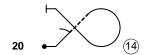
7.



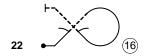
For Family 7.1 - 7.4, snap rolls are not permitted on the horizontal entry lines of figures in columns 1 and 2, nor on the horizontal exit lines of figures in columns 3 and 4.




7.




21



25





28



1










(18)



3

2

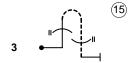


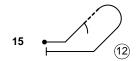
# APPENDIX 3 – Allowable Figures for Power Unknowns

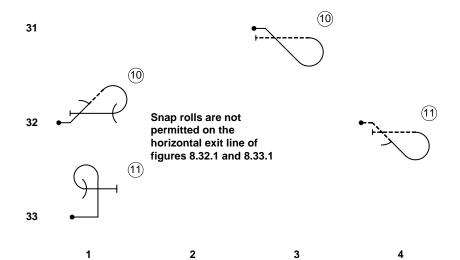
## **INTERMEDIATE**

8.





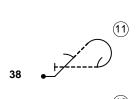






8.

37



39





40



41



42

(10)

Snap rolls are not permitted on the horizontal entry lines of figures 8.42.1 and 8.43.1



43

A maximum of one optional rolling element may be added to 8.43.1. If used, the roll at the top of the loop must be either a 9.1.3.4 or 9.9.3.4.

13

44

1

3

4

2



# APPENDIX 3 – Allowable Figures for Power Unknowns

## INTERMEDIATE

8.

48

If used, the roll at the top of the loop must be either a 9.1.3.4 or 9.9.3.4



## APPENDIX 3 – Allowable Figures for Power Unknowns

9.1		1/4	1/2	3/4	1	11⁄4	1½	1¾	2
1		6							
2	*		6		10				
3	•		4		8		10		
4	$\times$		4						
5	•	2							
		1	2	3	4	5	6	7	8



## APPENDIX 3 – Allowable Figures for Power Unknowns

9.2					1		1½		2
1	2								
2	2								
3	2				9				
4	2 🔨								
5	2								
		1	2	3	4	5	6	7	8



## APPENDIX 3 – Allowable Figures for Power Unknowns

9.4			1/2	3/4	1	11⁄4	1½	1¾	2
1	4 •								
2	4		7						
3	4		5		11				
4	4		5						
5	4								
		1	2	3	4	5	6	7	8



## APPENDIX 3 – Allowable Figures for Power Unknowns

9.8	;	1/4	1/2	3/4	1	11⁄4	1½	1¾	2
1	8								
2	8 🔨								
3	8		7						
4	8 \chi								
5	8								
		1	2	3	4	5	6	7	8



## APPENDIX 3 – Allowable Figures for Power Unknowns

### **INTERMEDIATE**

9.9		1/2	3/4	1	11⁄4	11/2	13/4	2
1	$\rightarrow \searrow$							
2	$\Rightarrow$							
3	•—			11				
4	*>			11				
5	•							

### **FAMILY 9.11 (POSITIVE SPINS)**

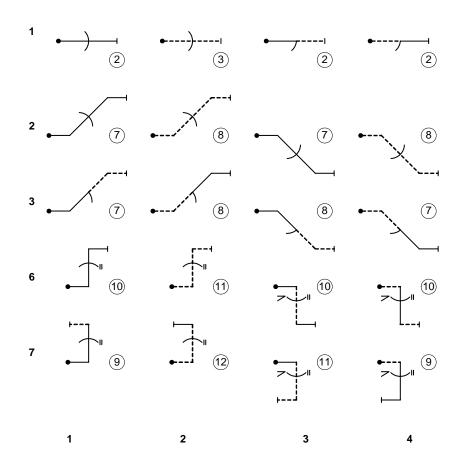
				1	11⁄4	11/2	1¾	2
1	Upr	ight Ei Line	ntry	5	4	3		
				4	5	6	7	8



### **APPENDIX 3 – Allowable Figures for Power Unknowns**

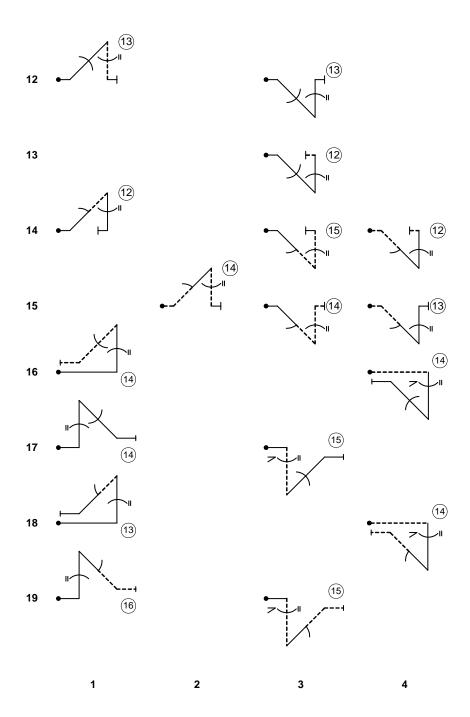
#### **ADVANCED**

NOTE FOR ALL FAMILIES: Unlinked and opposite rolls permitted only on straight, horizontal lines. Rolling elements may be added only where indicated, but are never permitted following a spin.





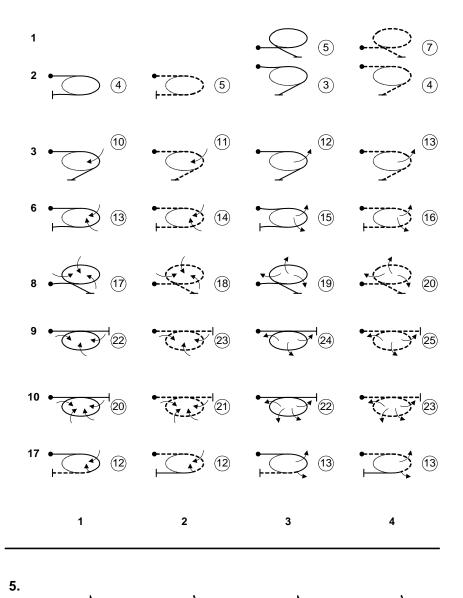
### **ADVANCED**





#### **ADVANCED**

2.

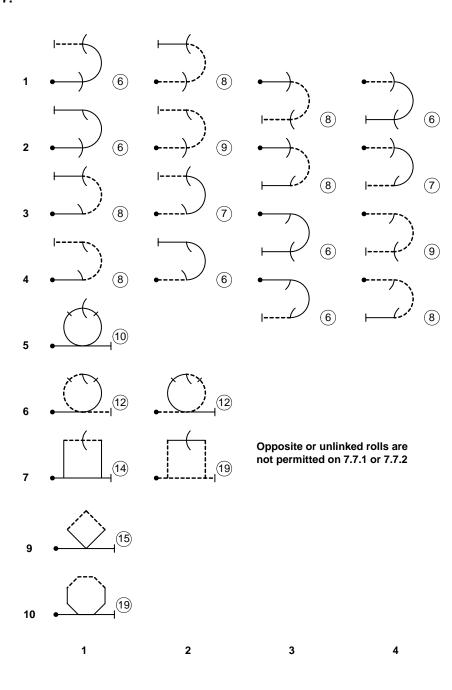


APPENDIX 3 A3.18 REV. 16.0 1/05



## APPENDIX 3 – Allowable Figures for Power Unknowns

#### **ADVANCED**

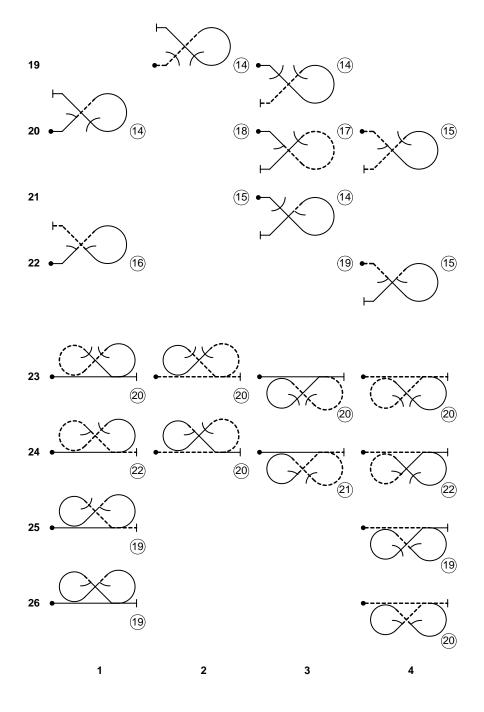


For Family 7.1 - 7.4, snap rolls are not permitted on the horizontal entry lines of figures in columns 1 and 2, nor on the horizontal exit lines of figures in columns 3 and 4.



### APPENDIX 3 – Allowable Figures for Power Unknowns

### **ADVANCED**

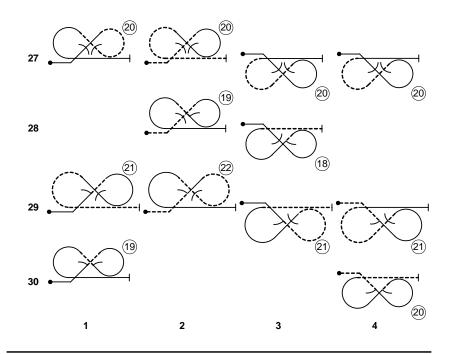


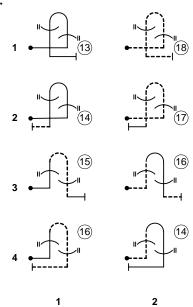


# APPENDIX 3 – Allowable Figures for Power Unknowns

### **ADVANCED**

7.

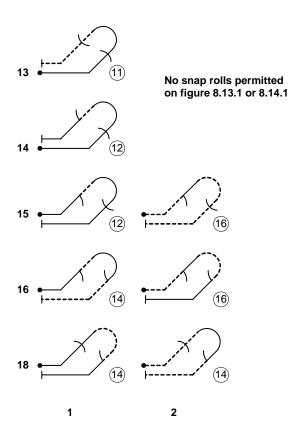






### APPENDIX 3 – Allowable Figures for Power Unknowns

### **ADVANCED**

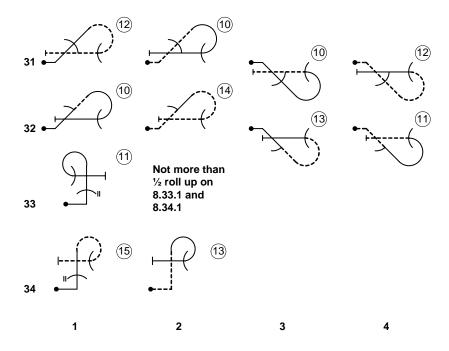




### **APPENDIX 3 – Allowable Figures for Power Unknowns**

#### **ADVANCED**

8.



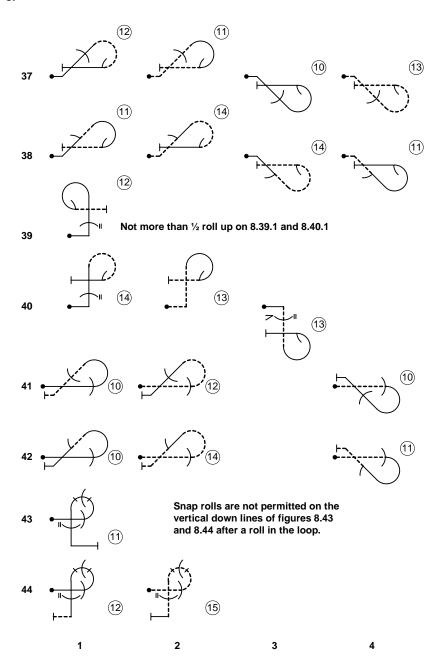
For Family 8.31 - 8.34, snap rolls are not permitted on the horizontal exit lines of figures in columns 1 and 2.



#### **APPENDIX 3 - Allowable Figures for Power Unknowns**

#### **ADVANCED**

8.



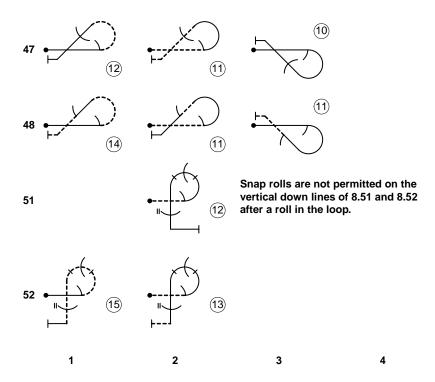
Snap rolls are not permitted on the horizontal exit lines of figures 8.37 to 8.40, nor on the horizontal entry lines of figures 8.41 to 8.44, columns 1 and 2.



### APPENDIX 3 – Allowable Figures for Power Unknowns

#### **ADVANCED**

8.



Snap rolls are not permitted on the horizontal entry lines of figures 8.47 to 8.52, columns 1 and 2.



### **APPENDIX 3 – Allowable Figures for Power Unknowns**

### **ADVANCED**

9.1		1/4	1/2	3/4	1	11⁄4	1½	1¾	2
1		6	8	10*					
2	*		6		10				
3	•		4		8		10		12
4	**		4		8				
5	+	2	4	6**					
		1	2	3	4	5	6	7	8

#### NOTES:

\* 3/4 roll up may not be followed by level fly-off \*\* 3/4 roll down may not be followed by negative recovery



## APPENDIX 3 – Allowable Figures for Power Unknowns

## **ADVANCED**

9.2					1		1½		2
1	2								
2	2				11				
3	2				9		12		15
4	2 🔨				9				
5	2								
		1	2	3	4	5	6	7	8



### **APPENDIX 3 – Allowable Figures for Power Unknowns**

### **ADVANCED**

9.4			1/2	3/4	1	11⁄4	1½	1¾	2
1	4 •		9*						
2	4		7		13				
3	4		5		11				
4	4		5						
5	4		5**						
		1	2	3	4	5	6	7	8

#### NOTES:

- \* 2/4 roll up may not be followed by level fly-off \*\* 2/4 roll down may not be followed by negative recovery



## APPENDIX 3 – Allowable Figures for Power Unknowns

## **ADVANCED**

9.8		1/4	1/2	3/4	1	11⁄4	1½	1¾	2
1	8	7							
2	8 🔨		9						
3	8		7		15				
4	8 🙏								
5	8	3							
		1	2	3	4	5	6	7	8



## APPENDIX 3 – Allowable Figures for Power Unknowns

## **ADVANCED**

9.9		1/2	3/4	1	11⁄4	11/2	1¾	2
1	$\rightarrow \searrow$							
2	$\Rightarrow$	13		13				
3	•—	11		11		14		
4	*>	11		11				
5	•	11	11					

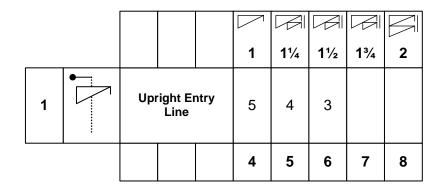
10		13						
	1	2	3	4	5	6	7	8



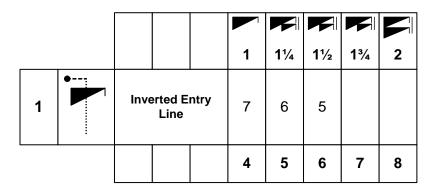
### **APPENDIX 3 – Allowable Figures for Power Unknowns**

## **ADVANCED**

### **FAMILY 9.11 (POSITIVE SPINS)**



#### **FAMILY 9.12 (NEGATIVE SPINS)**

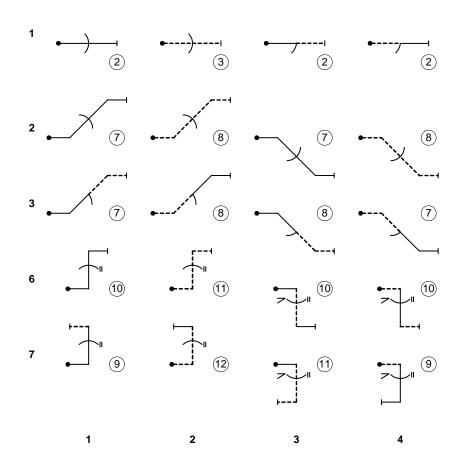




#### **APPENDIX 3 – Allowable Figures for Power Unknowns**

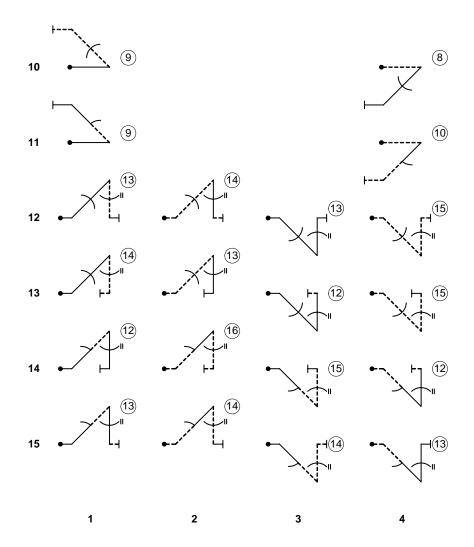
#### UNLIMITED

NOTE FOR ALL FAMILIES: Unlinked and opposite rolls permitted only on straight horizontal lines except that on vertical up lines, opposite aileron rolls may be added as long as the total extent of rotation does not exceed 450° nor the number of stops exceed 4. On vertical down lines, opposite aileron rolls may be added as long as the total extent of rotation does not exceed 360° nor the number of stops exceed 3. An aileron or snap roll element may be added after a spin.





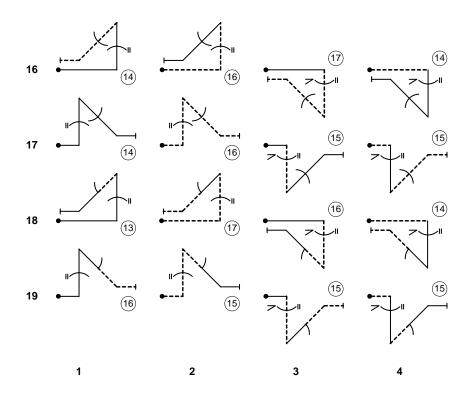
### UNLIMITED





## APPENDIX 3 – Allowable Figures for Power Unknowns

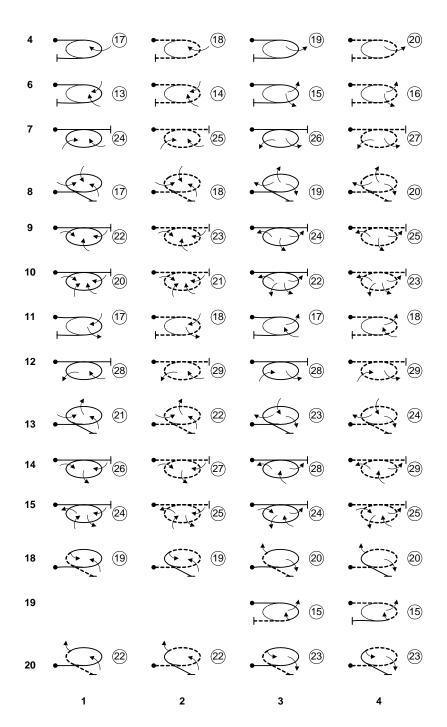
### UNLIMITED





#### APPENDIX 3 - Allowable Figures for Power Unknowns

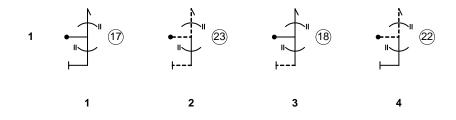
#### **UNLIMITED**

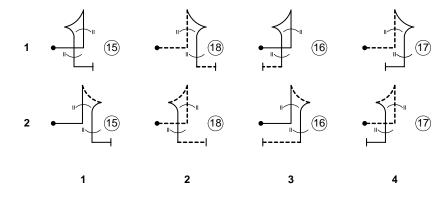




### **UNLIMITED**

5.



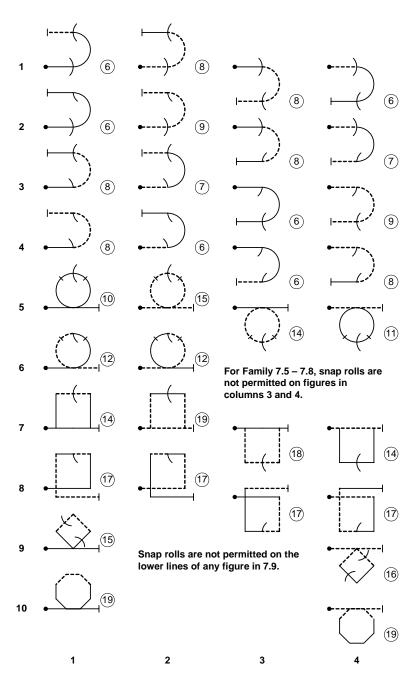


Family 6: No snap rolls allowed on upward vertical lines.



#### **APPENDIX 3 – Allowable Figures for Power Unknowns**

#### UNLIMITED

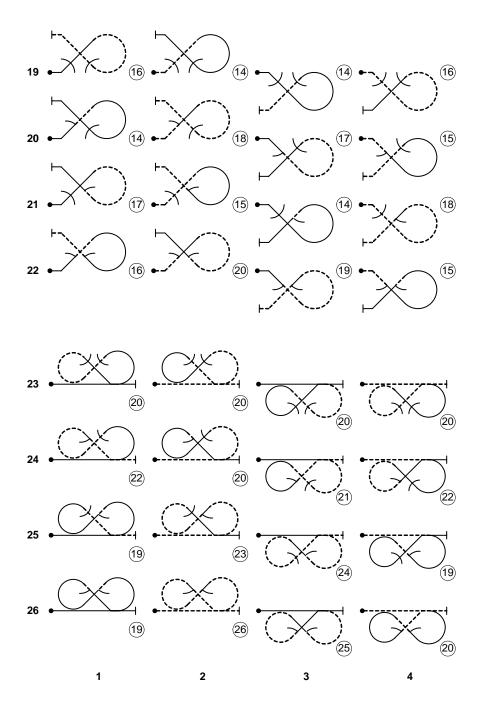


For Family 7.1 - 7.4, snap rolls are not permitted on the horizontal entry line of figures in columns 1 and 2, nor on the horizontal exit lines of figures in columns 3 and 4.



### APPENDIX 3 – Allowable Figures for Power Unknowns

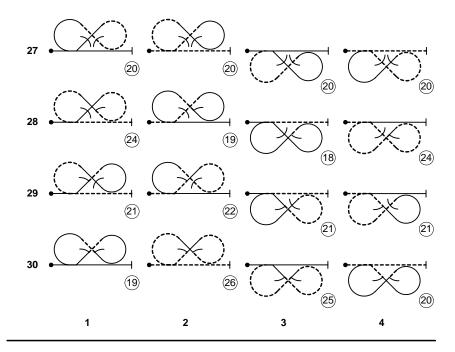
### **UNLIMITED**

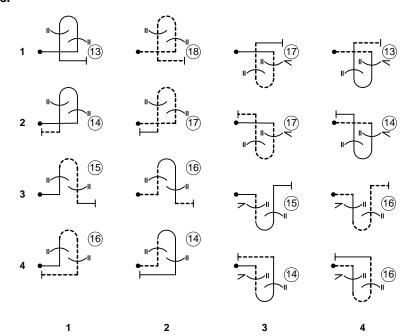




### **UNLIMITED**

7.

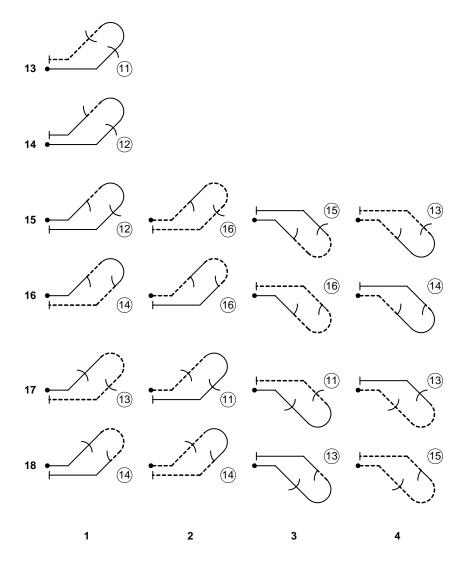






## APPENDIX 3 – Allowable Figures for Power Unknowns

### **UNLIMITED**

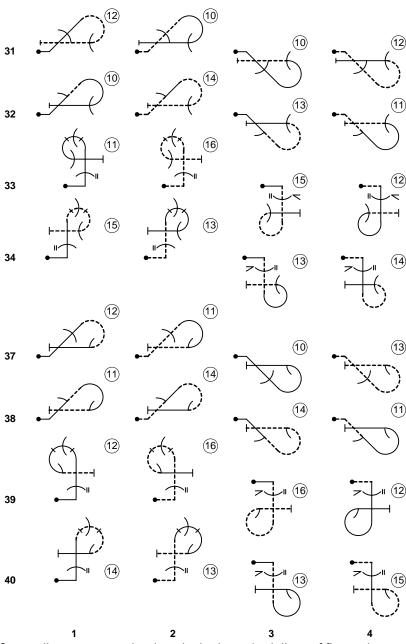




### APPENDIX 3 – Allowable Figures for Power Unknowns

#### **UNLIMITED**

8.



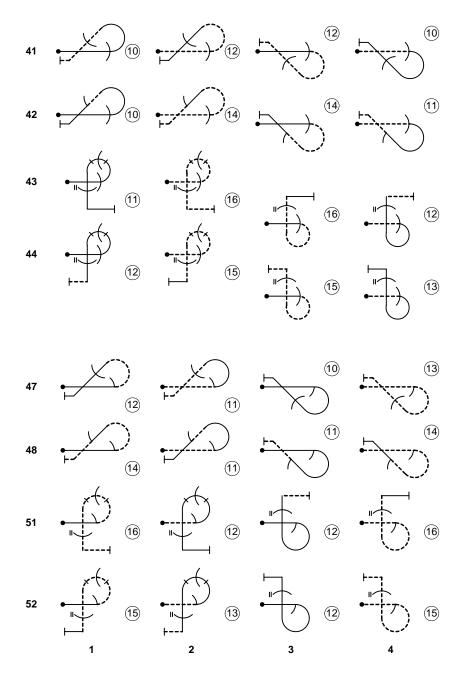
Snap rolls are not permitted on the horizontal exit lines of figures in columns 1 and 2 on this page.



#### **APPENDIX 3 - Allowable Figures for Power Unknowns**

### UNLIMITED

8.



Snap rolls are not permitted on the horizontal entry lines of figures in columns 1 and 2 on this page, nor on vertical down lines of 8.43, 8.44, 8.51, or 8.52 after a hesitation roll in the loop.



## APPENDIX 3 – Allowable Figures for Power Unknowns

9.1		1/4	1/2	3/4	1	1¼	1½	1¾	2
1		6	8	10	12	14			
2	*		6		10		12		
3	•		4		8		10		
4	**		4		8		10		
5	+	2	4	6	8				
		1	2	3	4	5	6	7	8



## APPENDIX 3 – Allowable Figures for Power Unknowns

9.2					1		1½		2
1	2 🚣				13				
2	2				11				
3	2				9		12		
4	2 🔨				9				
5	2				9				
		1	2	3	4	5	6	7	8



## APPENDIX 3 – Allowable Figures for Power Unknowns

9.4			1/2	3/4	1	1¼	1½	1¾	2
1	4 •		9	12	15				
2	4		7		13				
3	4		5		11				
4	4		5		11				
5	4		5	8					
		1	2	3	4	5	6	7	8



## APPENDIX 3 – Allowable Figures for Power Unknowns

9.8		1/4	1/2	3/4	1	11⁄4	1½	1¾	2
1	8	7	11						
2	8		9						
3	8		7		15				
4	8 📉		7						
5	8	3	7						
		1	2	3	4	5	6	7	8



# APPENDIX 3 – Allowable Figures for Power Unknowns

9.9			1/2	3/4	1	11/4	1½	13⁄4	2
1	$\neg \searrow$		15	15	15				
2	$\searrow$		13		13				
3	•		11		11		14		
4	$\stackrel{\bullet}{\swarrow}$		11		11		14		
5	•\_		11	11	11				
6	\		17	17	17				
7	<b>&gt;&gt;</b>		15		15				
8	•		13		13				
9	•		13		13				
10	•-\		13	13	13				
		1	2	3	4	5	6	7	8



# APPENDIX 3 – Allowable Figures for Power Unknowns

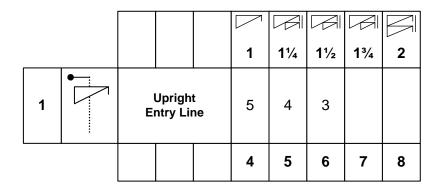
9.10	)		1/2	3/4	1	11⁄4	11/2	1¾	2
1	•		17	17	17				
2	*		15		15				
3	•		13		13		16		
4	*		13		13				
5			13	13	13				
6	<b>-</b>		19	19	19				
7	*		17		17				
8	•		15		15				
9	*		15		15				
10	<b>i</b>		15	15	15				
		1	2	3	4	5	6	7	8



# **APPENDIX 3 – Allowable Figures for Power Unknowns**



# **FAMILY 9.11 (POSITIVE SPINS)**



# **FAMILY 9.12 (NEGATIVE SPINS)**

			1	11⁄4	11/2	1¾	2
1	•	nverted	7	6	5		
			4	5	6	7	8



INTENTIONALLY LEFT BLANK



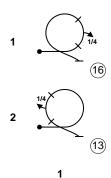
#### **APPENDIX 4**

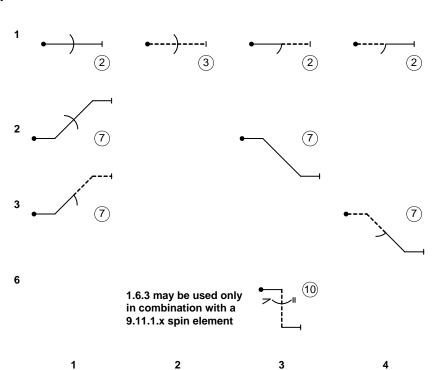
#### **ALLOWABLE FIGURES FOR GLIDER UNKNOWNS**

# **INTERMEDIATE**

NOTE FOR ALL FAMILIES: Rolling elements may only be added where indicated. Unlinked and opposite rolls, including rolls following a spin element, are not permitted.

0.






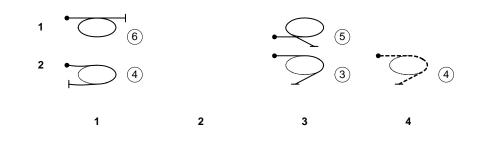


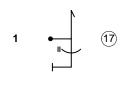
# INTERMEDIATE

1.



2.

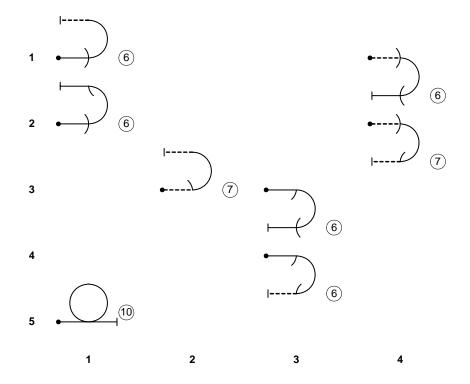






# APPENDIX 4 – Allowable Figures for Glider Unknowns

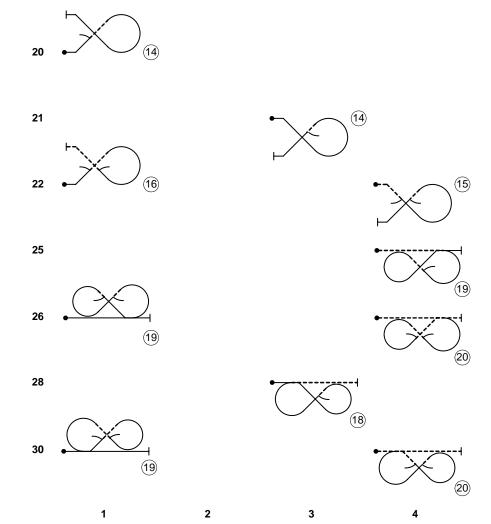
# INTERMEDIATE





# INTERMEDIATE

7.




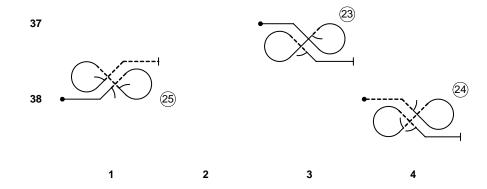
NOTE: At the sign  $\_\_\_$ , only half-rolls permitted.



# INTERMEDIATE

7.





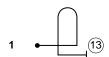
NOTE: At the sign  $\_\_\_$  , only half-rolls permitted.

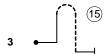


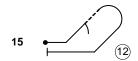
# APPENDIX 4 – Allowable Figures for Glider Unknowns

# INTERMEDIATE

8.







17

1 2 3



# **INTERMEDIATE**

8.

31



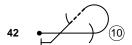


37

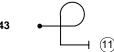


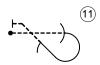


41

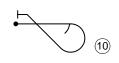












3

1

47

2



# APPENDIX 4 – Allowable Figures for Glider Unknowns

# INTERMEDIATE

9.1		1/4	1/2	3/4	1	11⁄4	11/2	1¾	2
1	4								
2	*		9						
3	•		6		12				
4	**		6						
5	+	3							
		1	2	3	4	5	6	7	8

9.2					1		11/2		2
3	2				14				
		1	2	3	4	5	6	7	8



# APPENDIX 4 – Allowable Figures for Glider Unknowns

# INTERMEDIATE

9.4			1/2	3/4	1	11⁄4	11/2	1¾	2
3	4		8						
4	4.		8						
		1	2	3	4	5	6	7	8

9.1	3		1/2		1		1½		2
3	•		8		16				
		1	2	3	4	5	6	7	8

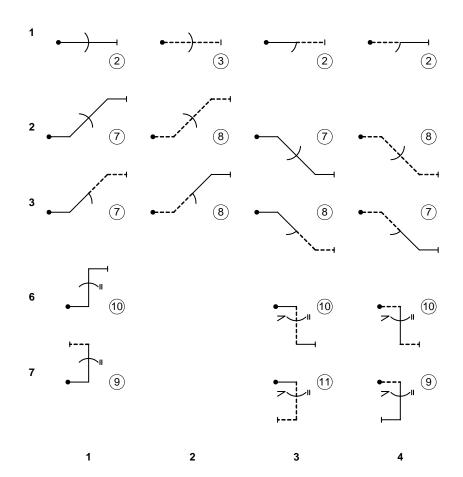
# **FAMILY 9.11 (POSITIVE SPINS)**

		1	11/4	11/2	1¾	2
1		5	6	7		
		4	5	6	7	8



# UNLIMITED

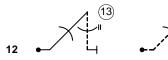
NOTE FOR ALL FAMILIES: Unlinked and opposite rolls are note permitted.



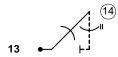


# UNLIMITED

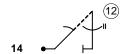
1.



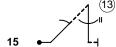








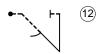


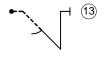




2

No vertical rolls permitted on figures in column 4

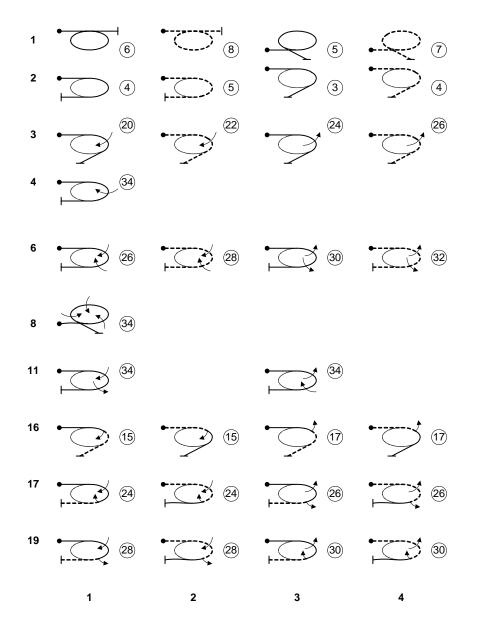






#### **APPENDIX 4 - Allowable Figures for Glider Unknowns**

#### **UNLIMITED**

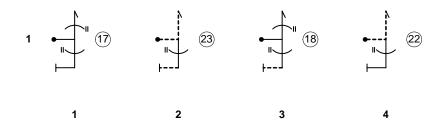




# APPENDIX 4 – Allowable Figures for Glider Unknowns

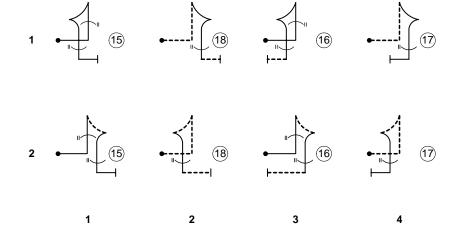
# UNLIMITED

5.



Note: Rolling elements may only be added where indicated.

6.



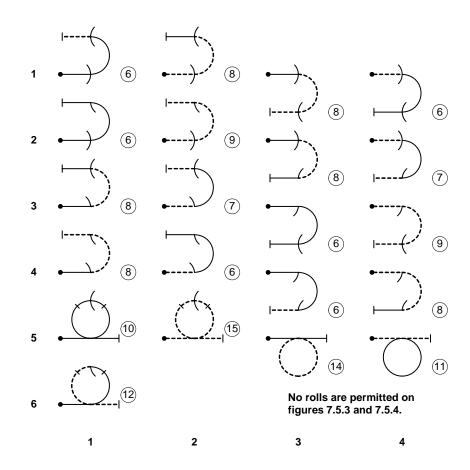
Note: Rolling elements may only be added where indicated.



# **APPENDIX 4 – Allowable Figures for Glider Unknowns**

#### **UNLIMITED**

7.



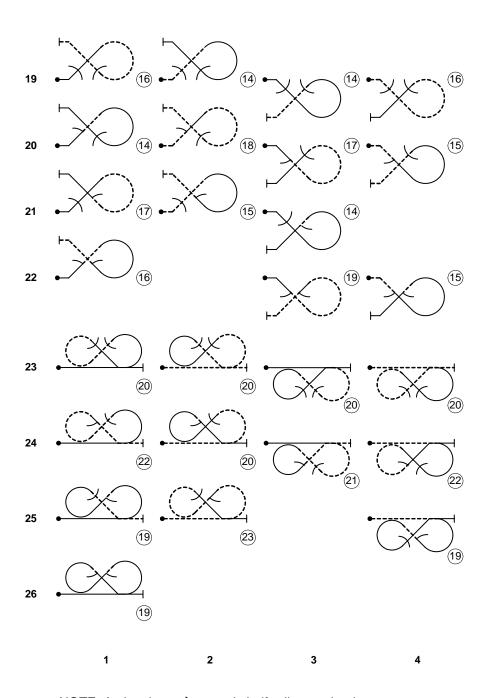
For Family 7.1-7.4, snap rolls are not permitted on the horizontal entry lines of figures in columns 1 and 2, nor on the horizontal exit lines of figures in columns 3 and 4.



# APPENDIX 4 – Allowable Figures for Glider Unknowns

# UNLIMITED

7.



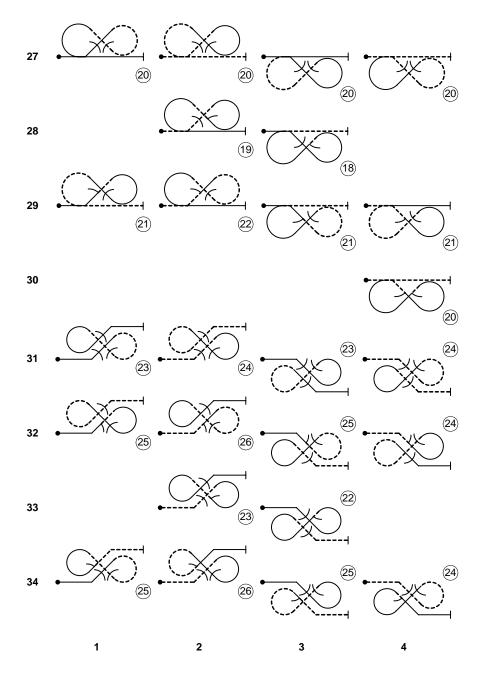
NOTE: At the sign \_\_\_\_\_, only half-rolls permitted.



# **APPENDIX 4 – Allowable Figures for Glider Unknowns**

#### **UNLIMITED**

7.




NOTE: At the sign \_\_\_\_\_, only half-rolls permitted.



# UNLIMITED

7.

37

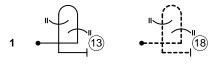


3

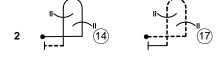
2

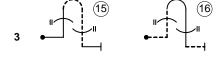
NOTE: At the sign  $\underline{\hspace{1cm}}$  , only half-rolls permitted.

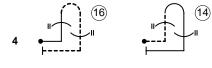
8.



1





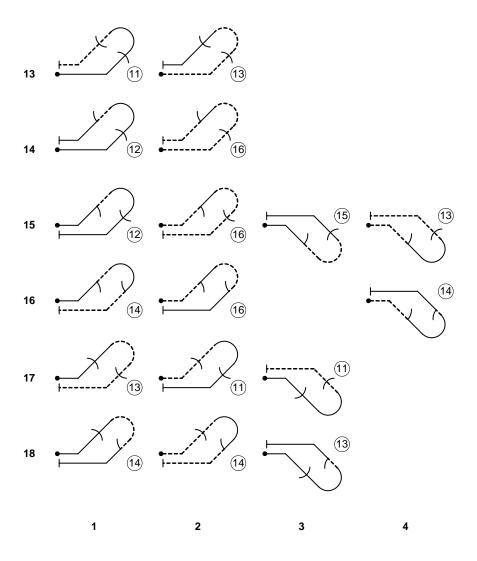


2



# APPENDIX 4 – Allowable Figures for Glider Unknowns

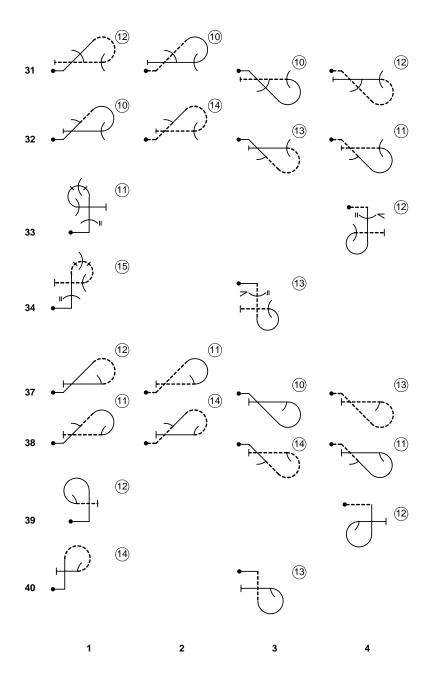
# UNLIMITED





# UNLIMITED

8.



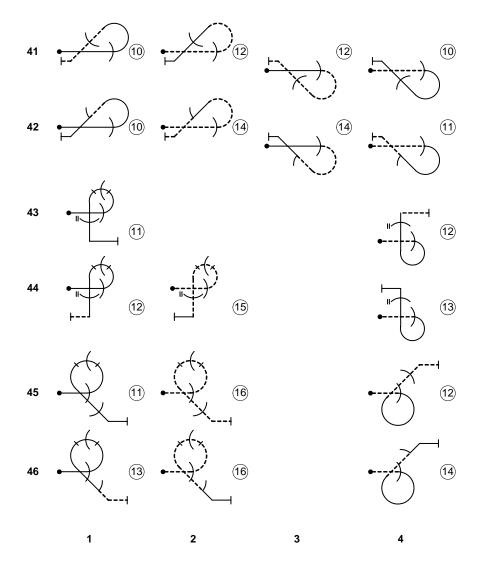
Snap rolls are not permitted on the horizontal exit lines of figures in columns  ${\bf 1}$  and  ${\bf 2}$  on this page.



# **APPENDIX 4 – Allowable Figures for Glider Unknowns**

# **UNLIMITED**

8.



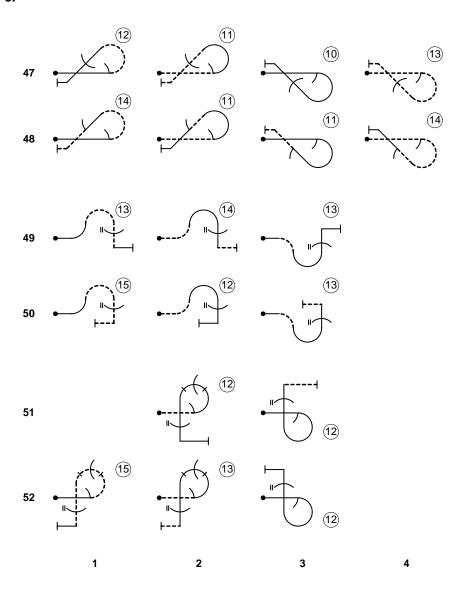
Snap rolls are not permitted on the horizontal entry lines of figures in columns 1 and 2 on this page, nor on the vertical down lines of 8.43 or 8.44 after a hesitation roll in the loop.



# APPENDIX 4 – Allowable Figures for Glider Unknowns

# UNLIMITED

8.



Snap rolls are not permitted on the horizontal entry lines of figures in columns 1 and 2 on this page, nor on the vertical down lines of 8.51 or 8.52 after a hesitation roll in the loop.



# APPENDIX 4 – Allowable Figures for Glider Unknowns

9.1		1/4	1/2	3/4	1	11⁄4	1½	13⁄4	2
1	4	9							
2	*		9						
3	•		6		12		15		18
4	*		6		12				
5	+	3	6						
		1	2	3	4	5	6	7	8

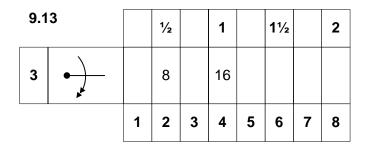
9.2					1		11/2		2
3	2				14				
		1	2	3	4	5	6	7	8



# APPENDIX 4 – Allowable Figures for Glider Unknowns

9.4			1/2	3/4	1	11⁄4	1½	1¾	2
2	4		11						
3	4		8		17				
4	4.		8						
		1	2	3	4	5	6	7	8

9.8	,	1/4	1/2	3/4	1	11⁄4	1½	13⁄4	2
3	8		11						
		1	2	3	4	5	6	7	8





# APPENDIX 4 – Allowable Figures for Glider Unknowns

9.9			1/2	3/4	1	11⁄4	11/2	13/4	2
2			15						
3	•		12						
4	$\stackrel{\bullet}{\swarrow}$		12		16				
5			12	14	16				
10	•		12	14	16				
		1	2	3	4	5	6	7	8



# APPENDIX 4 – Allowable Figures for Glider Unknowns

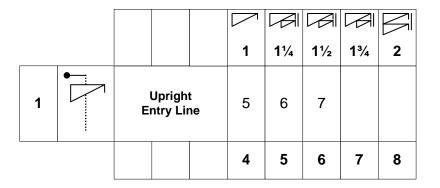
9.1	0		1/2	3/4	1	11⁄4	11/2	13/4	2
2	*		18						
3	•		15						
4	*		15		19				
5			15	17	19				
10			15	17	19				
		1	2	3	4	5	6	7	8



# **APPENDIX 4 – Allowable Figures for Glider Unknowns**



# **FAMILY 9.11 (POSITIVE SPINS)**



# **FAMILY 9.12 (NEGATIVE SPINS)**

			1	11/4	11/2	13/4	2
1	•	nverteentry Lir	7	8	9		
			4	5	6	7	8



**APPENDIX 5** 

#### **ACHIEVEMENT AWARDS PROGRAM**

# 1. PURPOSE

The IAC Aerobatic Achievement Awards program was formulated to promote and advance sport aerobatics. The IAC sanctions many regional aerobatic contests every year, but at the same time realizes that all pilots who fly aerobatics may not wish to enter competition, yet deserve recognition of their own abilities.

The IAC Aerobatic Achievement Awards program furnishes the mechanism which allows competition and non-competition pilots to reach the desired level of proficiency, under strictly controlled conditions, and with an eye always on safety. Aerobatic competitions benefit as more people are encouraged to enter; aerobatic education is more widely disseminated; and, finally, aerobatics as a sport will grow as more people learn of the enjoyment, fun, and comradeship that is aerobatics.

The IAC Aerobatic Achievement Awards program sets definite goals toward which a pilot can work while increasing proficiency in aerobatics. These awards are not easy to achieve and a high level of skill is required. They are, however, within the reach of every pilot. When the award is earned, it is something about which to be proud.

# 2. GENERAL RULES

The flight or flights made to obtain this award shall satisfy the definitions of the following rules:

- (a) The awards are international in scope, as is the IAC. All pilots from all countries may achieve the awards as long as they meet the qualifications and requirements of this program.
- (b) An applicant for an IAC Aerobatic Achievement Award must be a member in good standing of the International Aerobatic Club, Inc.
- (c) All "IAC Official Contest Rules" will prevail with the following exceptions:
  - (1) There will be no maximum altitude except that the figures must be easily seen from the ground with the naked eye.
  - (2) Technical inspections will not be required.

# 3. CATEGORY CLASSIFICATIONS

- A. **Power** There are five (5) categories of achievement awards that can be earned in SMOOTH (non-contest environment) and an additional five (5) in STARS (contest environment). A gradual step up in proficiency and skill is required to successfully complete the figures in progressive categories. The categories are: Primary, Sportsman, Intermediate, Advanced and Unlimited.
- B. **Glider** There are four (4) categories of achievement awards that can be earned in SMOOTH (non-contest environment) and an additional three (3) in STARS (contest environment). A gradual step up in proficiency and skill is required to successfully complete the figures in progressive categories. The SMOOTH categories for glider are:



APPENDIX 5 **A5.1** REV. 16.0 1/05



#### APPENDIX 5 – Achievement Awards Program

Basic, Sportsman, Intermediate, and Unlimited. The STARS categories for glider are: Sportsman, Intermediate, and Unlimited.

# 4. SMOOTH AWARDS

Awards given in a non-contest environment are referred to as "SMOOTH" awards. Each category (power and glider) has a designated set of figures which must be completed for a SMOOTH award.

- (a) Each figure in the Category Figure Lists, Section 7 (Power) or Section 8 (Glider), must be entered on a single application form clearly marked for that category and award.
- (b) These figures can be completed in either one flight or on multiple flights on different days, in different aircraft.
- (c) One Judge or Chief Judge from the current "IAC Approved Judges List" must observe from the ground and grade EACH figure with date performed, legible signature, and Judge's IAC number.
- (d) Each figure must earn a grade of five (5.0) or higher using Chapter 8 criteria.
- (e) There is no overall score or presentation grade as this is not a sequence, nor is a marked zone required. Contest practice days are appropriate occasions to earn SMOOTH awards.
- (f) Breaking minimum altitude limits for any part of a figure will result in a zero (0) grade for that figure. The minimum limits for power are: Primary and Sportsman = 1500' AGL; Intermediate = 1200' AGL; Advanced = 800' AGL; and Unlimited = 328' AGL. The minimum altitude limits for glider are: Basic and Sportsman = 1500' AGL; Intermediate = 1200' AGL; and Unlimited = 600' AGL.
- (g) In case the applicant is flying for awards in more than one category, each duplicate figure must be reflown and graded for each separate application.
- (h) Aerobatic maneuvers may only be performed in compliance with FAA regulations. Waivered airspace may be required.
- (i) Applicant must be the sole occupant of the aircraft during SMOOTH award flights, except that a "safety pilot" for insurance purposes may be carried during Primary and Sportsman flights. The applicant must be the sole operator of the controls during aerobatic figures.

# 5. STARS AWARDS

Awards given in a contest environment are referred to as "STARS" awards. STARS awards must be earned in competition at an IAC sanctioned contest.

- (a) A minimum raw grade of five (5.0) or higher must be awarded on each figure and on Presentation for all flights completed in a contest with four or more Judges, except ONE grade on EACH figure and on Presentation may be less than 5.0. In a three judge contest, ALL grades must be 5.0 or higher. The Unlimited Power 4-Minute is not to be included as a flight.
- (b) Each applicant desiring a STARS award will complete an application and submit it, along with an official copy of all raw grades for all contest flights, to the Chief Judge of the category for validation and signature. Send approved application to the Achievement Awards Chairperson noted on the application.





#### APPENDIX 5 – Achievement Awards Program

- (c) Contest flights may not be used to qualify for the Smooth award.
- (d) Intermediate, Advanced (Power only) and Unlimited must fly at least two flights to qualify for a Stars Award. A contest that is able to fly only one flight for these categories cannot qualify a competitor for a Stars award. All applicants must fly and qualify in all flights available at a contest in their category.

# 6. CERTIFICATES AND PATCHES

- (a) A certificate suitable for framing will be issued for each award certified by the Achievement Awards Chairperson.
- (b) Distinctive patches will be available for purchase by applicant.
- (c) Power A unique ALL-FIVE patch will be awarded free upon earning all five SMOOTH awards, and a unique ALL-TEN patch will be awarded free to applicants earning all five SMOOTH and all five STARS awards. The names of the ALL-TEN recipients for the previous 12 months will be announced each year at the U.S. National Aerobatic Championships by the President of IAC.
  - **Glider** A unique ALL-SEVEN patch will be awarded free to applicants upon earning all four SMOOTH awards and all three STARS awards. The names of the ALL-SEVEN recipients for the previous 12 months will be announced each year at the U.S. National Glider Championships by the President of IAC.



- (d) A permanent list of all applicants and recipients of both SMOOTH and STARS awards will be maintained by the Achievement Awards Chairperson.
- (e) Applications for Achievement Awards can be obtained from the Achievement Awards Chairperson, from the Registrar at a sanctioned contest, or downloaded from the IAC web site, <a href="https://www.iac.org">www.iac.org</a>.



# **APPENDIX 5 – Achievement Awards Program**

# 7. CATEGORY FIGURE LISTS - POWER

# **PRIMARY**

FIGURE DESCRIPTION	FAI Catalogue #		
(1) Spin (one turn)	1.6.3. + 9.11.1.4.		
(2) Loop	7.5.1.		
(3) Slow Roll	1.1.1. + 9.1.3.4.		
(4) 270-deg. Turn	2.1.3.		

#### **SPORTSMAN**

FIGURE DESCRIPTION	FAI Catalogue #
(1) Spin (one turn)	1.6.3. + 9.11.1.4.
(2) Loop	7.5.1.
(3) Hammerhead	5.1.1.
(4) ½ loop up + ½ roll (Immelmann)	7.2.1. + 9.1.3.2.
(5) Humpty Bump	8.1.1.
(6) Reverse Half Cuban 8	8.32.1. + 9.1.2.2.
(7) One-half Cuban 8	8.42.1. + 9.1.4.2.
(8) Slow Roll	111 + 9134

# INTERMEDIATE

FIGU	IRE	DESCR	IPTI	ON

- (1) Spin (1 1/4 turn)
- (2) Hammerhead with 1/4 rolls up and down
- (3) Half Cuban 8
- (4) Slow Roll on 45° up line
- (5) Snap Roll on 45° down line
- (6)  $\frac{1}{2}$  loop up +  $\frac{1}{2}$  roll (Immelmann)
- (7) 4 Point Hesitation Roll
- (8) Reverse Shark's Tooth
- (9) Square Loop

#### FAI Catalogue #

7.7.1.

i i i Gatalogue "
1.6.3. + 9.11.1.5.
5.1.1. + 9.1.1.1. + 9.1.5.1.
8.42.1. + 9.1.4.2.
1.2.1. + 9.1.2.4.
1.2.3. + 9.9.4.4.
7.2.1. + 9.1.3.2.
1.1.1. + 9.4.3.4.
1.14.1. + 9.1.2.2.

# **APPENDIX 5 – Achievement Awards Program**

# **ADVANCED**

FIGURE DESCRIPTION	FAI Catalogue #
(1) Inverted spin (one turn)	1.7.4. + 9.12.1.4.
(2) Loop with Snap Roll	7.5.1. + 9.9.3.4.
(3) Half Cuban 8, 2 of 4 down	8.42.1. + 9.4.4.2.
(4) 3/4 Snap Roll on vertical line down	1.7.4. + 9.9.5.3.
(5) Outside Loop	7.5.3.
(6) Snap Roll on 45° up line	1.2.1. + 9.9.2.4.
(7) 90-deg. rolling circle, 1 to outside	2.3.3.
(8) Opposite Half-Rolls	1.1.1. + 9.1.3.2. + 9.1.3.2.
(9) Cuban 8 (inside-outside)	7.23.1.
(10) 360° rolling circle, 4 to inside	2.10.1.
(11) Humpty-Bump, ½ roll up	8.3.1. + 9.1.1.2.
(12) 8-point Roll	111 + 9834

# UNLIMITED

FIGURE DES	CRIPTION
------------	----------

-		1711 Gatalogue "
	(1) Inverted spin, inverted exit	1.6.4. + 9.12.1.4.
	(2) 4 of 8 point roll from inverted	1.1.4. + 9.8.3.2.
	(3) ¾ Roll on vertical up line	1.6.1. + 9.1.1.3.
	(4) 8-sided Loop	7.10.4.
	(5) Outside Loop	7.5.2.
	(6) Snap Roll on vertical up line	1.6.1. + 9.9.1.4.
	(7) Outside Snap Roll on 45° up line	1.2.1. + 9.10.7.4.
	(8) Hammerhead with inverted entry, ½ Roll up	5.1.4. + 9.1.1.2.
	(9) Tailslide, wheels down	6.1.1.
(2	LO) Cuban 8, double outside	7.25.2. + 9.1.4.2.
(:	L1) 360° rolling circle, 4 Rolls, inside/outside	2.15.1.
(:	L2) Full Roll, ½ Loop, 3 of 2-point Roll	9.1.3.4. + 7.2.1. + 9.2.3.6

FAI Catalogue #



#### APPENDIX 5 - Achievement Awards Program



#### **CATEGORY FIGURE LISTS - GLIDER**

#### **PRIMARY**

#### FIGURE DESCRIPTION

FAI Catalogue # 1.6.3. + 9.11.1.4. (1) Spin (one turn) 7.5.1. (2) Loop 0.0. (3) Wingover

#### SPORTSMAN

#### FIGURE DESCRIPTION

1.6.3. + 9.11.1.4. (1) Spin (one turn) (2) Loop 7.5.1. (3) Slow Roll 1.1.1. + 9.1.3.4. (4) Half Cuban-8 8.42.1. + 9.1.4.2. (5) Split-S 7.3.3. + 9.1.3.2.

FAI Catalogue #

FAI Catalogue #

#### **INTERMEDIATE**

#### FIGURE DESCRIPTION

(1) Spin (1 1/4 turn) 1.6.3. + 9.11.1.5. (2) Quarter-Clover 0.1. (3) 2 Point Hesitation Roll 1.1.1. + 9.2.3.4. (4) Hammerhead 5.1.1. (5) Immelmann 7.2.1. + 9.1.3.4.

#### UNLIMITED

#### FIGURE DESCRIPTION

FAI Catalogue # (1) Inverted spin, inverted exit 1.6.4. + 9.12.1.4. (2) Reverse Half Cuban 8.32.1. + 9.1.2.2. (3) Hammerhead, ½ roll up, push out 5.1.3. + 9.1.1.1. (4) Inside Snap Roll on 45-down line 1.2.3. + 9.9.4.4. (5) 90-degree turn, one roll to outside 2.3.3. (6) Tailslide, Canopy Up 6.1.1. (7) Outside Loop, Down 7.5.3. 8.42.1. + 9.10.4.2. (8) Half-Cuban, outside ½ snap roll



#### **APPENDIX 6**

#### **CHAMPIONSHIP EVENTS**

IAC Championship Events and Team Selection policies are established by the IAC Board of Directors. These policies are stated in the *IAC Policy and Procedures Manual*, Section 500. The policies establish supplemental rules and regulations for: IAC Regional Championships (Section 502); U.S. National Aerobatic Championships (Section 503); Selection of the U.S. Aerobatic Teams (Section 504); and Contest Juries (Section 505). To read the complete text of these policies and procedures, you may contact IAC Headquarters at 920-426-6881 to request a copy of the *IAC Policy and Procedure Manual* or view it on the IAC website at:

http://members.iac.org/leadership/manual.html

APPENDIX 6 A6.1 REV. 16.0 1/05



INTENTIONALLY LEFT BLANK






**APPENDIX 7** 

#### **EXAMPLE FORMS**

#### FORM A

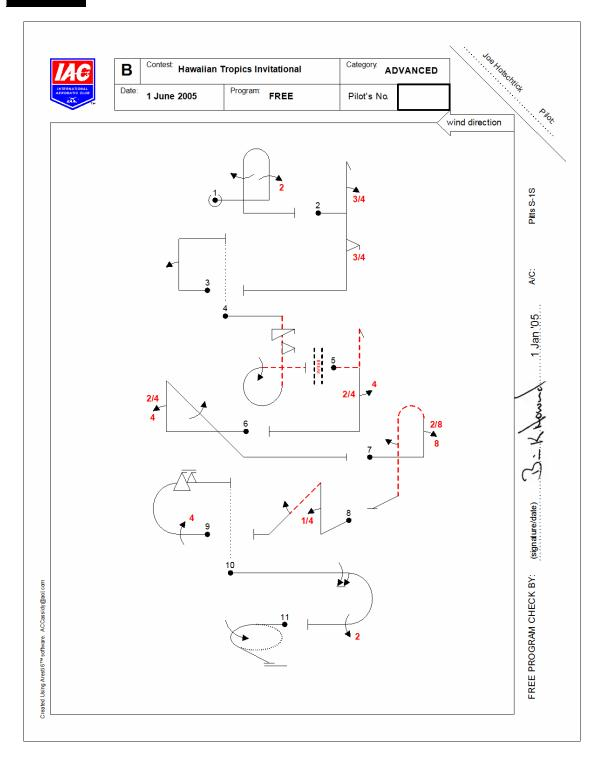


NOTE: Form A's are also available in 8, 16, and 18-figure versions.



#### **APPENDIX 7 – Example Forms**

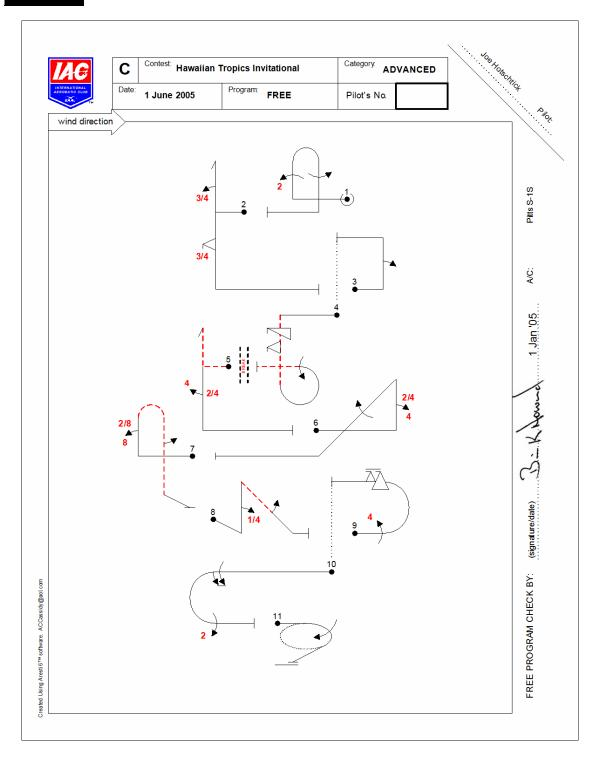
#### **FORM B**





#### **APPENDIX 7 – Example Forms**

### FORM C





#### **APPENDIX 7 – Example Forms**

## **CHIEF JUDGE'S PENALTY WORKSHEET**

MTERNATIONAL AEROBATIC CLUB	PILOT NAME/NUMBER	PILOT NAME/NUMBER												NOW PA	ER
			CATEGORY: FLIGHT:	∴ □ □ □ ×		О Ш	_ >		<	)   D					
BOUNDARY	BOUNDARY INFRINGEMENTS	TS			-	-			-				=		
FIGURE NUMBER	다. - 1 - 2	ო	5	ø	7 8	თ	10	=	12	13	4	15	91	17	9
EAST	IS				+	_									Τ
SOUTH	H Is														
PENALTIES	-		_				-								
САТЕВОВҮ	Missing Roll Call / (\$50 not paid) Starting Penalty	Low Altitu 1-200' – L 1-164' – L	Low Altitude Infringemen 1-200' – Low (Sportsmar 1-164' – Low (Unlimited)	Low Altitude Infringements (each fig): 1-200" – Low (Sportsman-Intermediate) 1-164" – Low (Unlimited)	<u> </u>	ltitude Infr han 200' I han 164' I	Low Atitude Infringements (any fig): More than 200' Low (Sportsman-Intermediate) More than 164' Low (Unlimited)	(any fig): sman-Inten ited)	mediate)	High Infring	High Altitude Infringements	Boundary Infringemen (ea. fig.)	Boundary Infringements (ea. fig.)	Program Interruption or Improper Wing Wag	am ption oper Nag
Primary	10		"O" Entire Program	ogram		Ç	O" Entire Program	ogram			5	Š	None	5	
Sportsman	25		"O" Entire Program	ogram		Ç	"O" Entire Program	ogram			5	4)	5	5	
Intermediate	50		9001			ې ې	"O" Entire Program	ogram			10	7 6	10	15	
Unlimited	100		150			Ç	"O" Entire Program	ogram			30	1 R	30	6	
ALTITUDE LIMITS	IMITS					PEN	PENALTY POINTS SUMMARY	OINTS	NWINS	1RY					
CATEGORY		Upper Limits	Lower Limits	Limits		Points Each	ach Er	Error			Z	Number of Times		Total Penalty Pts.	/ Pts.
Primary/Sportsman		AGL	1,500 AGL	AGL			BC	Boundary Infringement	fringemer	ıt					
Intermediate	3,500 AGL	AGL	1,200 AGL	AGL			<u>=</u> 4	Interruptions or Improper "wing wag'	or Impro	per "wing	"sag				
Unlimited	3,280 AGL	AGL	328 AGL	/GL			Σ	Missing Roll Call / Starting Penalty	Call / Sta	rting Per	alty				
CHIEF JUDGE						TOT	TOTAL PENALTY POINTS FOR THE FLIGHT		STNIC	EOR T		HT.			



#### **APPENDIX 7 – Example Forms**

### 4-MINUTE FORM A



4-MINUTE FREE PROGRAM		Flight No.
		Form A
Judge's Name	Judge's	Number

TEC	HNICAL MERIT	K	Grade
1	Complete Use of the Flight Envelope	40	
2	Exploitation of Aerodynamic and Gyroscopic Forces	40	
3	Execution of Individual Maneuver Elements	40	
4	Wide Variety of Figures Flown on Different Axes and Flight paths	40	

ART	ISTIC IMPRESSION	K	Grade
5	The Pleasing and Continuous Flow of Figures	40	
6	Contrasting Periods of Dynamic and Graceful Maneuvers	40	
7	Presenting Individual Figures in Their Best Orientation	40	
8	Placing Individual Figures in Their Optimum Position	40	

POSI	TIONING	К	Grade
9	Symmetry	40	
10	The Performance Zone	40	

#### CHIEF JUDGE PENALTY WORKSHEET

TIMING	Minimum Time = 3:30 Maximum Time = 4:00
Start Time	
End Time	
Duration	Min:Sec
·	Chief Judge's Name
1	Chief Judge's Number

PENALTIES			Penalty Points
Seconds Error		x 10 =	
Too High		x 50 =	
Too Low		x 250 =	
Improper Wing Dip		x 150 =	
Deadline Violation		x 300 =	
TOTAL PENALTY POINTS			
Disqualified (Low/Dangerous)			

Tab 3 – Form 11



INTENTIONALLY LEFT BLANK



# INDEX



ı", Average Grade	
Computing	. 7.3.6
Computing with Zeros	7.37
chievement Awards App	
dding a Figure	
erobatic Box	
rspace Waivers	
cohol	
lowable Figures	
Free Program	6.5
Unknown Programs: Glider App	
Unknown Programs: Power	
titude	orial C
Limitations	: 4 11 1
Penalties: Glider	
Power	
ngle of Attack	7.15.1
Definition G	loccan
Equals Zero	
resti	
esiistant Judge	
titude	14, 2.7
45 Degree	013
Snap Roll, Correct	
Start & Finish	
Vertical	
wards	3.9
eginning of a Figure	7.2
enefit of Doubtenefit of Doubt	. 7.3.1
onus Points	2, 6.2.3
oundary	
Buffer	4.11.1
Infringement	
Judge	
Judge, Qualifications	
Briefing for Judges	
Penalties: Glider	
Penalties: Power	
ox, Aerobatic	
reak, Optional	
ican, optional	• + - • +(1)



Briefing	
Boundary Judges	1.16, 4.7
Contents	4.6.1
Deadline Judges	
Judges	
Penalties for Missing	
Pilots	
Recall	
Bulletin, IAC Special	6.11
<b>—</b>	
C	
Openalistics of Contact	2.40
Cancellation of Contest	3.12
Categories Primary	Clossany 532 57
Sportsman	
Intermediate	
Advanced	
Unlimited	
Chief Judge	<b>3</b>
Chief Judge's Penalty Form & Final Computation Worksheet 1.1	
Clouds	
Combination Eights	
Competition Programs	,
Power	5.1, Table 5.1.1
Glider	
Competitor	,
Number Per Category	3.9.1
Qualifications	2.1
Conference	
Contest Jury	
Judges	7.3.2
Contest	
Director	
Insurance	
Jury	
Planning Guide	` '
Records	
Currency Exam, Judges	2.6.3
Currency Requirements	262
Chief Judge	
National Judge	
National Judge	2.0.3
<u> </u>	
Deadline	
Infringement	4.13
Judge	
Location	
Violation, penalties	
•	



Directio	ion of Flight	), 5.3.1, 5.4.1, 5.5.3
Directio	ion of Wind	4.6.1(e), 4.10
Disqual	alification of Competitors	4.2
Docume	nentation	
	Figure	6.6
	Required Aircraft	
	Required Contest	
	Sequence	
Druge	Sequence	
Diugs .		4.2.2(11)
Ε		
Entranc Entry	nce Requirements	2.3
•	Fees	3.13
	Forms	
	Late Arrival	, ,
	Refusal	
	Withdrawal	
Ethics	······	
Luncs .		4.2.2(u)
F		
FAI Spo	orting License	1.10(e), 2.1
Families	es of Figures	
	Family 0.0, Wingover	8.5
	Family 0.1 – 0.2, Quarter-Clovers	8.5
	Family 1, Lines & Angles	8.5
	Family 2	
	Turns	8.5: Family 2.1-2.2
	Rolling Turns	
	Family 3, Combination of Lines	
	Family 5, Hammerheads	
	Family 6, Tailslides	
	Family 7, Loops	
	Family 8, Combination of Lines, Loops and Rolls	
	Family 9, Rolls	055 " 0000
	Hesitation	
	Slow	
	Snap, Negative	
	Snap, Positive	
	Spins 8	.5: Family 9.11-9.12
Family In Figure	Members on Judging Line	2.6
rigure		1101(a)
	Adding	
	Allowable 6.5, App	
	Beginning	
	Ending	
	First	
	Symbology	
Final St	Standings	3.16.3



Fire Extinguisher	4.9.5
Flight Programs	
Order of, Glider	
Order of. Power	5.1
	6.13
	6.13, 6.13.2, 6.14.1, Appendix 7
	6.13, 6.13.3, 6.14.1, Appendix 7
Four-Minute Program, Unlimited Power	
	5.6.8
	5.6.8
	5.6.8
	5.6.1
Grading	5.6.8
K-Factor	5.6.7
	5.6.9, 5.6.11
Free Program	0.0.0, 0.0.12
	6.5
	5.1.1, 5.6
	6.14
	6.12.5, 6.12.6
	6.12.5
	6.8
Start & Finish Attitudes	6.4
Versatility, Glider	6.3.1
Versatility, Power	6.3.2
•	
^	
G	
Goldfish	Glossary, Chapter 8: Family 7.19-7.22
Grade	
Average	
	7.3
	Chapter 7, Chapter 8
drading	onaptor o
<del></del>	
H	
Half Cubans	Glossary, Chapter 8: Family 8.29-8.48
	Glossary, Chapter 8: Family 5
	Glossary, 7.2.1, 8.3
	4.14
	Glossary, Chapter 8: Family 9.2-9.8
	Glossary, Chapter 8: Family 7.23-7.30
	8.1.1
In Gliders	8.14



Horizont	
	Absence of, Penalty 7.2.3
	Definition
Hot Box	·
HOC BOX	Panels
	Signals
Humpty	Bumps Glossary, Chapter 8: Family 8.1-8.28
	Glossary
Illegal	
	Construction
	Figure 6.12.7
Incanaci	itation
	ete Contest
	Positive) Snap Rolls
Insurand	
	Aircraft 2.3
	Contest
Interrup	tion
·	Definition
	During Reflight
	Penalties, Power
	Penalties, Glider
	Signaling 4.12
_	
Judge	
	Approved List
	Assistant
	Boundary
	Certification List
	Chief
	Currency
	Deadline
	Duties
	Substitute
ludgo's	
Judge's	
	Number of Judges
	Personnel Allowed On 4.23
K	
Λ.	
_	
K-Factor	r
	Maximum
Known (	Compulsory Flight
I WILL	50111pai651, 111611t 5.3, Appellaix 1

# INTERNATIONAL AEROBATIC CLUB

### **IAC OFFICIAL CONTEST RULES**

## Index

# L

Late Arrivals  Late entry  Lines	
30 Degree, Glider 45 Degree Definition Lines & Angles Linked Rolls	
Loops  3/4, 7/8  Diamond  Full  Multiple Combinations  Part Loops  Octagonal  Square  Low Call  Low-Low Call	Chapter 8: Family 7.7-7.10 . 8.4.2, Chapter 8: Family 7.5-7.6 Chapter 8: Family 8.49-8.56 8.4.2 Chapter 8: Family 7.7-7.10 Chapter 8: Family 7.7-7.10 4.15.2
Majority Rule Maneuver Mechanical Defects Medical Director Medical Requirements Meteorological Conditions Motorgliders Multiple Looping Combinations Rolls	Glossary 4.20
N	
National Judge Currency	2.6.2
0	
Official Results Scores Wind Direction Opposite Rolls Results 6.12.9(c), 6.	3.16 4.10



Order of Flight	
P	
Panels	4.16
Parachute	2.3(o), 4.2.2(e)
Penalty Form	1.14.1, Appendix 7
Penalties	
Altitude	
Boundary	4.15, Table 4.15.1
Briefing	
Deadline	
Interruption	
Signaling	5.6.10
Time (Four-Minute Unlimited Power)	5.6.9
Pilot	
Briefing	. , ,
Certificate	
Order of Flight	
Qualifications	
Planning Guide, Contest	1.3(u)
Presentation	
Primary Category	
Judging Criteria	
Presentation Coefficients	
Postponement of Contest	
Practice Flying	
Primary Category	
Prize Money	3.11
Programs	
Competition	
Four-Minute Power	5.6
Protest	
Period	
Fees	
Resolving	
Reports	
Unknowns	
Public Address System	4.1



#### Index

# Q

Qualification Flights	
Qualifications	
	5.3
	2.1
	2.5
	2.6.1
	2.7
Quarter-Clover	
R	dioosary, o.e.s, onapter o. ranning o.e o.e
Radios	4.2.2(c
Recall Signals	
Reckless Flying	
Recorder	
Refusal of Entry	3.6
Regaining Altitude, Gliders	4.12.6, 4.24
Regional Judge, New applicants	
Registrar	
Repetition	6.8, 6.14.1(c
Resumption of Program	
Reverse Half Cuban	Glossary, Chapter 8: Family 8.29-8.48
Rolling Turns	Chapter 8: Family 2.3-2.20
	Chapter 8: Family 9.2-9.8
	6.12.9, 6.14.1(d)(4
	Glossary, Chapter 8: Family 7.23-7.30 & Family 9
	6.12.9, 6.14.1(d)(6), Chapter 8: Family 9
	Chapter 8: Family 9.1
	Chapter 8: Family 9.10
	Chapter 8: Family 9.9
	6.12.9(b), 6.14.1(d)(5
Rules, Supplementary	
S	
Safety	12 15 16
Safety Check Maneuver	
Safety Director	
Safety Pilots	
Sanction, IAC Contest	
	· ·



Schedule, Flight Programs	
Scores	7.5.4
Computing	
Final	
Official	
Posting	
Raw	
Scoresheet (Form A)	
Scoring Director	1.11
Scuba Diving	4.2.2(k)
Seat Belts	2.3(k), 2.3(1)
Signaling	
End of Program	4.18.2
Hot Box	4.16
Interruption	4.12
Four-Minute Power	
Recall	
Resumption of Program	
Start of Program	
Slow Rolls	
Smoke System, use of	
Snap Rolls	4.2.2(u), 3.0.4
Correct Attitude	6.10
Negative	
Positive	
	Chapter 6. Family 9.9
Spins	Objection Or Femilia O 40
Negative	
Positive	
Sponsor	
Square Loops	
Starter	
Starting Line	
Super Slow Roll	
Supplementary Rules	
T	
Table of Organization	
Tailslides	
TBLP	
Teardrops	
Technical Committee	
Technical Inspection	
Technical Monitor	
Torquing	
Towing Procedures	
Townstance	
Towplanes	3.5.4



Trophy Turns .	Contest	3.10 5.6
	wn Compulsory Programs Advanced Description Intermediate, Power & Glider Legal Figures, Glider Legal Figures, Power Unlimited, Power & Glider ed Rolls 6.12.9(b), 6.14.1	
V		
Vertical Vertical	lity         Gliders         Power         I Attitude         I 8's       Glossary         I S's       Glossary         peer Coordinator       Glossary	
W		
Weathe Wind Wingove	Airspace Of Medical Of Rules up Flights er Deteriorating Conditions Improving Conditions  Correction Maximum Official er ocks awal of Entry	



#### Index

# XYZ

X Axis	4.11, 8.3.2
Y Axis	4.11, 6.13.4, 8.3.2
Zero-lift Axis	
Zeros	7.3



INTENTIONALLY LEFT BLANK